

Strategic Policy, Planning and Performance

Subject: Survey Report on Islanders' views on future priorities (Government Plan 2021-24 survey)

Date: 30 September 2020

Summary:

This report provides the results of a public online survey in relation to Islanders' views on Government priorities for the next 12 months and Islanders' views on the impact of the Covid-19 pandemic on their lives. The findings have been presented to Council of Ministers on 4 September and have helped to inform and shape the Government Plan 2021-24. ¹ Over 2,000 Islanders took part in the survey and provided their views.

Headline results of the Government Plan 2021-24 Public Consultation

Relative importance of priorities – "Improving Islanders' wellbeing and mental and physical health" (68%) and "Creating a sustainable, vibrant economy and skilled workforce for the future" (60%) received the highest ratings on being more important now than before the pandemic.

Health and wellbeing - Participants were mostly concerned with having access to good mental health and support services (69%), and access to hospital services (65%). 72% said that investing in a new hospital should be the Government's priority. 66% of participants were more concerned now than before the pandemic about keeping fit and active.

Supporting Children and Young People – Increasing concerns were raised about the investment in schools, sports facilities and youth centres (55%), educational outcomes in secondary schools (52%) and the protection of and support for vulnerable children and children in care (53%).

Economy and Brexit - Participants were most worried about reduced job security (70%), being financially independent in old age (71%), being supported if they became unemployed (63%), and the impact of the new UK-EU relationship after Brexit. Supporting the economy through fiscal stimulus projects was seen as more important by 59%, although more explanation on the details of the projects and what this would mean for Islanders was requested in the comments section.

Carbon neutrality - Making Jersey carbon neutral was seen by almost 81% of participants as either more important or as important as before the pandemic. An increasing or unchanged support for exploring environmental charges to improve carbon neutrality was expressed by 80% of participants.

Housing and Immigration - A large number of comments (over 3,000) were received as part of the consultation, key topics were the importance of affordable housing and the development of a new immigration/population strategy, the importance of building a new hospital and improving health services; to find a solution for Fort Regent; the importance of good education, youth and sports facilities and the continued support for carbon neutrality.

¹ Additional information on a wide range of social issues and in relation to the Coronavirus pandemic has been collected by the Jersey Opinion and Lifestyle Survey 2020. The survey has been conducted by Statistics Jersey and the report can be found on gov.je.



Introduction:

This report provides the results of a public online consultation in relation to Islanders' views on Government priorities for the next 12 months and Islanders' views on the impact of the Covid-19 pandemic on their lives. The findings have been presented to Council of Ministers on 4 September and have helped to inform and shape the Government Plan 2021-24. ²

The Government Plan 2021-24 public consultation questionnaire was open between 21 August and 1 September 2020 on gov.je. It consisted of seven questions with detailed statements to rate. For each question, a free text comment field was available. No weighting to the results has been applied; results are shown as % of total participants for each question.

The charts below show aggregated results for ease of interpretation. The answer options 'significantly more important' and 'more important' have been grouped together and are displayed as 'more important'. The answer options 'significantly less important' and 'less important' have been grouped together and are displayed as 'less important'.

Appendix B provides the detailed tables with results for each answer option.

Who took part in the consultation?

Over 2,000 participants took part. 59% of participants were female and 37% male. 4% of participants preferred not to say or did not provide an answer. The majority were aged between 35 and 54 (48%). 46% of participants said they were born in Jersey, 40% in the UK, or other Channel Islands, the Isle of Man or the Republic of Ireland.

Further details can be found in Annex A.

_

² Additional information on a wide range of social issues and in relation to the Coronavirus pandemic has been collected by the Jersey Opinion and Lifestyle Survey 2020. The survey has been conducted by Statistics Jersey and the report can be found on gov.je.



Figure 1: Reflecting on the last year, and your experiences during the emergency phase of the COVID-19 pandemic, how has your view of the Government's priorities changed?

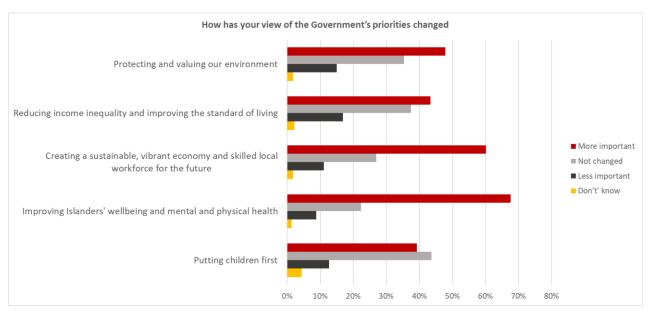


Figure 2: Reflecting on your experiences during the emergency phase of COVID-19, how concerned are you about *supporting children and young people* in the following ways, compared to before the pandemic?

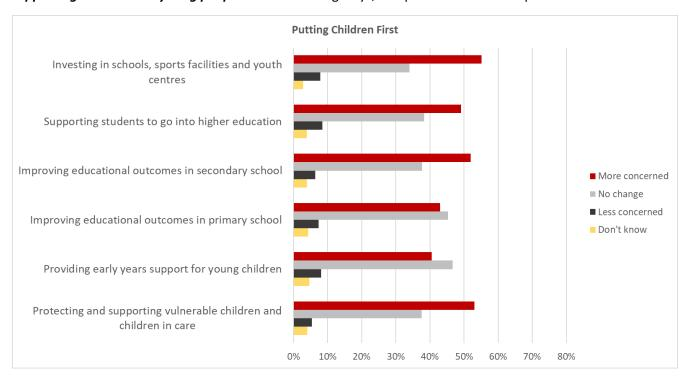




Figure 3: Reflecting on your experiences of the emergency phase of COVID-19, how concerned are you about the following *areas of your health - and how we care for it* - compared to before the pandemic?

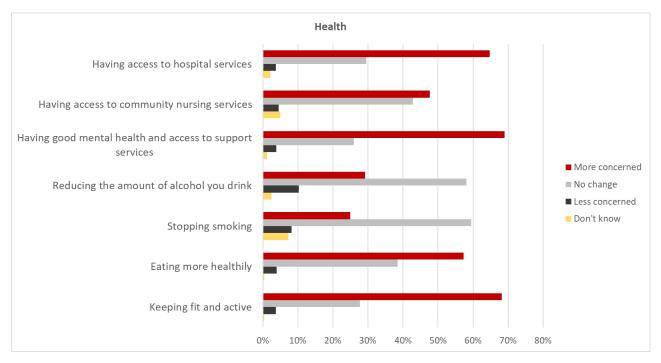


Figure 4: Reflecting on your experiences of the emergency phase of COVID-19, how worried are you about the following *impacts on the Island's economy*, compared to before the pandemic?

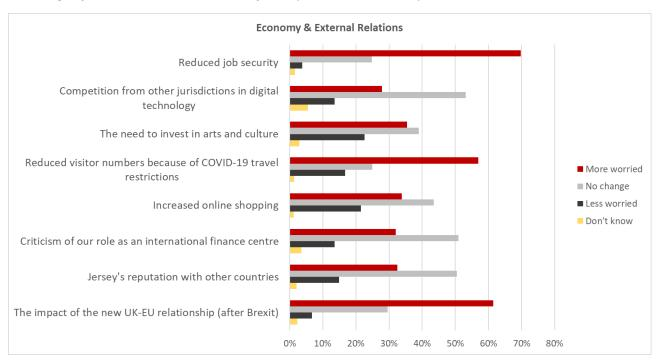




Figure 5: Reflecting on your experiences of the emergency phase of COVID-19, how concerned are you about *the following aspects of your life*, compared to before the pandemic?

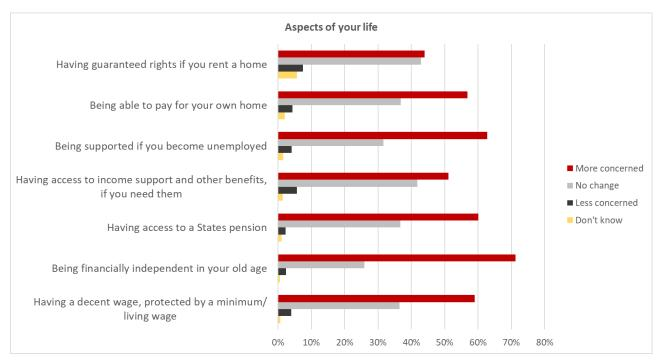


Figure 6: Reflecting on your experiences of the emergency phase of COVID-19, how concerned are you **that we are doing the following**, compared to before the pandemic?

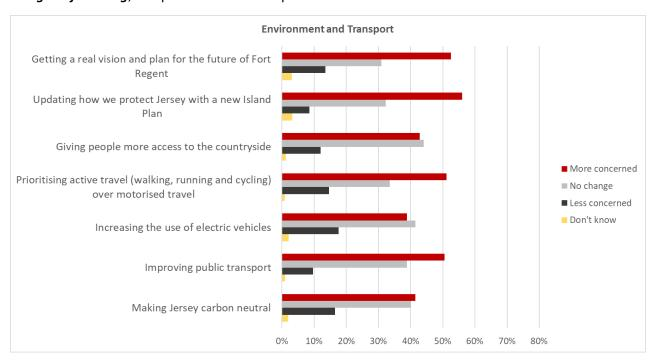
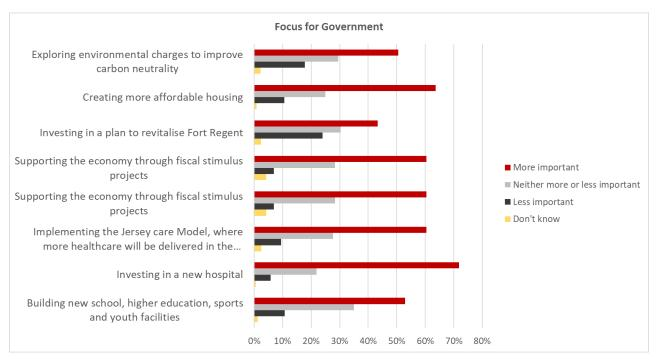




Figure 7: Reflecting on your previous answers, how important do you think it is that **the Government now explores the following measures** to support Islanders and protect our Island's future?





Annex A

Demographic details of participants.

Figure 1: Age distribution of participants

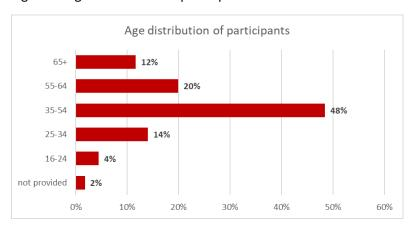


Figure 2: Place of birth of participants

| Place of Birth | % of total participants |
|---|-------------------------|
| Jersey | 46% |
| The United Kingdom, other Channel Islands, Isle of Man or the Republic of Ireland | 40% |
| Portugal or Madeira | 3% |
| Poland | 2% |
| South Africa | <1% |
| Romania | <1% |
| Other or not provided | 8% |



Annex B

The tables below show the results for each question and their statements.

Table 1: Reflecting on the last year, and your experiences during the emergency phase of the COVID-19 pandemic, how has your view of the Government's priorities changed?

| | Significantly more important | More important | Don't know | Significantly less important | Less important | Not changed |
|--|------------------------------|----------------|---------------|------------------------------|-------------------|----------------|
| Putting children first | 15% | 24% | 4% | 5% | 8% | 44% |
| Improving Islanders' wellbeing and mental and physical health | 28% | 40% | 1% | 4% | 5% | 22% |
| Creating a sustainable, vibrant economy and skilled local workforce for the future | 27% | 33% | 2% | 4% | 7% | 27% |
| Reducing income inequality and improving the standard of living | 21% | 22% | 2% | 8% | 9% | 38% |
| Protecting and valuing our environment | 25% | 23% | 2% | 6% | 9% | 35% |
| Modernising government | 24% | 22% | 3% | 11% | 10% | 30% |

Table 2: Reflecting on your experiences during the emergency phase of COVID-19, how concerned are you about *supporting children and young people* in the following ways, compared to before the pandemic?

| | Significantly more concerned | More concerned | No change | Significantly less concerned | Less concerne d | Don't know |
|--|------------------------------|-------------------|--------------|------------------------------|-----------------------|---------------|
| Protecting and supporting vulnerable children and children in care | 21% | 32% | 38% | 2% | 3% | 4% |
| Providing early years support for young children | 15% | 25% | 47% | 3% | 5% | 5% |
| Improving educational outcomes in primary school | 16% | 27% | 45% | 3% | 5% | 4% |
| Improving educational outcomes in secondary school | 22% | 30% | 38% | 3% | 4% | 4% |
| Supporting students to go into higher education | 21% | 28% | 38% | 3% | 5% | 4% |
| Investing in schools, sports facilities and youth centres | 25% | 30% | 34% | 3% | 5% | 3% |

Table 3: Reflecting on your experiences of the emergency phase of COVID-19, how concerned are you about the following *areas of your health - and how we care for it -* compared to before the pandemic?

| | Significantly more concerned | More concerned | No change | Significantly less concerned | Less concerned | Don't know |
|--|------------------------------|----------------|--------------|------------------------------|-------------------|---------------|
| Keeping fit and active | 25% | 43% | 28% | 1% | 3% | 0% |
| Eating more healthily | 20% | 37% | 38% | 1% | 3% | 0% |
| Stopping smoking | 13% | 12% | 59% | 4% | 4% | 7% |
| Reducing the amount of alcohol you drink | 10% | 19% | 58% | 5% | 5% | 3% |
| Having good mental health and access to support services | 33% | 36% | 26% | 2% | 2% | 1% |
| Having access to community nursing services | 19% | 29% | 43% | 2% | 3% | 5% |
| Having access to hospital services | 30% | 34% | 30% | 2% | 2% | 2% |



Table 4: Reflecting on your experiences of the emergency phase of COVID-19, how worried are you about the following *impacts on the Island's economy*, compared to before the pandemic?

| | Significantly more worried | More worried | No change | Significantly less worried | Less worried | Don't know |
|---|----------------------------|-----------------|--------------|----------------------------|-----------------|---------------|
| The impact of the new UK-EU relationship (after Brexit) | 29% | 33% | 30% | 3% | 4% | 2% |
| Jersey's reputation with other countries | 12% | 21% | 51% | 5% | 10% | 2% |
| Criticism of our role as an international finance centre | 11% | 21% | 51% | 5% | 9% | 4% |
| Increased online shopping | 10% | 24% | 43% | 9% | 12% | 1% |
| Reduced visitor numbers because of COVID-19 travel restrictions | 20% | 37% | 25% | 6% | 10% | 1% |
| The need to invest in arts and culture | 14% | 21% | 39% | 11% | 12% | 3% |
| Competition from other jurisdictions in digital technology | 10% | 18% | 53% | 4% | 9% | 5% |
| Reduced job security | 30% | 40% | 25% | 1% | 2% | 2% |

Table 5: Reflecting on your experiences of the emergency phase of COVID-19, how concerned are you about *the following aspects of your life*, compared to before the pandemic?

| Row Labels | Significantly more concerned | More concerned | No change | Significantly less concerned | Less concerned | Don't know |
|--|------------------------------|----------------|--------------|------------------------------|-------------------|---------------|
| Having a decent wage, protected by a minimum/ living wage | 27% | 32% | 36% | 2% | 2% | 1% |
| Being financially independent in your old age | 37% | 35% | 26% | 1% | 1% | 1% |
| Having access to a States pension | 32% | 28% | 37% | 1% | 1% | 1% |
| Having access to income support and other benefits, if you need them | 24% | 28% | 42% | 3% | 3% | 1% |
| Being supported if you become unemployed | 31% | 31% | 32% | 2% | 2% | 1% |
| Being able to pay for your own home | 32% | 25% | 37% | 2% | 2% | 2% |
| Having guaranteed rights if you rent a home | 25% | 19% | 43% | 4% | 4% | 6% |

Table 6: Reflecting on your experiences of the emergency phase of COVID-19, how concerned are you **that we are doing the following**, compared to before the pandemic?

| | Significantly more concerned | More concerned | No change | Significantly less concerned | Less concerned | Don't know |
|---|------------------------------|----------------|--------------|------------------------------|-------------------|---------------|
| Making Jersey carbon neutral | 18% | 23% | 40% | 8% | 9% | 2% |
| Improving public transport | 21% | 30% | 39% | 3% | 6% | 1% |
| Increasing the use of electric vehicles | 17% | 22% | 41% | 8% | 10% | 2% |
| Prioritising active travel (walking, running and cycling) over motorised travel | 23% | 28% | 34% | 6% | 9% | 1% |
| Giving people more access to the countryside | 19% | 24% | 44% | 5% | 7% | 1% |
| Updating how we protect Jersey with a new Island Plan | 27% | 29% | 32% | 4% | 5% | 3% |
| Getting a real vision and plan for the future of Fort Regent | 26% | 26% | 31% | 8% | 6% | 3% |



Table 7: Reflecting on your previous answers, how important do you think it is that **the Government now explores the following measures** to support Islanders and protect our Island's future?

| | Significantly more important | More important | Neither more or less important | Significantly less important | Less important | Don't know |
|--|------------------------------|-------------------|---|---------------------------------|-------------------|---------------|
| Building new school, higher education, sports and youth facilities | 23% | 30% | 35% | 4% | 6% | 1% |
| Investing in a new hospital | 45% | 27% | 22% | 3% | 3% | 1% |
| Implementing the Jersey care Model, where more healthcare will be delivered in the community | 26% | 35% | 28% | 5% | 5% | 2% |
| Supporting the economy through fiscal stimulus projects | 22% | 39% | 28% | 2% | 5% | 4% |
| Supporting the economy through fiscal stimulus projects | 22% | 39% | 28% | 2% | 5% | 4% |
| Investing in a plan to revitalise Fort Regent | 20% | 23% | 30% | 12% | 12% | 2% |
| Creating more affordable housing | 39% | 24% | 25% | 5% | 6% | 1% |
| Exploring environmental charges to improve carbon neutrality | 24% | 26% | 29% | 9% | 9% | 2% |

End of Report