



80

27.06.17

06.10.17

16.12.17

02.03.18

05 03 18

17003-125

this drawing must be read in conjunction with a other architects detail drawings, schedules and

specinications all drawings are to be read in conjunction with relevant drawings from other consultants, in case of inconsistencies seek clarification this drawing must not be copied in whole or in part without the prior written permission of origin architecture studio

copyright - origin architecture studio

first issue for information

issue for P+F application

issue for P+E application

issue for P+E application

issue for P+E application

issue for P+F application

issue for P+E application notes amended detail expanded for clarification

JAJ Properties Limited



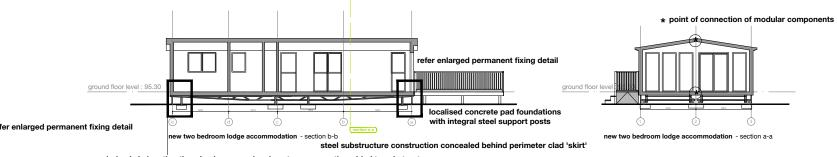
'the beach hut' two watkin villa victoria avenue st helier JE2 3LU e: origin.arcstudio@icloud.com m: 07797757922

t: 01534 484658

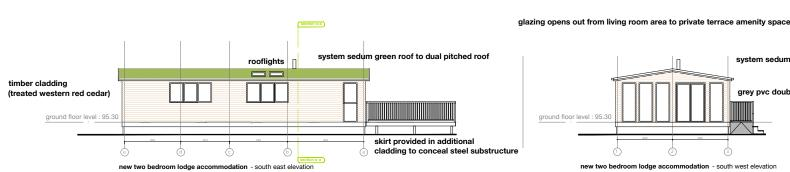
proposed plan/sections /elevations/detail - two bedroom lodge ref: F


1:100 at A1 27.06.2017

80 17003-125



once lodge is in location the wheels removed and posts permanently welded to substructure







orientation of the lodges varies around the park the above identifies the generic model solution

elevations and sections at 1:100

ground attached to the base of the building

two bedroom unit (reference F on drawing ref 17003 121)

once lodge is in location the wheels removed and posts permanently welded to steel substructure