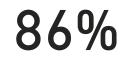
Quarter 1 - 2021

Additional staffing applications received and granted in quarter

Licence Type	Licensed		Registered Per	manent	Registered Seasonal		
Industry Sector	Received	Granted	Received	Granted	Received	Granted	
Agriculture and fishing	1	1	4	4	0	0	
Computer and related activities	8	8	1	1			
Construction and quarrying	35	35	27	24	3	2	
Education health and other services	44	44	22	20	2	2	
Electricity gas and water supply					1	1	
Financial and legal activities	26	26	0	0			
Hotels restaurants & bars	2	2	40	36	0	0	
Manufacturing	3	3	5	5	1	1	
Real estate and other business activities	16	16	24	24	0	0	
Transport storage and communication	3	3	5	5	0	0	
Wholesale and retail trades	2	2	55	39	0	0	
Total	140	140	183	158	7	6	

100%

% Licensed Granted



% All Registered Granted

% Registered Permanent Granted

86%

Government of JERSEY

Additional Staffing Permissions

Additional Staffing Permissions

10 Avr. Days to Process

New Business Applications

Includes sole traders, partnerships, companies and incorperated associations

2 Avr. Days to Process

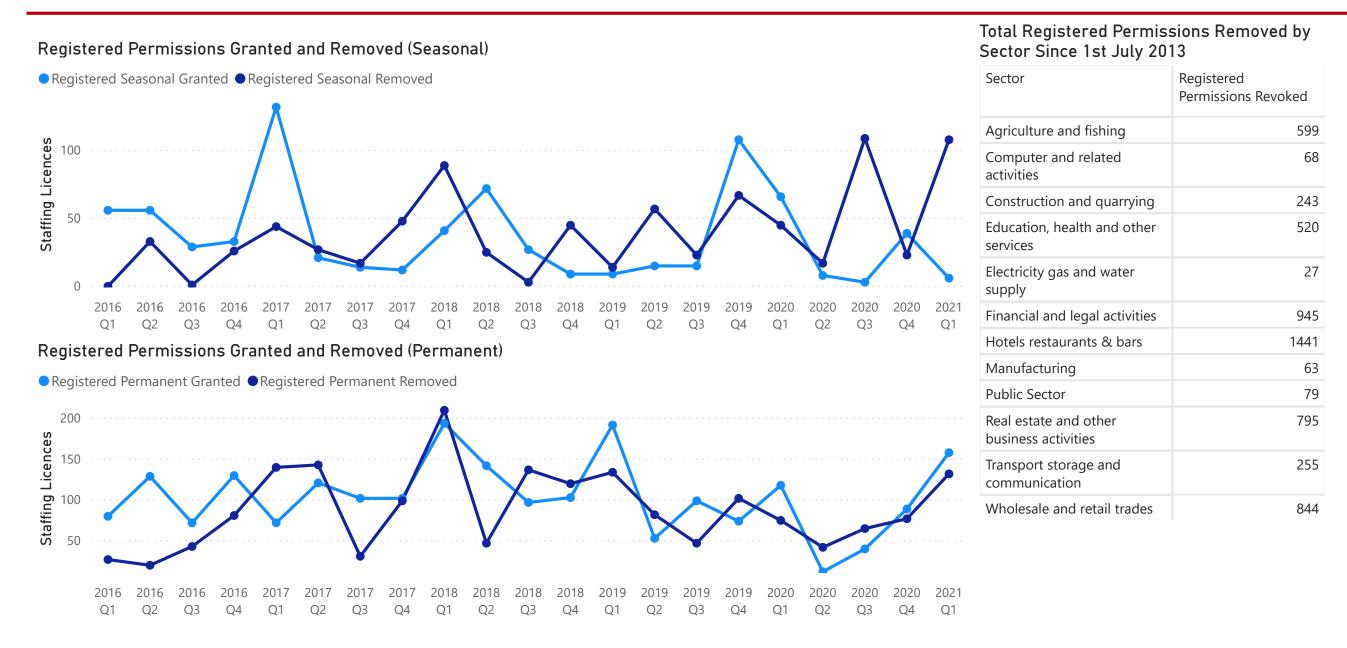
Other Services

Includes non-resident undertakings, licence revisions, change of ownership, etc.

2 Avr. Days to Process

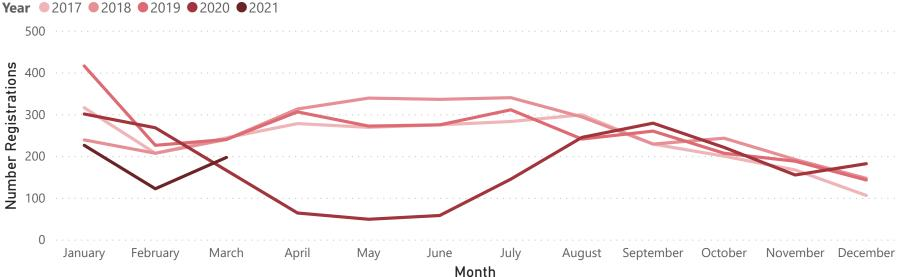
Quarter 1 - 2021





Number of Control of Housing and Work Law Registrations (Seasonal Distribution)

Quarter 1 - 2021





New Control of Housing and Work Registrations

The line graph (left) shows the total number of registrations for people moving to the island for the first time, or re-registering as a seasonal or licensed worker, since the introduction of the Control of Housing and Work Law (2012).

Figures do not include individuals who are Jersey Born or individuals under the age of 18 who are already resident, but registering for the first time.

Figures only include individuals who have been both registered and issued a registration card in the quarter.

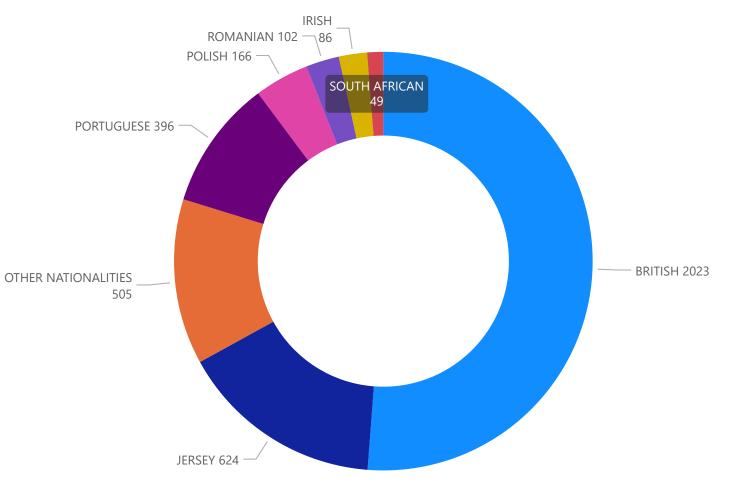
Year	January	February	March	April	May	June	July	August	September	October	November	December	Total
2013							271	214	165	169	117	78	1,014
2014	234	131	176	311	226	240	194	222	195	158	96	115	2,298
2015	288	158	252	331	259	281	292	235	239	211	148	110	2,804
2016	398	266	274	379	260	325	289	253	246	211	143	113	3,157
2017	317	208	245	279	270	276	284	300	230	201	168	107	2,885
2018	240	208	241	314	340	337	341	295	230	244	193	148	3,131
2019	417	227	241	307	273	276	312	242	261	208	189	144	3,097
2020	302	269	167	65	50	59	146	246	280	222	156	183	2,145
2021	227	123	198										548

Quarter 1 - 2021



Registration Cards Issued in Quarter by Type of Registration Cards Issued in Quarter by Self-Declared Nationality Permission

Year	2021		
Residential Status	January	February	March
Entitled	197	207	329
Entitled for Work	219	221	504
Entitled Permanent	304	315	789
Licensed	128	101	142
Registered	206	112	177
Total	1054	956	1941



Note: One person may be issued more than one registration card in a quarter period. Reasons for an additional card issue may include card loss, change of residential status, damage to card, or other similar reasons requiring a new card to be issued. Detailed reasons for card additional card issues are not recorded.