# Registered Actively Seeking Work February 2014



Statistics Unit: www.gov.je/statistics

# Summary

On 28 February 2014:

- on a <u>seasonally adjusted</u><sup>1</sup> basis, the total number of people registered as actively seeking work (ASW) in Jersey was<sup>2</sup>:
  - 70 lower than a month earlier, in January 2014;
  - 90 lower than the average for the preceding three months;
- the seasonally adjusted ASW total was the lowest for eighteen months, since August 2012;
- the **non-seasonally adjusted ASW total** was 1,860; this latest total is at the same level as in the previous month (January 2014) but 170 lower than in the corresponding month of 2013;
- **long-term ASW** (registered for more than twelve months) accounted for a sixth of total ASW; the number of long-term ASW (310 individuals) was marginally higher than a month earlier (January 2014), which had recorded the lowest number of long-term ASW for more than a year;
- 280 **teenagers aged 16-19 years** were registered as ASW, a similar number as in the previous month; 160 teenagers were on the Advance to Work scheme.

## Introduction

Data on people registered as actively seeking work in Jersey is compiled and administered by the Social Security Department. The Statistics Unit independently analyses this anonymised data and publishes a monthly report.

When interpreting the numbers presented, it should be kept in mind that there is no legal requirement for all unemployed residents of Jersey to register as actively seeking work (ASW) with the Social Security Department. The numbers shown constitute an informative set of indicators of the level of individuals actively seeking work in the Island at a given point in time<sup>3</sup>.

The internationally comparable unemployment rate (as defined by the International Labour Organisation, ILO) includes people who are registered and also those who are not registered as unemployed and seeking work. The ILO unemployment rate for Jersey is measured through the Annual Social Survey and the Census; in recent years, the ILO unemployment rate for Jersey has been:

- 4.7% in March 2011, measured by the 2011 Jersey Census; this unemployment rate corresponded to 2,570 people being unemployed and looking for work in March 2011;
- 5.7% in June 2013, measured by the 2013 Jersey Annual Social Survey; this unemployment rate corresponded to 3,200 people being unemployed and looking for work in June 2013.

<sup>&</sup>lt;sup>1</sup> Seasonal adjustment is a statistical technique which enables examination of the underlying behaviour in a series of data by removing variations associated with the time of year, e.g. Christmas, Easter, academic year.

 $<sup>^{2}</sup>$  ASW numbers presented in this report are rounded independently to the nearest 10.

<sup>&</sup>lt;sup>3</sup> When placing the figures contained in this report in a historical context, it should be recognised that there have been significant changes in the criteria relating to registered ASW in Jersey in recent years. In particular, the introduction of Income Support in 2008 has led to a higher proportion of individuals who were actively seeking work being included in the registered figures.

### **Registered Actively Seeking Work**

On 28 February 2014, 1,860 people were registered with the Social Security Department as actively seeking work (ASW). Around seven out of ten individuals registered as ASW on this date (corresponding to 1,340 people) were receiving Income Support<sup>4</sup>.

Figure 1 shows the total number of people registered as ASW at the end of each month since January 2009 (monthly data are shown in Appendix Table A1). The total number registered in February 2014 was at the same level as in the previous month (January 2014) and 170 lower than a year earlier (February 2013).

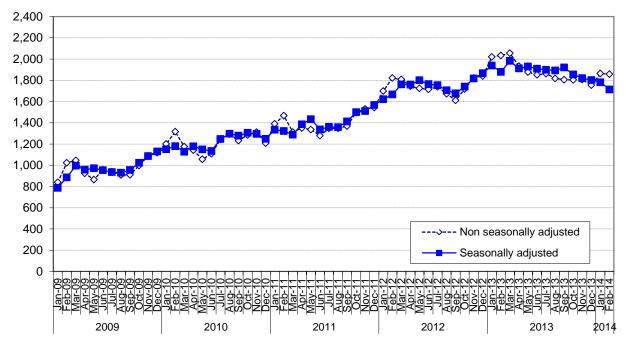


Figure 1 – Total number of individuals registered as ASW, Jan 2009 – Feb 2014

The seasonally adjusted series of the total registered as ASW, in which seasonal and calendar effects are removed, is also shown on Figure 1. From this perspective, the total number of people registered as ASW in Jersey in February 2014 was:

- o 70 lower than a month earlier, in January 2014;
- 90 lower than the mean for the preceding three-month period, November 2013 to January 2014.

The seasonally adjusted ASW total in February 2014 was the lowest for eighteen months, since August 2012.

#### Registered ASW by age

On 28 February 2014, more than a quarter (28%) of people registered as ASW were under the age of 25 years; almost one in six (15%) of the total were teenagers aged 16-19 years.

Figure 2 shows the numbers registered as ASW by age of individuals in each of the last five months, from October 2013 to February 2014.

In the latest month all age groups saw small changes (of around 10 or fewer) in the number of people registered as ASW compared with the previous month.

<sup>&</sup>lt;sup>4</sup> The total number of adults receiving Income Support and not working will be greater than this figure, which represents the number of people receiving Income Support who were registered as ASW on 28 February 2014.

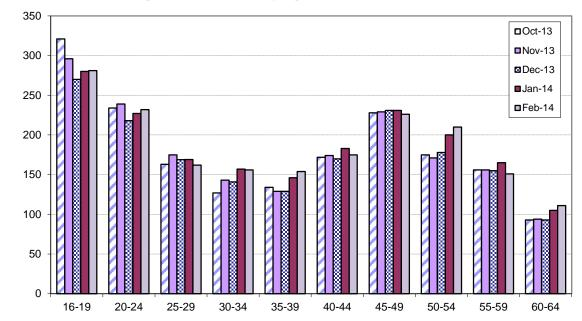


Figure 2 – Individuals registered as ASW by age, Oct 2013 – Feb 2014

Figure 3 shows the age distribution for people under 25 years of age who were registered as ASW in the latest five months, from October 2013 to February 2014.

Of the 280 teenagers (aged 16-19 years) registered as ASW at the end of February 2014, 160 were on the Advance to Work scheme, 10 more than at the end of the previous month (January 2014).

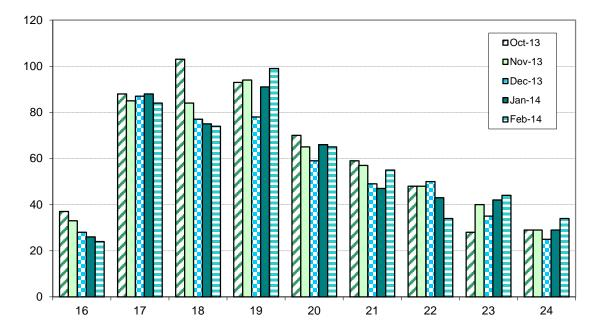
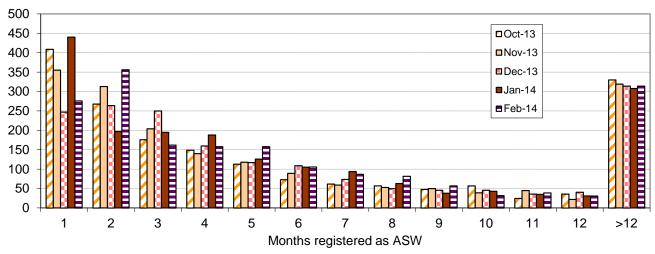


Figure 3 – Individuals under the age of 25 registered as ASW, Oct 2013 – Feb 2014

#### **Duration as ASW**

More than two-fifths (43%) of all people registered as ASW on 28 February 2014 had been registered for three months or less – see Figure 4.





280 people had registered as ASW in the latest month, some 160 fewer than in January 2014. The latest number of new registrants was 40 fewer than in the corresponding month of the previous year, February 2013, and 20 fewer than in February 2012.

### Long-term ASW

On 28 February 2014, there were 310 people who had been registered as ASW for more than twelve months, accounting for a sixth (17%) of total ASW.

The latest number of long-term ASW was marginally higher than a month earlier (January 2014), which had recorded the lowest number of long-term ASW for more than a year (see Figure 5).

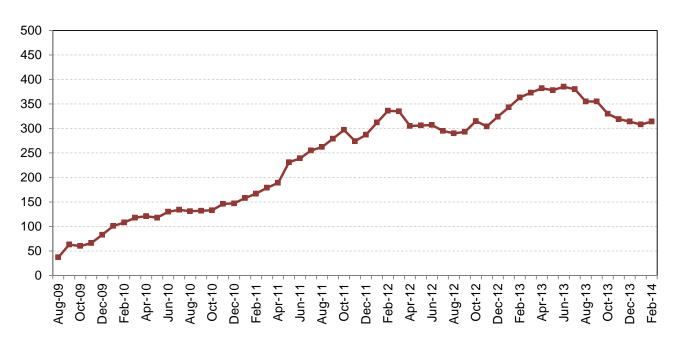


Figure 5 – Long-term ASW, June 2009 – February 2014

Figure 6 shows the age distribution of the long-term ASW in February 2014.

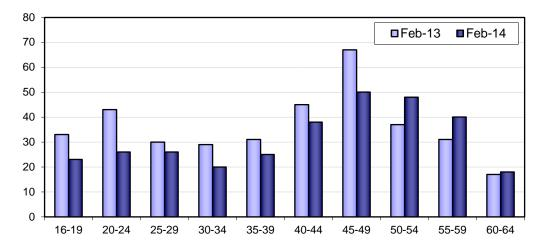


Figure 6 – Long-term ASW by age, Feb 2013 and Feb 2014

In February 2014 there were 50 people under 25 years of age who had been registered as ASW for more than a year, accounting for a sixth (16%) of the total long-term ASW. Over the last year, since February 2013, there has been a decrease in the number of long-term ASW under 50 years of age; in contrast, the number aged over 50 years has increased.

## **Registered ASW by Nationality**

On 28 February 2014, almost four-fifths (78%) of all people registered as ASW were of British/Jersey nationality<sup>5</sup>. The number of individuals registered as ASW for nationalities other than British/Jersey since mid-2011 is shown in Figure 7.

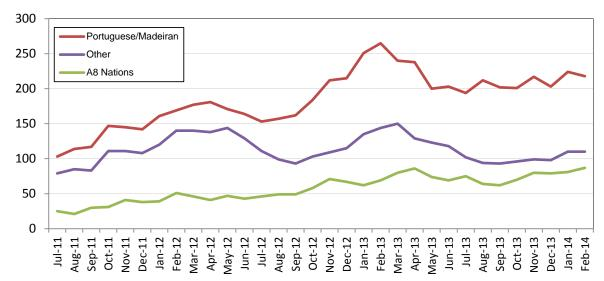


Figure 7 – Individuals registered as ASW by nationality, Jul 2011 – Feb 2014

On 28 February 2014 there were:

- 220 individuals of Portuguese/Madeiran nationality registered as ASW, marginally fewer than in the previous month (January 2014) and 50 fewer than in the corresponding month of 2013;
- 90 individuals from the EU Accession (A8)<sup>6</sup> nations were registered as ASW, 10 more than in the previous month (January 2014) and 20 more than in the corresponding month of 2013.

<sup>&</sup>lt;sup>5</sup> Nationality recorded by the Social Security Department for the purpose of registering as ASW is self-reported.

<sup>&</sup>lt;sup>6</sup> The eight countries which joined ("gained accession to") the European Union in May 2004 were: the Czech Republic, Estonia, Hungary, Latvia, Lithuania, Poland, Slovakia and Slovenia.

Individuals working in some industries of the economy, notably in the Finance sector, often seek employment through private agencies and do not register with the Social Security Department. Such industries will, therefore, tend to be under-represented in the ASW numbers.

The last industry of employment was recorded for around nine out of ten people registered as ASW in February 2014:

- almost one in five (19%) were previously employed in 'Retail and Wholesale, Motor repairs and sales';
- about one in six (16%) were previously employed in 'Hotels, restaurants, pubs and clubs';
- about one in six (16%) were previously employed in 'Miscellaneous professional and domestic services';
- almost one in ten (9%) were previously employed in 'Construction and allied trades'.

### Notes

The numbers of people registered as ASW include people who are on the Advance to Work, Advance Plus and Workwise schemes. The ASW total will also include individuals who are working fewer than the 35 hours per week required under the terms of Income support (see Annex); such individuals will simultaneously be working and actively seeking work.

People who are registered as actively seeking work receive the support of one of the government employment schemes which come under the administration of Back to Work. They are:

- Advance to Work for jobseekers aged 16 19 years;
- Advance Plus for jobseekers with an industry-specific interest aged 20 65 years;
- Workwise for jobseekers with special employment needs;
- Work Zone for all registered jobseekers.

In addition to the development and expansion of these schemes, Back to Work is responsible for:

- the Employment Grant;
- a dedicated Employer Engagement team;
- the Long Term Unemployment Programme;
- industry and employer specific initiatives.

The aim of Back to Work is to increase access to job opportunities for locally qualified people who are registered as actively seeking work by supporting jobseekers and building a partnership with employers to provide sustainable job opportunities.

Statistics Unit 25 March 2014

## ASW registered underemployment

Individuals who are working fewer hours than they would like or who would like to change their current working situation are classified as <u>underemployed</u>. The International Labour Organisation (ILO) provides two definitions of underemployment<sup>7</sup>:

- time related underemployed, which is due to insufficient hours of work;
- inadequate employment situations, which are due to other limitations in the labour market which limit the capacities and well-being of workers.

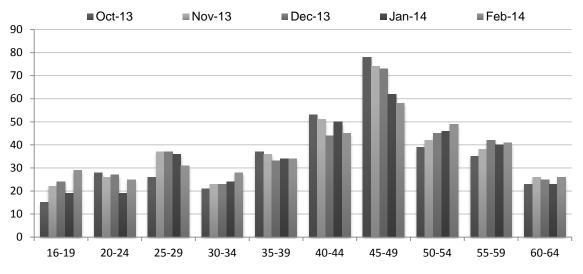
In Jersey, individuals who are in receipt of Income Support are required to work at least 35 hours per week, unless exempt from full-time work; those who do not meet this requirement must register as Actively Seeking Work. Hence, the ASW total figure includes individuals who are working less than the 35 hours per week required under the terms of Income support; such individuals will simultaneously be working and actively seeking work, and are classified as underemployed under the ILO definition of *time related underemployment*.

In February 2014, a fifth (20%) of all people registered as ASW were underemployed; that is, they were working less than 35 hours per week and were actively seeking more work. The numbers of such individuals in each month from February 2013 to February 2014 are shown in Table A1.

	Feb-13	Mar-13	Apr-13	May-13	Jun-13	Jul-13	Aug-13	Sept-13	Oct-13	Nov-13	Dec-13	Jan-14	Feb-14
Number of underemployed	300	290	290	320	320	350	360	350	360	380	370	350	370
Percentage of total ASW	15%	14%	15%	17%	17%	19%	20%	19%	20%	21%	21%	19%	20%

Table A1 – Number of ASW registered underemployed, Feb 2013 – Feb 2014

Figure A1 shows the age distribution of people registered as ASW underemployed; one in six were below the age of 25, whilst three-fifths were over the age of 40.



#### Figure A1 - Age distribution of ASW registered underemployed, Oct 2013 – Feb 2014

Of those people who were registered as ASW underemployed in February 2014:

- almost two-thirds (63%) were female;
- over a third (36%) had been actively seeking work for more than a year;
- eight out of ten (83%) were claiming Income Support.

<sup>&</sup>lt;sup>7</sup> International Labour Organisation: Resolution concerning the measurement of underemployment and inadequate employment situations.

## Appendix

Number of individuals registered as ASW, Jan 2009 – Feb 2014<sup>8</sup>

	Male	Female	Total	Seasonally adjusted total
2009 Jan	570	270	840	790
Feb	700	320	1,020	890
Mar	720	330	1,050	1,000
Apr	620	300	920	960
Мау	560	300	870	970
Jun	630	330	960	950
Jul	620	320	940	940
Aug	580	320	910	930
Sep	580	330	910	960
Oct	650	350	1,000	1,020
Νον	700	390	1,090	1,090
Dec	700	420	1,120	1,130
<b>2010</b> Jan	770	440	1,200	1,150
Feb	810	510	1,320	1,180
Mar	720	450	1,170	1,130
Apr	710	430	1,140	1,180
Мау	670	390	1,060	1,150
Jun	690	420	1,110	1,130
Jul	760	490	1,240	1,250
Aug	810	490	1,290	1,300
Sep	770	460	1,230	1,280
Oct	840	450	1,290	1,300
Nov	870	440	1,310	1,290
Dec	800	410	1,210	1,250
2011 Jan	910	480	1,390	1,330
Feb	960	510	1,470	1,320
Mar	850	460	1,310	1,290
Apr	870	490	1,350	1,390
Мау	820	520	1,340	1,430
Jun	780	500	1,280	1,340
Jul	800	550	1,350	1,360

		Male	Female	Total	Seasonally adjusted total
	Aug	820	530	1,350	1,360
	Sep	850	520	1,370	1,410
	Oct	920	570	1,500	1,500
	Nov	960	580	1,530	1,510
	Dec	960	580	1,540	1,570
2012	Jan	1,050	650	1,700	1,620
	Feb	1,130	690	1,820	1,670
	Mar	1,100	700	1,810	1,760
	Apr	1,060	680	1,740	1,760
	Мау	1,040	680	1,720	1,800
	Jun	1,020	700	1,720	1,760
	Jul	1,020	720	1,740	1,750
	Aug	1,020	650	1,670	1,710
	Sep	970	650	1,610	1,680
	Oct	1,020	700	1,720	1,740
	Nov	1,090	730	1,820	1,820
	Dec	1,100	740	1,840	1,870
2013	Jan	1,210	810	2,020	1,940
	Feb	1,210	820	2,030	1,880
	Mar	1,230	820	2,050	1,980
	Apr	1,140	800	1,930	1,910
	Мау	1,080	800	1,880	1,930
	Jun	1,040	810	1,850	1,910
	Jul	1,030	840	1,860	1,900
	Aug	990	820	1,820	1,890
	Sept	1,000	800	1,810	1,920
	Oct	1,040	770	1,800	1,860
	Nov	1,060	750	1,810	1,820
	Dec	1,030	720	1,750	1,800
2014	Jan	1,090	770	1,860	1,780
	Feb	1,080	780	1,860	1,710

<sup>8</sup> Numbers are rounded independently to the nearest 10; hence components may not sum to totals.