
# Registered Actively Seeking Work January 2016

Statistics Unit: www.gov.je/statistics





#### Summary

On 31 January 2016:

- on a seasonally adjusted<sup>1</sup> basis, the total number of people registered as actively seeking work (ASW) was<sup>2</sup>:
  - 20 lower than the previous month
  - 90 lower than the average for the preceding three months
  - 10 lower than a year earlier
- the **non-seasonally adjusted** ASW total was 1,470; this total is 80 higher than in the previous month and 20 lower than a year earlier
- the total number of **long-term ASW** (registered for more than twelve months) was 210; this total is 10 higher than the previous month and essentially unchanged when compared with a year earlier
- there were 330 individuals registered as ASW but engaged in some form of paid employment and classified as **underemployed**; this includes 100 individuals also classified as long-term ASW

#### Introduction

The Social Security Department compiles data on people registered as actively seeking work (ASW) in Jersey. The Statistics Unit independently analyses this anonymised data and publishes a monthly report.

It is important to note that unemployed Jersey residents are not required to register as ASW. There are however certain requirements for those in receipt of an income support claim. Changes to the income support criteria, as well as administrative decisions within Social Security, can have an impact on the total numbers registered as ASW (see <u>Appendix A</u> for more details). On a more historical basis, the introduction of Income Support in 2008 led to the inclusion of a greater number of individuals in the registered figures.

The numbers shown therefore constitute an informative set of indicators demonstrating the level of individuals registered as actively seeking work in the Island at a given point in time.

The internationally comparable unemployment rate is defined by the International Labour Organisation (ILO). This includes both the registered unemployed and those not registered but still seeking work.

The ILO unemployment rate for Jersey is measured by the Annual Social Survey, the Household Spending and Income Survey and the Census. In recent years, the ILO unemployment rate for Jersey has been:

- 4.7% in March 2011, measured by the 2011 Jersey Census, corresponding to 2,570 people being unemployed and looking for work in March 2011
- 5.7% in June 2013, measured by the 2013 Jersey Annual Social Survey, corresponding to 3,200 people being unemployed and looking for work in June 2013
- 4% in the period of April 2014 to May 2015, measured by the 2014/2015 Household Spending and Income Survey, corresponding to 2,500 people being unemployed and looking for work

<sup>&</sup>lt;sup>1</sup> Seasonal adjustment is a statistical technique, which enables examination of the underlying behaviour in a series of data by removing variations associated with the time of year, e.g. Christmas, Easter, academic year. See <u>Notes</u> for more details.

<sup>&</sup>lt;sup>2</sup> ASW numbers presented in this report are rounded independently to the nearest 10.

## **Registered Actively Seeking Work**

On 31 January 2016, 1,470 people were registered with the Social Security Department as actively seeking work (ASW). Four-fifths (80%) of individuals registered as ASW on this date (corresponding to 1,170 people) were receiving Income Support<sup>3</sup>.

Figure 1 shows the total number of people registered as ASW at the end of each month since January 2011 (a table of the monthly data is shown in <u>Appendix B</u>). The total number registered in January 2016 was 80 higher than in the previous month and 20 lower than twelve months earlier (January 2015).

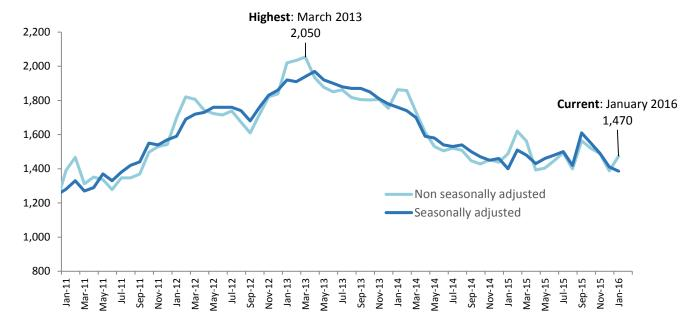


Figure 1 – Total number of individuals registered as ASW, January 2011 – January 2016

The seasonally adjusted series of the total registered as ASW, in which seasonal and calendar effects are removed, is also shown on Figure 1. From this perspective, the total number of people registered as ASW in January 2016 was:

- 20 lower than the previous month, December 2015
- 90 lower than the mean for the preceding three-month period, October 2015 to December 2015
- 10 lower than a year earlier, January 2015

In respect of both the seasonally adjusted and non-seasonally adjusted ASW totals, it should be noted, when making comparisons over time, that changes to the income support criteria, as well as certain administrative changes within Social Security, can result in changes in the total number of people being considered as ASW in a particular month (see <a href="Appendix A">Appendix A</a> for more details).

<sup>&</sup>lt;sup>3</sup> The total number of adults receiving Income Support and not working will be greater than this figure, which represents the number of people receiving Income Support who were registered as ASW on 31 January 2016.

## Registered ASW by age and gender

On 31 January 2016, 50% of people registered as ASW were female (740 individuals), and 50% were male (730 individuals).

Figure 2 shows the numbers registered as ASW both by age group and gender for this most recent month.

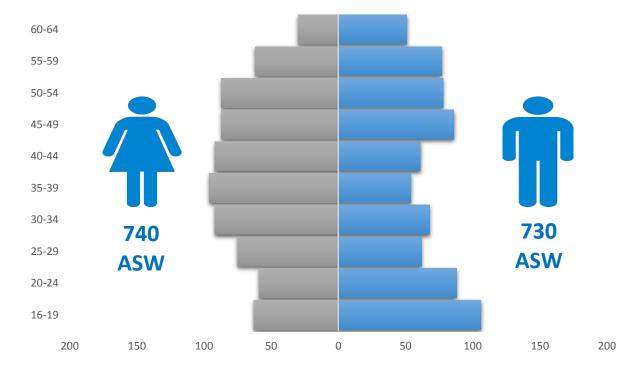


Figure 2 – Individuals registered as ASW by age and gender, January 2016

In respect of the breakdown of gender by age group:

- there were more males registered as ASW than females in both the youngest (16-24) and the oldest (55-64) age groups
- there were more females than males registered in all age groups ranging from ages 25 to 54
- the age group with the largest proportional gender difference was the 35-39 age group, where the number of females registered as ASW (100 individuals) was double the number of males (50 individuals)

Figure 3 shows the numbers registered as ASW by age of individuals in each of the last six months, from August 2015 to January 2016.

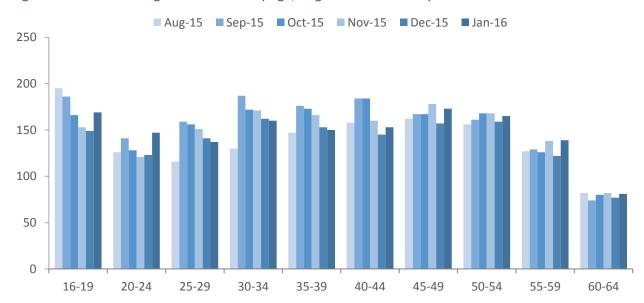


Figure 3 – Individuals registered as ASW by age, August 2015 – January 2016

On 31 January 2016, over a fifth (22%) of people registered as ASW were under 25 years of age (320 individuals); around one in nine (12%) of the total were teenagers, aged 16-19 years (170 individuals).

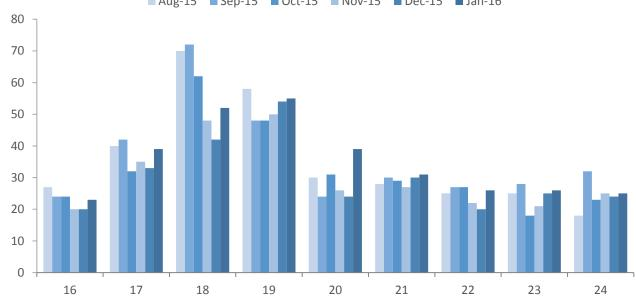
#### In the latest month:

- all age groups ranging from ages 16 to 24 and 40 to 59 years recorded increases of between 10 and 20 individuals
- the 25-39 and 60-64 age groups were essentially unchanged

Figure 4 shows the age distribution for people below 25 years of age who were registered as ASW in the latest six months, from August 2015 to January 2016. Of those people registered as ASW at the end of January 2016, 100 were on the Advance to Work scheme.

■ Aug-15 ■ Sep-15 ■ Oct-15 ■ Nov-15 ■ Dec-15 ■ Jan-16 80 70

Figure 4 – Individuals under the age of 25 registered as ASW, August 2015 - January 2016

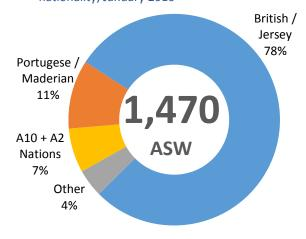


# **Registered ASW by nationality**

#### On 31 January 2016:

- almost four-fifths (78%) of people registered as ASW were of British / Jersey nationality4; there was an increase of 70 such individuals compared with the previous month
- there were 160 individuals of Portuguese/Madeiran nationality registered as ASW (11% of total), an increase of 10 compared with the previous month
- there were 100 individuals from the EU Accession (A10+A2)<sup>5</sup> nations registered as ASW; an increase of 10 compared with the previous month

Figure 5 – Individuals registered as ASW by nationality, January 2016



<sup>&</sup>lt;sup>4</sup> Nationality recorded by the Social Security Department, for the purpose of registering as ASW, is self-reported.

<sup>&</sup>lt;sup>5</sup> The twelve countries which joined ("gained accession to") the European Union in May 2004 (Cyprus, the Czech Republic, Estonia, Hungary, Latvia, Lithuania, Malta, Poland, Slovakia and Slovenia) and January 2007 (Bulgaria and Romania).

## **Registered ASW duration**

Around two-fifths (40%) of all people registered as ASW on 31 January 2016 had been registered for three months or less - see Figure 6.

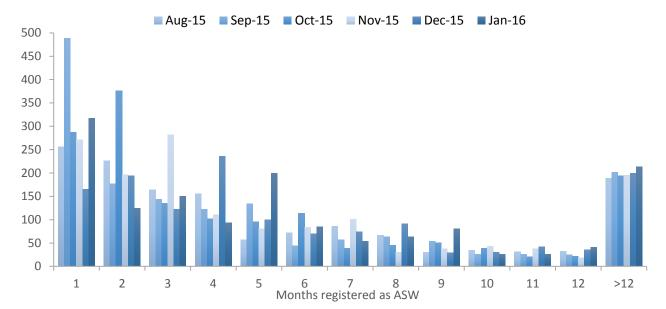


Figure 6 - Registered ASW by length of period registered (months), August 2015 - January 2016

The number of new registrations in January 2016 (320 people) was 150 more than that recorded in the previous month (December 2015) and 20 less than a year earlier (January 2015).

## **Long-term Registered ASW**

On 31 January 2016, there were 210 people who had been registered as ASW for more than twelve months, accounting for around one in seven (14%) of the total ASW. The latest number of long-term ASW was 10 higher than the previous month (December 2015) and essentially unchanged when compared with twelve months earlier (January 2016).

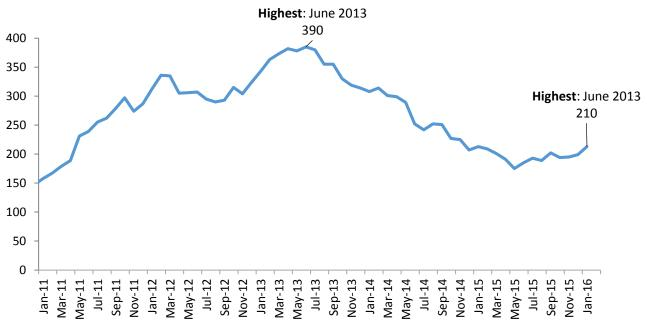


Figure 7 – Long-term ASW, January 2011 – January 2016

Of the 210 individuals that were registered as ASW for more than twelve months, 100 were engaged in some form of paid employment but were classified as <u>under</u>employed<sup>6</sup>.

-

<sup>&</sup>lt;sup>6</sup> See <u>ASW registered underemployment</u> – page 7 of this report

Figure 8 shows the age distribution of the long-term ASW in January 2015 and January 2016.

Figure 8 – Long-term ASW by age, January 2015 and January 2016

The 50-54 age group recorded around 10 fewer individuals than twelve months earlier. All other age groups were essentially unchanged (changes of less than 10 individuals compared with twelve months earlier).

40-44

45-49

50-54

55-59

60-64

35-39

#### **Industry**

0

16-19

20-24

25-29

30-34

Individuals working in some industries of the economy, notably in the Finance sector, often seek employment through private agencies and do not register with the Social Security Department. Such industries will therefore tend to be under-represented in the ASW numbers.

The last industry of employment was recorded for around nine out of ten people registered as ASW. On 31 January 2016:

- almost a quarter (23%) were previously employed in 'Retail and Wholesale, Motor repairs and sales'
- a sixth (16%) were previously employed in 'Miscellaneous professional & domestic services'
- a sixth (16%) were previously employed in 'Banking, Miscellaneous Insurance, Finance and Business'
- 15% were previously employed in 'Hotels, restaurants, pubs and clubs'

## **Registered ASW underemployment**

Individuals who are working fewer hours than they would like or who would like to change their current working situation are classified as <u>under</u>employed. The International Labour Organisation (ILO) provides two definitions of underemployment<sup>7</sup>:

- time-related underemployed, which is due to insufficient hours of work
- inadequate employment situations, which are due to other limitations in the labour market, which limit
  the capacities and well-being of workers

In Jersey, individuals who are in receipt of Income Support are required to work at least 35 hours per week, unless exempt from full-time work. Those who do not meet this requirement must register as Actively Seeking Work. The total ASW figure therefore includes individuals who are working less than the 35 hours per week required under the terms of Income Support. The number of ASW underemployed also includes individuals who are on the Foundations programme and engaged in paid work of 32 hours per week. In January 2016 there were 40 such individuals. Both sets of individuals will simultaneously be working and actively seeking work. They are classified as underemployed under the ILO definition of time related underemployment.

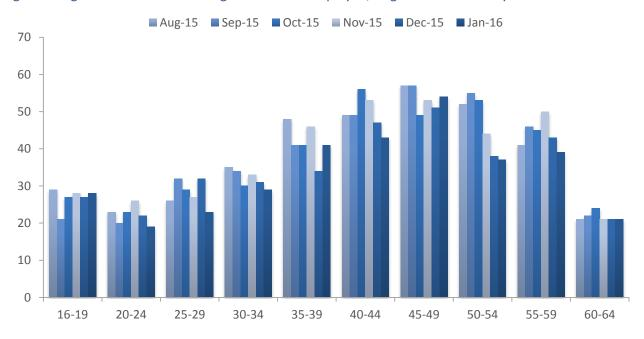
In January 2016, over a fifth (22%) of all people registered as ASW were underemployed; the numbers of such individuals in each of the last twelve months are shown in Table 1.

Table 1 – Number of ASW registered underemployed, January 2015 – January 2016

	Jan 15	Feb 15	Mar 15	Apr 15	May 15	Jun 15	Jul 15	Aug 15	Sep 15	Oct 15	Nov 15	Dec 15	Jan 16
Individuals	390	410	420	410	390	410	420	380	380	380	380	350	330
Percentage of total ASW	26%	25%	27%	29%	28%	28%	28%	27%	24%	25%	26%	25%	22%

Figure 9 shows the age distribution of people registered as ASW underemployed; almost three-fifths (58%) were aged 40 years or over.

Figure 9 - Age distribution of ASW registered underemployed, August 2015 – January 2016



Of those people who were registered as ASW underemployed in January 2015: two-thirds (67%) were female, over three in ten (31%) had been actively seeking work for more than a year and 90% were claiming Income Support.

<sup>&</sup>lt;sup>7</sup> International Labour Organisation: Resolution concerning the measurement of underemployment and inadequate employment situations.

#### **Notes**

#### Context

The number of people registered as ASW includes people who are on the Advance to Work, Advance Plus and Work Right schemes. The ASW total will also include individuals who are working fewer than the 35 hours per week required under the terms of Income Support; such individuals will simultaneously be working and registered as actively seeking work.

When placing the figures contained in this report in a longer-term historical context it should be recognised that there have been significant changes in the criteria relating to registered ASW in Jersey in recent years. In particular, the introduction of Income Support in 2008 led to greater numbers of individuals who were actively seeking work being included in the registered figures.

People who are registered as actively seeking work receive the support of one of the government employment schemes, which come under the administration of Back to Work:

- Advance to Work for jobseekers aged 16 24 years
- Advance Plus for jobseekers aged 20 65 years with an industry-specific interest
- Work Right for jobseekers with barriers to employment or who have been registered as ASW for 52 weeks or longer
- Work Zone for registered jobseekers who are closer to employment
- Ready for Work for newly registered jobseekers or jobseekers without a dedicated advisor

In addition to the above, some individuals registered as ASW will be assisted by the Jersey Employment Trust (JET), a registered charity whose role is to assist people with a disability to prepare, find and maintain employment. On 31 January 2016 there were 100 such individuals being assisted by JET.

As well as the development and expansion of the above schemes, Back to Work is responsible for:

- the Employment Incentive
- a dedicated Back To Work Recruitment Team
- industry and employer specific initiatives

The aim of Back to Work is to increase access to job opportunities for locally qualified people who are registered as actively seeking work by supporting jobseekers and building a partnership with employers to provide sustainable job opportunities.

#### **Seasonal Adjustment**

The Jersey employment market exhibits a number of seasonal effects that can affect the total number of people registered as actively seeking work. In order to enable meaningful month-on-month comparison, the actively seeking work totals are seasonally adjusted using the Eurostat Demetra software package.

Seasonal adjustment is based on ongoing estimation of seasonal trends and as such is subject to revision. In order to ensure a reasonably stable series of data for the user, the seasonal model is revised once a year, in January, at which point the entire historic series will potentially be revised. These revisions are welcome as they derive from an expanded set of data and lead to better estimates of the seasonal pattern. Throughout the calendar year the most recent model will be utilised and therefore the monthly figures will not be subject to revision.

All other figures presented in this report, are based on the non-seasonally measures, unless otherwise stated.

Statistics Unit 10 February 2016

# **Appendix A**

## **Changes in ASW Recording / Income Support Criteria**

Whilst there is no legal requirement for unemployed residents of Jersey to register as actively seeking work with the Social Security Department, there are certain requirements to register for those in receipt of income support payments. Changes to these requirements as well as certain administrative changes within Social Security can result in changes in the total number of people being considered as ASW. The most recent such changes are as follows:

Date of Change	Description	Approximate Impact
September 2015	Change in the Income Support criterion relating to parents with young children of school or nursery age. Prior to 1 September 2015 parents on income support, who were responsible for a child, had no job seeking requirements until the child turned 5 years of age, and therefore were not required to be registered as Actively Seeking Work.	+ 220 registered ASW
	From 1 September 2015 parents where the youngest child on their income support claim is turning 5 years of age in the current academic year are now classified as jobseekers and are required to seek 25 hours of work per week — this resulted in approximately <b>80</b> additional individuals registered as ASW.	
	In addition, parents where the youngest child on their income support claim is turning 4 years of age in the current academic year are also now classified as jobseekers and are required to seek 15 hours of work per week – this resulted in approximately <b>140</b> additional individuals registered as ASW.	
May 2015	Change of classification for certain self-employed individuals who are seeking further employment. This administrative change involved the reclassification of <b>70</b> such individuals who are now recorded as ASW.	+ 70 registered ASW
February 2015	The threshold for the cumulative Long Term Incapacity Allowance (LTIA) percentage rate was increased from 35% to 40%. As any individuals below this threshold, in receipt of an Income Support claim, are required to register as ASW, the raising of the LTIA threshold resulted in an additional <b>90</b> individuals being registered as ASW at the end of February 2015 compared with the previous month.	+ 90 registered ASW
April 2014	April 2014 – Prior to this point, the end-of-month ASW figures published by the Statistics Unit were based on data compiled by the Social Security Department on (or around) the 15th of the following month. From the April 2014 report onwards the end-of-month figures published are based on data compiled on (or around) the 1st of the following month. Moving the data compilation date forward by two weeks introduced a small upward systematic shift (of approximately 20 individuals) in the number of people classified as ASW at each end-of-month.	+ 20 registered ASW

**Appendix B**Number of individuals registered as ASW, January 2011 – January 2016<sup>8</sup>

		Male	Female	Total	Seasonally adjusted total(r
2011	Jan	910	480	1,390	1,280
	Feb	960	510	1,470	1,330
	Mar	850	460	1,310	1,270
	Apr	870	490	1,350	1,290
	May	820	520	1,340	1,370
	Jun	780	500	1,280	1,330
	Jul	800	550	1,350	1,380
	Aug	820	530	1,350	1,420
	Sep	850	520	1,370	1,440
	Oct	920	570	1,500	1,550
	Nov	960	580	1,530	1,540
	Dec	960	580	1,540	1,570
2012	Jan	1,050	650	1,700	1,590
	Feb	1,130	690	1,820	1,690
	Mar	1,100	700	1,810	1,720
	Apr	1,060	680	1,740	1,730
	May	1,040	680	1,720	1,760
	Jun	1,020	700	1,720	1,760
	Jul	1,020	720	1,740	1,760
	Aug	1,020	650	1,670	1,740
	Sep	970	650	1,610	1,680
	Oct	1,020	700	1,720	1,760
	Nov	1,090	730	1,820	1,830
	Dec	1,100	740	1,840	1,860
2013	Jan	1,210	810	2,020	1,920
	Feb	1,210	820	2,030	1,910
	Mar	1,230	820	2,050	1,940
	Apr	1,140	800	1,930	1,970
	May	1,080	800	1,880	1,920
	Jun	1,040	810	1,850	1,900
	Jul	1,030	840	1,860	1,880
	Aug	990	820	1,820	1,870
	Sept	1,000	800	1,810	1,870
	Oct	1,040	770	1,800	1,850
	Nov	1,060	750	1,810	1,810

		Male	Female	Total	Seasonally adjusted total(r)
	Dec	1,030	720	1,750	1,780
2014	Jan	1,090	770	1,860	1,760
	Feb	1,080	780	1,860	1,740
	Mar	980	760	1,730	1,700
	(c) Apr	900	720	1,610	1,590
	May	840	700	1,530	1,580
	Jun	790	710	1,510	1,540
	Jul	780	740	1,520	1,530
	Aug	780	720	1,510	1,540
	Sep	750	700	1,450	1,500
	Oct	760	670	1,430	1,470
	Nov	780	680	1,450	1,450
	Dec	760	680	1,440	1,460
2015	Jan	790	700	1,490	1,400
	(c) Feb	870	760	1,620	1,510
	Mar	820	740	1,560	1,480
	Apr	710	680	1,390	1,430
	(c) May	730	670	1,400	1,460
	Jun	730	720	1,450	1,480
	Jul	770	720	1,490	1,500
	Aug	710	690	1,400	1,420
	(c) Sep	720	840	1,560	1,610
	Oct	720	800	1,520	1,550
	Nov	710	780	1,490	1,490
	Dec	670	720	1,390	1,410
2016	Jan	730	740	1,470	1,390

<sup>&</sup>lt;sup>8</sup> Numbers are rounded independently to the nearest 10; hence, components may not sum to totals.

<sup>(</sup>c) Change in ASW Recording / Income Support Criteria - see Appendix A for more details