

Registered Actively Seeking Work Second Quarter - 2022

Statistics Jersey: www.gov.je/statistics

Summary

On 30 June 2022

- on a **seasonally adjusted**¹ basis, the total number of people registered as actively seeking work (ASW) was 20² lower than at the end of the previous quarter and 380 lower compared with a year earlier
- the **non-seasonally adjusted** ASW total was 620; this total is 100 lower than at the end of the previous quarter and 380 lower compared with a year earlier
- a greater number of females (350 individuals) than males (270 individuals) were registered as ASW
- the total number of **long-term ASW** (registered for more than twelve months) was 220; this total is 50 lower when compared with the previous quarter and 230 lower compared with a year earlier
- of the 620 people registered as ASW, 220 individuals were engaged in some form of paid employment and classified as **underemployed**; this includes 110 individuals who were classified as long-term ASW

Introduction

The Customer and Local Services department (CLS) compiles data on people registered as ASW in Jersey. Statistics Jersey independently analyses this anonymised data and publishes a quarterly report. A historical back series of statistics published can be found on the Jersey <u>opendata website</u>.

It is important to note that unemployed Jersey residents are not required to register as ASW. However, those in receipt of an Income Support claim must be registered as ASW if they are required to be seeking work. Changes to the Income Support criteria, as well as certain administrative changes within CLS, can have an impact on the total numbers registered as ASW (see <u>Appendix A</u>). On a more historical basis, the introduction of Income Support in 2008 led to the inclusion of a greater number of individuals in the registered as ASW figures.

The numbers presented in this report constitute an informative set of indicators showing the level of individuals registered as ASW in the Island at a given point in time.

For comparability, throughout this report all figures do not include individuals registered as ASW who were also claiming the CRESS³ benefit. The scheme was active from 1 April 2020 to 31 August 2020 and required people to register as ASW in order to receive the benefit. Before and after this period there has been no such scheme for individuals with Registered residential status, who would not usually be required to register as ASW if they are unemployed and only do so optionally.

¹ Seasonal adjustment is a statistical technique, which enables examination of the underlying behaviour in a series of data by removing variations associated with the time of year, e.g. Christmas, academic year. See <u>Notes</u> for details. ² ASW numbers presented in this report are rounded independently to the pearest 10

² ASW numbers presented in this report are rounded independently to the nearest 10.

³ The COVID-19 Related Emergency Support Scheme (CRESS) was an emergency scheme to support people with Registered residential status who had been working in Jersey for less than five years and who have lost their full-time employment income because of the Coronavirus (COVID-19) pandemic.



Registered Actively Seeking Work

On 30 June 2022, there were 620 people registered as ASW. Figure 1 shows the total number of people registered as ASW at the end of each month since June 2017 (a table of the monthly data is shown in <u>Appendix B</u>). The total number registered in June 2022 was 100 lower than at the end of the previous quarter (March 2022) and 380 lower than twelve months earlier (June 2021).

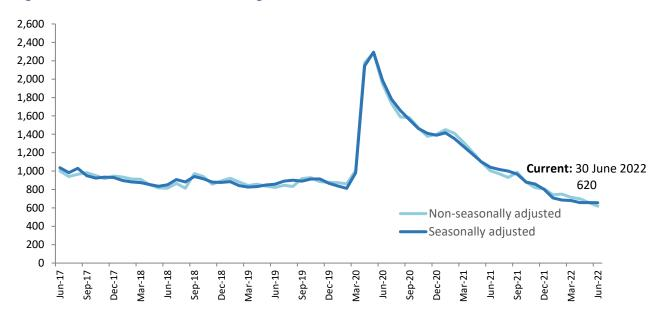


Figure 1 – Total number of individuals registered as ASW, 30 June 2017 – 30 June 2022

The seasonally adjusted series of the total registered as ASW, in which seasonal and calendar effects are removed, is also shown in Figure 1. From this perspective, the total number of people registered as ASW on 30 June 2022 was:

- 20 lower than at the end of the previous quarter, 31 March 2022
- 380 lower than a year earlier, 30 June 2021

When making comparisons over time, it should be noted that changes to Income Support criteria and administrative changes within Customer and Local Services can result in changes in the total number of people being considered as ASW⁴. This is the case for both the seasonally adjusted and non-seasonally adjusted ASW totals.

On 30 June 2022, 92% of individuals registered as ASW (corresponding to 570 people) were receiving Income Support⁵. Compared with June 2017, there has been a rise in the percentage of those registered as ASW who are claiming Income Support (rising from 85% in June 2017 to 92% in June 2022).

Table 1 – Number of registered ASW, receiving and not receiving Income Support, June 2017 – June 2022

	Jun 2017	Jun 2018	Jun 2019	Jun 2020	Jun 2021	Jun 2022
Individuals receiving Income Support	850	720	760	1,790	900	570
Individuals not receiving Income Support	160	100	60	160	100	50
Percentage of ASW receiving Income Support	85%	88%	93%	92%	90%	92%

⁴ See <u>Appendix A</u> for details.

⁵ The total number of adults receiving Income Support and not working will be greater than this figure, as individuals that are claiming Income Support but exempt from registering as ASW (such as individuals claiming LTIA that are above the current 50% threshold) are not included.



Registered ASW by age and sex

On 30 June 2022, more females (350 individuals) than male (270 individuals) were registered as ASW.

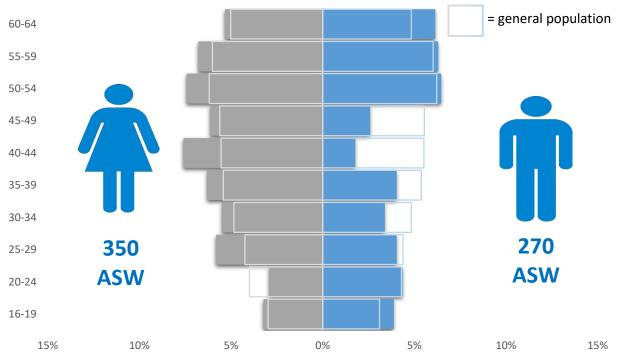


Figure 2 – Age and sex distribution of individuals registered as ASW compared with the proportions in the general population⁶, June 2022

In respect of the breakdown of sex by age group:

- there were more females than males registered in all age groups 25-59 years
- there were more males than females registered in age groups 16-24 and 60-64 years
- the 40-44 age group had the largest difference by sex, with the number of females registered as ASW (50 individuals) being over quadruple the number of males registered (10 individuals)

Figure 3 shows the numbers registered as ASW by age of individuals in each of the last six months, from January 2022 to June 2022.

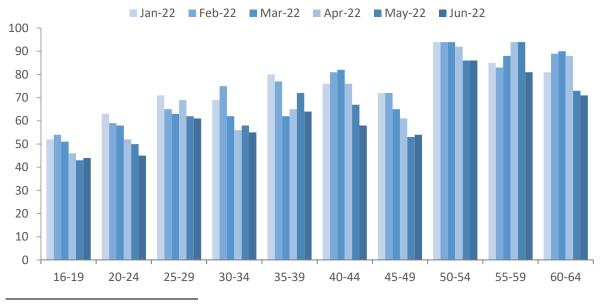


Figure 3 – Individuals registered as ASW by age, January 2022 – June 2022

⁶ Age and sex proportions at the 2021 Jersey census.



On 30 June 2022, 15% of people registered as ASW were under 25 years of age (90 individuals); 6% were teenagers, aged 16-19 years (40 individuals).

All age groups were either essentially unchanged or saw decreases in the number of individuals registered compared with the end of the previous quarter. The largest change was seen for the 40-44 group, which saw a decrease of around 20.

Figure 4 shows the age distribution for people below 25 years of age who were registered as ASW in the last six months, from January 2022 to June 2022.

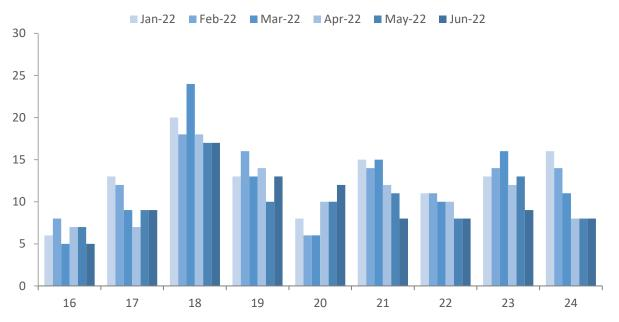


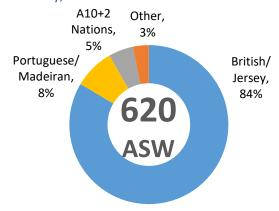
Figure 4 – Individuals under the age of 25 registered as ASW, January 2022 – June 2022

Registered ASW by nationality

On 30 June 2022:

- there were 520 individuals of British / Jersey nationality⁷ registered as ASW (84% of total); representing a decrease of 70 individuals compared with the end of the previous quarter
- there were 50 individuals of Portuguese / Madeiran nationality registered as ASW (8% of total), representing a decrease of 10 individuals compared with the end of the previous quarter
- there were 30 individuals from the EU Accession (A10+A2)⁸ nations registered as ASW (5% of total), a decrease of 10 individuals compared with the previous quarter





⁷ Nationality recorded by Customer and Local Services, for the purpose of registering as ASW, is self-reported.

⁸ The twelve countries which joined ("gained accession to") the European Union in May 2004 (Cyprus, the Czech Republic, Estonia, Hungary, Latvia, Lithuania, Malta, Poland, Slovakia, and Slovenia) and February 2007 (Bulgaria and Romania).



Registered ASW duration

Of the people registered as ASW on 30 June 2022, around three-tenths (31%) had been registered for three months or less; see Figure 6.

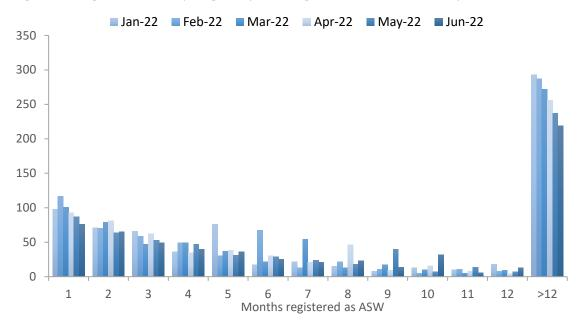


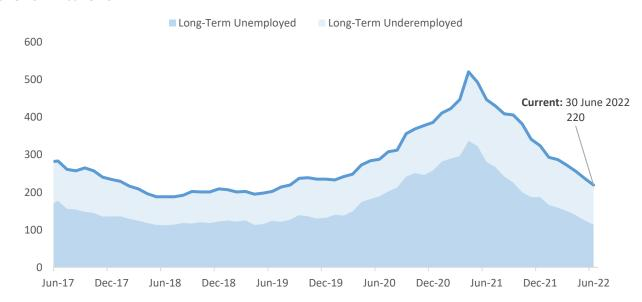
Figure 6 – Registered ASW by length of period registered (months), January 2022 – June 2022

The number of new registrations in the second quarter of 2022 (260 people) was 60 lower than that recorded in the previous quarter and was 30 lower than recorded a year earlier (Q2 2021).

Long-term Registered ASW

On 30 June 2022, there were 220 people registered as ASW for more than twelve months, accounting for 35% of total ASW. The latest number of long-term ASW was 50 lower compared with the end of the previous quarter (March 2022) and was 230 lower than a year earlier (June 2021).





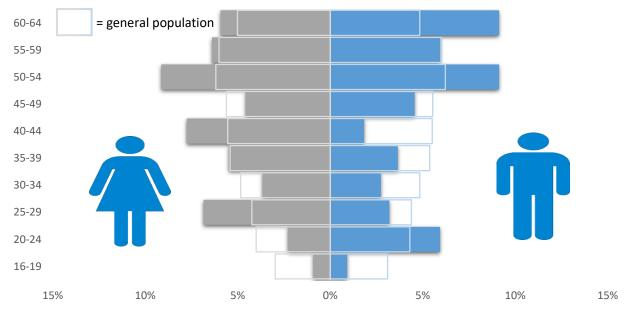
Of the 220 individuals registered as ASW for more than twelve months, 110 were engaged in some form of paid employment and therefore classified as <u>under</u>employed⁹. Seven-tenths (70%) of those registered as long-term ASW and engaged in some form of paid employment were female.

⁹ See <u>ASW registered underemployment</u> – page 7 of this report.



Figure 8 shows the age and sex distribution of the long-term ASW in June 2022.





Long Term Incapacity Allowance (LTIA)

Long Term Incapacity Allowance (LTIA) is a Social Security contributory benefit for individuals who have longterm ill-health or an injury. Individuals claiming LTIA who are below the 50% threshold (see <u>Appendix A</u>) are required to register as Actively Seeking Work. On 30 June 2022, over a quarter (29%) of individuals registered as ASW were claiming LTIA, corresponding to 180 individuals.

Of these 180 individuals, 50 were classified as <u>under</u>employed meaning they were engaged in some form of paid employment; this number was 10 lower when compared with a year earlier (June 2021).

	Jun 21	Jul 21	Aug 21	Sep 21	Oct 21	Nov 21	Dec 21	Jan 22	Feb 22	Mar 22	Apr 22	May 22	Jun 22
Total claiming LTIA	250	250	230	230	220	200	200	190	190	200	200	180	180
Percentage of total ASW	25%	26%	25%	23%	25%	24%	25%	26%	25%	28%	29%	27%	29%
Underemployed and claiming LTIA	60	60	60	60	60	50	50	50	50	50	50	50	50

Table 2 – Number of registered ASW claiming LTIA, June 2021 – June 2022

Industry

Individuals working in some industries of the economy, notably in the Finance sector, are more likely to seek employment through private agencies and not to register as ASW with Customer and Local Services. Such industries will therefore tend to be under-represented in the ASW numbers.

The last industry of employment was recorded for nine out of ten people (90%) registered as ASW. For those with a recorded last industry of employment, on 30 June 2022:

- 19% were previously employed in 'Miscellaneous professional and domestic services'
- 16% were previously employed in 'Retail and wholesale, motor repairs and sales'
- 15% were previously employed in 'Banking, miscellaneous insurance, finance and business'
- 13% were previously employed in 'Public Administration'

¹⁰ As recorded by the 2021 Jersey Census.



Registered ASW underemployment

Individuals who are working fewer hours than they would like or who would like to change their current working situation are classified as <u>under</u>employed. The International Labour Organisation (ILO) provides two definitions of underemployment¹¹:

- *time-related underemployed,* which is due to insufficient hours of work
- *inadequate employment situations,* which are due to other limitations in the labour market, which limit the capacities and well-being of workers

In Jersey, individuals who are in receipt of Income Support are generally required to work at least 35 hours per week, unless exempt from full-time work. Those who do not meet this requirement must register as Actively Seeking Work. The total ASW figure therefore includes individuals who are working less than the 35 hours per week required under the terms of Income Support.

The number of ASW underemployed also includes:

- individuals who are on the Foundations programme and engaged in paid work of 32 hours per week (there were 20 such individuals in June 2022)
- certain self-employed individuals who are receiving Income Support and are still required to pursue additional employment (there were 40 such individuals in June 2022)

In June 2022, 35% of all people registered as ASW were underemployed; Table 3 shows the numbers of such individuals in each of the last thirteen months.

	Jun 21	Jul 21	Aug	Sep 21	Oct 21	Nov 21	Dec 21	Jan 22	Feb 22	Mar 22	Apr 22	May 22	Jun 22
Individuals	340	330	340	360	340	300	290	270	260	250	240	240	220
Percentage of total ASW	34%	34%	37%	36%	39%	37%	36%	36%	35%	35%	34%	36%	35%

Table 3 – Number of ASW registered underemployed, June 2021 – June 2022

Figure 9 shows the age and sex distribution of people registered as ASW underemployed; in June 2022, nearly seven-tenths (67%) were aged 40 or over and around seven-tenths (70%) were female.

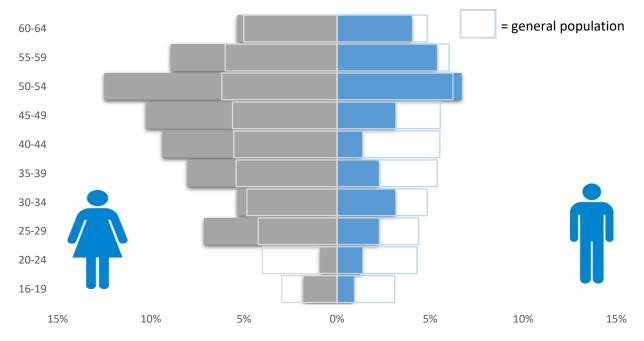


Figure 9 - Age and sex distribution of individuals registered ASW underemployed compared with the proportions in the general population¹², June 2022

¹¹ International Labour Organisation: *Resolution concerning the measurement of underemployment and inadequate employment situations*.

¹² As recorded by the 2021 Jersey Census.



Notes

The number of people registered as ASW includes all people who are registered with the Back to Work team in Customer and Local Services.

When placing the figures contained in this report in a longer-term historical context it should be recognised that there have been significant changes in the criteria relating to registered ASW in Jersey over time. In particular, the introduction of Income Support in 2008 led to greater numbers of individuals who were actively seeking work being included in the registered figures. Other changes to the criteria which are important to note when interpreting changes in the ASW figures, are detailed in <u>Appendix A</u>.

Information about the Back to Work team and the services they provide can be found <u>here</u>.

Seasonal Adjustment

The Jersey employment market exhibits a number of seasonal effects that can affect the total number of people registered as Actively Seeking Work. In order to enable meaningful month-on-month comparison, the ASW totals are seasonally adjusted using the Eurostat Demetra software package.

Seasonal adjustment is based on ongoing estimation of seasonal trends and as such is subject to revision. In order to ensure a reasonably stable series of data for the user, the seasonal model is revised once a year, in January, at which point parts of the historic seasonally adjusted series may be revised. These revisions derive from an expanded set of data and lead to better estimates of the seasonal pattern. Throughout the calendar year the most recent model will be utilised and therefore the monthly figures will not be subject to revision.

All other figures presented in this report are based on the non-seasonally adjusted measures, unless otherwise stated.

Statistics Jersey 13 July 2022



Appendix A

Changes in ASW Recording / Income Support Criteria

Whilst there is no legal requirement for unemployed residents of Jersey to register as Actively Seeking Work with Customer and Local Services, there are certain requirements to register for those in receipt of Income Support payments. Changes to these requirements as well as certain administrative changes within Customer and Local Services can result in changes in the total number of people being considered as ASW. The most recent such changes are as follows:

Date of Change	Description	Approximate Impact
October 2017 to	The threshold for the cumulative Long Term Incapacity	+ 25 registered ASW
December 2017	Allowance (LTIA) percentage rate was increased from 45% to	
	50%. Any individuals below this threshold, in receipt of an	
	Income Support claim, are required to register as ASW.	
May 2016 to	The threshold for the cumulative Long Term Incapacity	+ 90 registered ASW
September 2016	Allowance (LTIA) percentage rate was increased from 40% to	
	45%. Any individuals below this threshold, in receipt of an	
	Income Support claim, are required to register as ASW.	
September 2015	Change in the Income Support criterion relating to parents with	+ 220 registered ASW
	young children of school or nursery age. Prior to	
	1 September 2015 parents on Income Support, who were	In addition, it is
	responsible for a child, had no job seeking requirements until	anticipated that this
	the child turned 5 years of age, and therefore were not required	change of criteria will result in an additional
	to be registered as Actively Seeking Work.	
	From 1 September 2015 parents where the youngest child on	seasonal impact on the reported ASW numbers
	their Income Support claim is turning 5 years of age in the	at the beginning of
	current academic year are now classified as jobseekers and are	each subsequent
	required to seek 25 hours of work per week – this resulted in	school year.
	approximately 80 additional individuals registered as ASW.	school year.
	In addition, parents where the youngest child on their Income	
	Support claim is turning 4 years of age in the current academic	
	year are also now classified as jobseekers and are required to	
	seek 15 hours of work per week – this resulted in approximately	
	140 additional individuals registered as ASW.	
May 2015	Change of classification for certain self-employed individuals	+ 70 registered ASW
1111 2010	who are seeking further employment. This administrative	
	change involved the reclassification of 70 such individuals who	
	are now recorded as ASW.	
February 2015	The threshold for the cumulative Long Term Incapacity	+ 90 registered ASW
,	Allowance (LTIA) percentage rate was increased from 35% to	
	40%. As any individuals below this threshold, in receipt of an	
	Income Support claim, are required to register as ASW, the	
	raising of the LTIA threshold resulted in an additional	
	90 individuals being registered as ASW at the end of February	
	2015 compared with the previous month.	
April 2014	April 2014 – Prior to this point, the end-of-month ASW figures	+ 20 registered ASW
-	published by the Statistics Unit were based on data compiled by	-
	the Social Security Department on (or around) the 15th of the	
	following month. From the April 2014 report onwards the end-	
	of-month figures published are based on data compiled on (or	
	around) the 1st of the following month. Moving the data	
	compilation date forward by two weeks introduced a small	
	upward systematic shift (of approximately 20 individuals) in the	
	number of people classified as ASW at each end-of-month.	



Appendix B

Number of individuals registered as ASW, January 2017 – June 2022¹

Feb6006501,2501,2201,220Mar360550860880Mar5706101,1801,170Mar4405701,0109May5005401,0301,0301,030Mar1,1101,1802,2802,13May5005401,0301,0301,030Mar1,1101,1802,2902,13Jul450490940980Jul8201,030			Male	Female	Total	Seasonally adjusted total		_	Male	Female	Total	Seasonally adjusted total
Mar5706101,1801,170Mar4.405701,0109,00Apr5405505401,0301,050Apr1,0002,1802,2Jun4.905101,0001,0301,050May1,1101,1802,2902,2Jun4.905101,0001,040Jun9201,0301,9501,920Aug4.405309701,030Aug7608331,5901,50Oct430520950920Oct6408301,4101,33Dec440510950930Dec6407601,3801,410Dec440500910380Dec6407601,4101,332018Jan4404509409002021Jan6607701,4301,410Apr410500910380Ber6307801,4101,33Mar410450870910Mar4906101,0001,11Mar380440820880Apr5405601,0001,01Jun390430820880Apr5406101,0001,11Jun390570940580Apr5406101,0001,00Aug380570940880Apr35064088088<	2017	Jan	640	680	1,320	1,280	2020	Jan	370	500	880	840
Apr5405901,1401,110Apr1,0901,0902,1802,1May5005401,0301,050May1,1101,1802,2902,2Jun4905101,0001,040Jun9201,0301,9501,93Jul450490940980Jul8209201,0301,9501,93Aug440530970910Aug7608301,5501,55Apr440480920940Nov6107601,3801,44Dec440480920940Nov6107601,3801,44Apr4104009509302021Ian6607901,4501,44Apr4104009509302021Ian6607901,4501,44Apr410400950930700Mar5007301,4501,4Apr410400850850Apr5406701,2101,1May380440850850May4906107001,001,0Jul4104508709109409005601,001,001,1May380440880880Apr5105601,001,001,0Jul410450870910940920		Feb	600	650	1,250	1,220		Feb	360	500	860	810
Miy5005401,0301,050Miy1,1101,1802,202,2Jun4905101,0001,040Jun9201,0301,9501,9Aug4405309701,030Aug7608301,5901,6Sep420550990920Oct6408301,4701,4Nov440480920940Nov6107608331,4701,42018Jan4404909409002021Ian6607701,4501,42018Jan4404909409300c6407601,4001,42018Jan4404909409302021Ian6607701,4501,42018Jan440490940880870Mar5907301,3201,2Apr410500910870Mar5907301,3201,2Jul410450870910Jun4505601,0001,101,1Jun390430820880Aug4305409709090Aug380480880880Aug430540970909090Aug380580970940920900930930930930930930930930		Mar	570	610	1,180	1,170		Mar	440	570	1,010	980
Jun4905101,0001,040Jun9201,0301,9501,9Jul450490940980Jul8209201,7401,74Aug4405309701,030Aug7608301,5901,60Sep420560980950Sep6809001,5801,540Nov440480920940Nov6107608301,401,40Dec440480920940Dec64076071,4001,41Teb4304909002021Jan6607901,4101,41Feb430490910880Feb6307801,4101,32Apr410500910870Mar5007801,1001,11Mar380440820850Apr5601,0001,00Jul410450870910Jul4305409701,00Jul410450870910Jul4305409701,00Jul410450880880Apr5501,200380390Dec390500890880880880880880880880Nov360500880880890370460460460460460Apr390<		Apr	540	590	1,140	1,110		Apr	1,090	1,090	2,180	2,140
Jul450490940980Jul8209201,7401,7Aug4405309701,030Aug7608301,5901,6Sep420560980950Sep6809001,5801,59Nov430520950920Oct6408301,4701,4Dec440510950930Dec6407601,301,4Dec4404909409002021Jan6607901,4501,4Jan440490910880Mar5907301,4101,3Mar410500910870Mar5907301,4101,1Jun390430820830Mar4906101,1001,1Jun390430820880Mar5601,0001,0Aug380440820880Aug4705209301,0Sep390580970940920Ct35056038088Nov360500860880Nov35047042088Aug370470880840Feb32043075066Aug380470880880Aug39070066Aug370480880400480390 </td <td></td> <td>May</td> <td>500</td> <td>540</td> <td>1,030</td> <td>1,050</td> <td></td> <td>May</td> <td>1,110</td> <td>1,180</td> <td>2,290</td> <td>2,290</td>		May	500	540	1,030	1,050		May	1,110	1,180	2,290	2,290
Aug4405309701,030Aug7608301,5901,66Sep420560980950Sep6809001,5801,57Oct430520950920Oct6408301,4701,4Dec440480920930Dec6407601,3801,42018Jan4404909409002021Jan6607901,4101,4Feb430490910880Feb6307801,4101,3Mar410440850850Mar5907301,2201,2101,1May380440820850Mar5907301,2201,101,1May380440820880Mar5907301,2201,101,1May380440820880Mar4906101,1001,101,1May380440820880Mar4906101,2101,10Jui410450870970940920600930930900Oct380580970940920600350530880880Mar380440820880840750750750860880Mar380470880840840750 <t< td=""><td></td><td>Jun</td><td>490</td><td>510</td><td>1,000</td><td>1,040</td><td></td><td>Jun</td><td>920</td><td>1,030</td><td>1,950</td><td>1,990</td></t<>		Jun	490	510	1,000	1,040		Jun	920	1,030	1,950	1,990
Sep420560980950Sep6809001,5801,50ct4305209509200ct6408301,4701,40ct440430920940Nov6107601,3801,40ct4404409094090002011an6607901,4501,32018Feb430490910880Feb6307801,4101,3Mar410500910870Mar5907301,2201,1Mar380440820830Mar4906101,1001,1Jun390430820850Jun4305409701,0Jul410450870910Jul4305409701,0Aug380440820880Aug45053088088Nov360500860880Nov35047082088Nov360500860880Nov350470820882019Jan4205009208902022Jan32042074076360500860880Nov350470820888888888888888888888886860800860860 <td></td> <td>Jul</td> <td>450</td> <td>490</td> <td>940</td> <td>980</td> <td></td> <td>Jul</td> <td>820</td> <td>920</td> <td>1,740</td> <td>1,780</td>		Jul	450	490	940	980		Jul	820	920	1,740	1,780
Oct430520950920Oct6408301,4701,4Nov440480920940Nov6107601,3001,42018Jan4404909409002021Jan6607901,4501,4Feb430490910880Feb6307801,4101,3Mar410500910870Mar5406701,2101,1May380440850850Mar5406701,2101,1May380440820850Jun4505601,001,00Jul430560970910Jul4305601,001,00Jul410450870910Jul4305601,001,00Aug380440820880Aug4105209301,00Aug380570940920Oct35045095096Oct3805709409200ct350460880880Dec3905809709405601,001,001,00Aug380460880880Aug350460880880Dec390500980880Aug39070066Mar3804608808904608		Aug	440	530	970	1,030		Aug	760	830	1,590	1,660
Nov440480920940Nov6107601,3801,42018440510950930Dec6407701,4001,320184404409409409002021Jan6607901,4501,40Feb4304909108802021Jan6607901,4501,40Mar410500910880Mar5907301,3201,22Mar380440820830Mar4906101,1001,1Jun390430820830Mar4906101,001,0Aug380440820880Mar4105209301,00Aug380440820880Aug4105209301,00Aug380570940980880Aug4105209301,00Sep390580570940880880Dec35047082088Dec3905808908808007504708208880		Sep	420	560	980	950		Sep	680	900	1,580	1,560
Dec440510950930Dec6407601,4001,32018Jan4404909409002021Jan6607901,4501,4A410490910880E6807801,1401,3Mar410500910870Mar5907301,3201,2A pr410440850850Apr5406701,1011,1Jun390430820850Jun4505601,0001,00Jul410450870910Jul4305409701,00Jul410450870910Jul4305409701,00Jul410450870940Sep39060099099Oct380570940920Oct35053088088Nov360500880880Nov35047082088Dec390500890880Dec35046081088Mar380470840830Mar31040072066Mar380460840830Mar31040072066Mar380460850890Jun27035062066Jun360460850890Jun<		Oct	430	520	950	920		Oct	640	830	1,470	1,460
2018 Jan 440 490 940 900 2021 Jan 660 790 1,450 1,4 Feb 430 490 910 880 Feb 630 780 1,410 1,3 Mar 410 500 910 880 Mar 590 730 1,320 1,21 1,1 May 380 440 820 830 May 490 610 1,100 1,1 Jun 390 430 820 850 Jun 450 560 1,000 1,0 Aug 380 440 820 880 Jun 450 560 1,000 1,0 Aug 380 440 820 880 Aug 540 930 600 930 930 500 860 880 Aug 800 930 930 930 930 930 930 930 930 930 930 930 930<	(c)) Nov	440	480	920	940		Nov	610	760	1,380	1,410
Feb430490910880Feb6307801,4101,3Mar410500910870Mar5907301,3201,2Apr410440850850Apr5405601,1001,1May380440820830May4906101,1001,1Jun390430820850Jun4505601,0001,0Jul410500870910Jun45056090090090Jul4305709409200ct3505309009090Sep3905809709409200ct350530880880Nov3805709409200ct350530880880Dec3905008808808808808808808802019Jan420500920880Mar31030070066Mar380460880880880Mar31030070066Mar380460840850930700700700700700Mar380460830830Mar31039070066May380460840850930700700700700Jun370 <td></td> <td>Dec</td> <td>440</td> <td>510</td> <td>950</td> <td>930</td> <td></td> <td>Dec</td> <td>640</td> <td>760</td> <td>1,400</td> <td>1,390</td>		Dec	440	510	950	930		Dec	640	760	1,400	1,390
Mar410500910870Mar5907301,3201,22Apr410440850850Apr5406701,2101,1May380440820830May4906101,0001,1Jui390430820850Jui4505601,0001,00Jui410450870910Jui43054097090090Aug380440820880Aug41052093090090Aug380570940920Oct350530880880Oct380570940920Oct350460880880Dec390500880880Bec350460880880Apr390470880880880Bec320430750660Mar380460880880Mar310390700660May380460880880Mar310390700660May380460880880Mar310390700660May380460880880Mar310390700660May380460880890300300300300660Jui370460880890<	2018	Jan	440	490	940	900	2021	Jan	660	790	1,450	1,420
Apr410440850850Apr5406701,2101,1May380440820830May4906101,1001,1Jun390430820830Jun4505601,0001,0Jul410450870910Jun4505601,0001,0Aug380440820880Aug4105209301,0Sep3905809709405ep39060099099Oct380570940920Oct35047082088Nov360500860880Nov35047082088Dec390500890880Dec35046081088Mar420500920890800Mar31040072066Mar380470860830Mar31039070066Mar380460820860Mary29037066066Jun360460820890470800800470800600Jun360460820890890470800800470800600Jun360460820890890470800800470800800470800800 <td></td> <td>Feb</td> <td>430</td> <td>490</td> <td>910</td> <td>880</td> <td></td> <td>Feb</td> <td>630</td> <td>780</td> <td>1,410</td> <td>1,350</td>		Feb	430	490	910	880		Feb	630	780	1,410	1,350
May380440820830May4906101,1001,1Jun390430820850Jun4505601,0001,0Jul410450870910Jul4305409701,0Aug380440820880Aug4105209301,0Sep390580970940920Oct35053088099099Oct380570940920Oct350470820880Nov360500860880Nov350470820880Dec390500890880800Dec350460770960Jan4205009208902022Jan320420770660May380460880840760770760660May380460820860May290370660660Jun360460820890		Mar	410	500	910	870		Mar	590	730	1,320	1,270
Jun390430820850Jun4505601,0001,0Jul410450870910Jul4305409701,0Aug380440820880Aug4105209301,0Sep380580970940Sep39060099099Oct380570940920Oct35053088088Nov360500860880Nov35047082088Dec3905009208902022Jan32042074070Feb4004808808902022Jan32042074070Feb390470840830Mar31040072066Mar380470840850Mar31039070066Jun360460820860Jun20235062066Jun370480850890Jun20035062066Jun370470830900Jun20035062066Jun370470830900Jun50570920890500505062066Jun370470830900Jun5050620665050505		Apr	410	440	850	850		Apr	540	670	1,210	1,190
Jul410450870910Jul4305409701,0Aug380440820880Aug4105209301,0Sep390580970940Sep39060099099Oct380570940920Oct35053088088Dec390500860880Nov35047082088Dec390500890880Dec35046081088Dec3905009208902022Jan32042074074Feb400480880840Feb32043075066Mar380470860830Mar31030070066May380460820860Jun27035062066Jul370480850890Jun27035062066Jul370480850890Jun27035062066Jul370480850890Jun27035062066Jul370480850890Jun27035062066Jul370560930910Jun27035062066Nov360520890910Jun370565		May	380	440	820	830		May	490	610	1,100	1,100
Aug380440820880Aug4105209301,0Sep390580970940Sep390600990990990Oct380570940920Oct350530880880Nov360500860880Nov350470820880Dec390500890880880Dec350470820880Jan4205009208908202Jan320430750660Mar380470840830840Mar310400720660Mar380460820880890Mar310390700660Jun360460820880890Mar310390700660Jun370470830890890990990990990990Aug370470830890990990990990990990Aug370470830990910990990990990990990990Aug370470830990910910910910910910910910910		Jun	390	430	820	850		Jun	450	560	1,000	1,040
Sep 390 580 970 940 Sep 390 600 990 99 Oct 380 570 940 920 Oct 350 530 880 880 Nov 360 500 860 880 Nov 350 470 820 88 Dec 390 500 890 880 Dec 350 460 810 88 2019 Jan 420 500 920 890 2022 Jan 320 420 740 77 Kep 390 470 840 830 Kep 310 400 70 660 Mar 380 470 860 830 Mar 310 390 700 660 May 380 460 820 860 Jun 270 350 620 660 Jun 360 460 820 890 900 S70 500 </td <td></td> <td>Jul</td> <td>410</td> <td>450</td> <td>870</td> <td>910</td> <td></td> <td>Jul</td> <td>430</td> <td>540</td> <td>970</td> <td>1,020</td>		Jul	410	450	870	910		Jul	430	540	970	1,020
Oct 380 570 940 920 Oct 350 530 880 880 Nov 360 500 860 880 Nov 350 470 820 880 Dec 390 500 890 880 Dec 350 460 810 880 2019 Jan 420 500 920 890 2022 Jan 320 460 810 880 2019 Jan 420 500 920 890 2022 Jan 320 420 740 740 Feb 400 480 880 840 800 830 Mar 310 400 720 66 Mar 380 470 860 830 Mar 310 400 720 66 Mary 380 460 820 860 Jun 270 350 620 66 Jul 370 480 <th8< td=""><td></td><td>Aug</td><td>380</td><td>440</td><td>820</td><td>880</td><td></td><td>Aug</td><td>410</td><td>520</td><td>930</td><td>1,000</td></th8<>		Aug	380	440	820	880		Aug	410	520	930	1,000
Nov360500860880Nov350470820880Dec390500890880Dec350460810880Jan4205009208902022Jan320460810880Feb4004808808402022Jan320430770660Mar380470840830840Mar310400720660Mar380470860830Mar310390700660May380460820860800700660660Jun360460820860800700660660Jun360460820880800800700660660Jun360570920880800800800800800800Aug370470830900800800800800800800Aug370470830900800800800800800800800800800800800Aug370570920880900800		Sep	390	580	970	940		Sep	390	600	990	970
Dec390500890880Dec350460810882019Jan4205009208902022Jan320420740740Feb400480880840800Feb32043075066Mar380470840830840Mar31040072066Mar390470860830Mar31039070066May380460820860800Jun27035062066Jun360460820890890Jun27035062066Aug370470830900900910910910910910910Nov360520890910910910910910910910910910910910910		Oct	380	570	940	920		Oct	350	530	880	880
2019 Jan 420 500 920 890 2022 Jan 320 420 740 7 Feb 400 480 880 840 Feb 320 430 750 66 Mar 380 470 840 830 Mar 310 400 720 66 Apr 390 470 860 830 Apr 310 390 700 66 May 380 460 840 850 Mar 310 390 700 66 Jun 360 460 820 860 Jun 270 350 620 66 Jul 370 480 850 890 Jun 270 350 620 66 Sep 350 570 920 890 900 56 570 920 890 57 570 920 890 57 57 570 920 890 57 57 570 930 910 57 57 57 57 <t< td=""><td></td><td>Nov</td><td>360</td><td>500</td><td>860</td><td>880</td><td></td><td>Nov</td><td>350</td><td>470</td><td>820</td><td>860</td></t<>		Nov	360	500	860	880		Nov	350	470	820	860
Feb400480880840Feb32043075066Mar380470840830Mar31040072066Apr390470860830Apr31039070066May380460840850May29037066066Jun360460820860Jun27035062066Jul370480850890570920890570570920890Oct3705609309105057092089050570500910Nov3605208909105057092089050570500500500		Dec	390	500	890	880		Dec	350	460	810	800
Mar380470840830Mar31040072066Apr390470860830Apr31039070066May380460840850May29037066060Jun360460820860Jun270350620660Jun370480850890Jun270350620660Aug370470830900Jun270350620660Sep350570920890910Jun <th< td=""><td>2019</td><td>Jan</td><td>420</td><td>500</td><td>920</td><td>890</td><td>2022</td><td>Jan</td><td>320</td><td>420</td><td>740</td><td>710</td></th<>	2019	Jan	420	500	920	890	2022	Jan	320	420	740	710
Apr390470860830Apr31039070066May380460840850May290370660660Jun360460820860Jun270350620660Jul370480850890570920890570560930910Avg370560930910520890520890520520890500		Feb	400	480	880	840		Feb	320	430	750	690
May 380 460 840 850 May 290 370 660 66 Jun 360 460 820 860 Jun 270 350 620 66 Jul 370 480 850 890 Jun 270 350 620 66 Aug 370 470 830 900 Jun 270 350 620 66 Sep 350 570 920 890 910 Jun 270 Jun </td <td></td> <td>Mar</td> <td>380</td> <td>470</td> <td>840</td> <td>830</td> <td></td> <td>Mar</td> <td>310</td> <td>400</td> <td>720</td> <td>680</td>		Mar	380	470	840	830		Mar	310	400	720	680
Jun 360 460 820 860 Jun 270 350 620 60 Jul 370 480 850 890 60		Apr	390	470	860	830		Apr	310	390	700	660
Jul370480850890Aug370470830900Sep350570920890Oct370560930910Nov360520890		May	380	460	840	850		May	290	370	660	660
Aug370470830900Sep350570920890Oct370560930910Nov360520890910		Jun	360	460	820	860		Jun	270	350	620	660
Sep 350 570 920 890 Oct 370 560 930 910 Nov 360 520 890 910		Jul	370	480	850	890						
Oct 370 560 930 910 Nov 360 520 890 910		Aug	370	470	830	900						
Nov 360 520 890 910		Sep	350	570	920	890						
		Oct	370	560	930	910						
Dec 270 510 880 870		Nov	360	520	890	910						
		Dec	370	510	880	870						

¹Numbers are rounded independently to the nearest 10; hence, components may not sum to totals.