Registered Actively Seeking Work October 2015

Statistics Unit: www.gov.je/statistics





Summary

On 31 October 2015:

- on a seasonally adjusted¹ basis, the total number of people registered as actively seeking work (ASW) was²:
 - 50 lower than the previous month
 - 30 higher than the average for the preceding three months
 - 80 higher than a year earlier
- the **non-seasonally adjusted** ASW total was 1,520; this total is 40 lower than in the previous month and 90 higher than a year earlier
- 53% of people registered as ASW were female (800 individuals) and 47% were male (720 individuals)
- **long-term ASW** (registered for more than twelve months) accounted for around one in eight (13%) of the total ASW; the number of long-term ASW (190 individuals) was 10 fewer than the previous month (September 2015) and 40 fewer than twelve months earlier (October 2014); of these 190 individuals, 110 were engaged in some form of paid employment but were classified as <u>underemployed</u>

Introduction

Data on people registered as actively seeking work in Jersey is compiled and administered by the Social Security Department. The Statistics Unit independently analyses this anonymised data and publishes a monthly report.

When interpreting the numbers presented, it should be noted that there is no legal requirement for unemployed residents of Jersey to register as actively seeking work (ASW) with the Social Security Department. The numbers shown constitute an informative set of indicators demonstrating the level of individuals actively seeking work in the Island at a given point in time.

The internationally comparable unemployment rate (as defined by the International Labour Organisation, ILO) includes people who are registered and also those who are not registered as unemployed and seeking work. The ILO unemployment rate for Jersey is measured by the Annual Social Survey and the Census; in recent years, the ILO unemployment rate for Jersey has been:

- 4.7% in March 2011, measured by the 2011 Jersey Census; this unemployment rate corresponded to 2,570 people being unemployed and looking for work in March 2011
- 5.7% in June 2013, measured by the 2013 Jersey Annual Social Survey; this unemployment rate corresponded to 3,200 people being unemployed and looking for work in June 2013
- 4.6% in June 2014, measured by the 2014 Jersey Annual Social Survey; this unemployment rate corresponded to 2,800 people being unemployed and looking for work in June 2014

¹ Seasonal adjustment is a statistical technique, which enables examination of the underlying behaviour in a series of data by removing variations associated with the time of year, e.g. Christmas, Easter, academic year.

² ASW numbers presented in this report are rounded independently to the nearest 10.

Registered Actively Seeking Work

On 31 October 2015, 1,520 people were registered with the Social Security Department as actively seeking work (ASW). Almost four-fifths (78%) of individuals registered as ASW on this date (corresponding to 1,190 people) were receiving Income Support³.

Figure 1 shows the total number of people registered as ASW at the end of each month since October 2010 (a table of the monthly data is shown in <u>Appendix B</u>). The total number registered in October 2015 was 40 lower than in the previous month and 90 higher than twelve months earlier (October 2014).

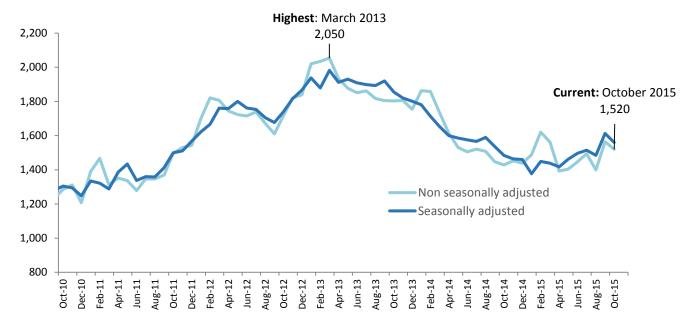


Figure 1 – Total number of individuals registered as ASW, October 2010 – October 2015

The seasonally adjusted series of the total registered as ASW, in which seasonal and calendar effects are removed, is also shown on Figure 1. From this perspective, the total number of people registered as ASW in Jersey in October 2015 was:

- 50 lower than the previous month, October 2015
- 30 higher than the mean for the preceding three-month period, July 2015 to September 2015
- 80 higher than a year earlier, October 2014

³ The total number of adults receiving Income Support and not working will be greater than this figure, which represents the number of people receiving Income Support who were registered as ASW on 31 October 2015.

Registered ASW by age and gender

On 31 October 2015, 53% of people registered as ASW were female (800 individuals), and 47% were male (720 individuals).

Figure 2 shows the numbers registered as ASW both by age group and gender for this most recent month.

60-64 55-59 50-54 45-49 40-44 35-39 30-34 **720** 800 25-29 **ASW ASW** 20-24 16-19 200 150 100 50 0 50 100 150 200

Figure 2 – Individuals registered as ASW by age and gender, October 2015

In respect of the breakdown of gender by age group:

- there were more males registered as ASW than females in both the youngest (16-24) and the oldest (55-64) age groups
- there were more females than males registered in all age groups ranging from ages 25 to 54
- the age group with the largest proportional gender difference was the 35-39 age group where the number of females registered as ASW (120 individuals) was double the number of males (60 individuals)

Figure 3 shows the numbers registered as ASW by age of individuals in each of the last six months, from May 2015 to October 2015.

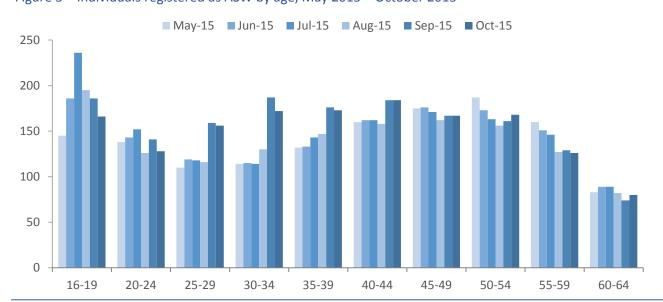


Figure 3 – Individuals registered as ASW by age, May 2015 – October 2015

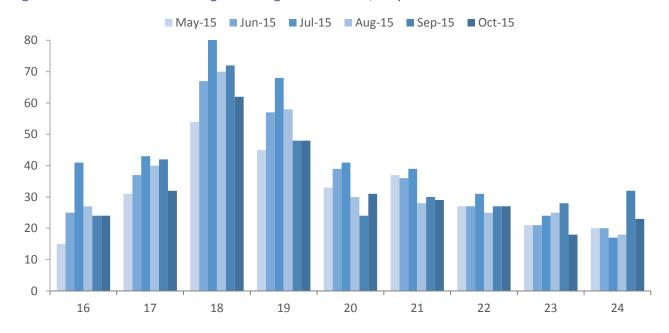
On 31 October 2015, almost a fifth (19%) of people registered as ASW were under 25 years of age (290 individuals); around one in nine (11%) of the total were teenagers, aged 16-19 years (170 individuals).

In the latest month:

- the 16-19 and 30-34 year old age groups both recorded decreases of around 20 individuals
- the 20-24 year old age group recorded a smaller decrease of around 10 individuals
- all other age groups were essentially unchanged (changes of less than 10 individuals compared with the previous month)

Figure 4 shows the age distribution for people below 25 years of age who were registered as ASW in the latest six months, from May 2015 to October 2015. Of those people registered as ASW at the end of October 2015, 100 were on the Advance to Work scheme.

Figure 4 – Individuals under the age of 25 registered as ASW, May 2015 - October 2015

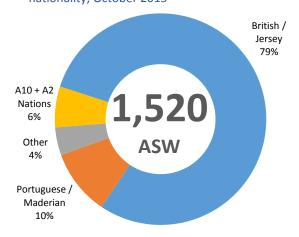


Registered ASW by Nationality

On 31 October 2015:

- almost four-fifths (79%) of people registered as ASW were of British/Jersey nationality⁴; there was a decrease of 20 such individuals compared with the previous month
- there were 150 individuals of Portuguese/Madeiran nationality registered as ASW (10% of total), a decrease of 10 compared with September 2015 and an increase of 20 compared with October 2014
- there were 100 individuals from the EU Accession (A10+A2) nations registered as ASW; essentially unchanged from the previous month

Figure 5 – Individuals registered as ASW by nationality, October 2015



⁴ Nationality recorded by the Social Security Department, for the purpose of registering as ASW, is self-reported.

Registered ASW duration

Over half (53%) of all people registered as ASW on 31 October 2015 had been registered for three months or less - see Figure 6.

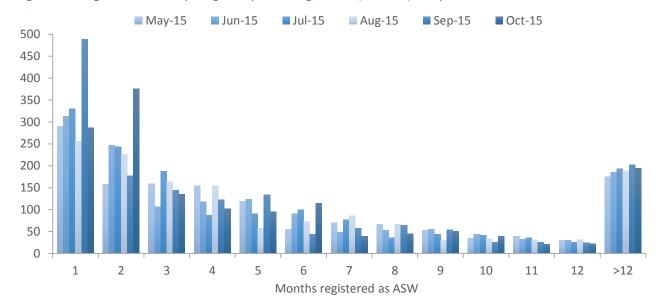


Figure 6 – Registered ASW by length of period registered (months), May 2015 - October 2015

The number of new registrations in October 2015 (290 people) was 200 less than that recorded in the previous month (September 2015) and 30 less than a year earlier (October 2014). It should be noted that a change in the income support criteria in September did have an impact on that month's registration numbers (see <u>Appendix A</u> for more details).

Long-term Registered ASW

On 31 October 2015, there were 190 people who had been registered as ASW for more than twelve months, accounting for around one in eight (13%) of the total ASW. The latest number of long-term ASW was 10 lower than the previous month (September 2015) and 40 lower than twelve months earlier (October 2014).

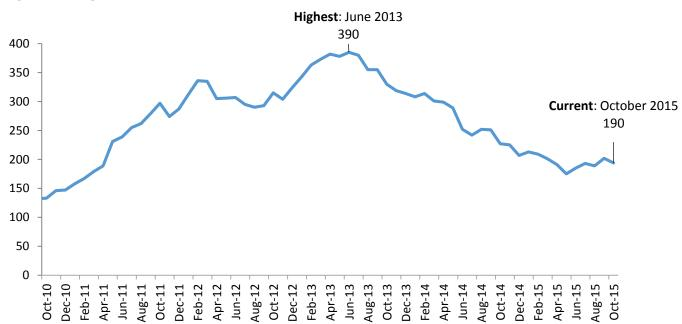


Figure 7 – Long-term ASW, October 2010 – October 2015

Of the 190 individuals that were registered as ASW for more than twelve months, 110 were engaged in some form of paid employment but were classified as <u>under</u>employed⁵.

⁵ See <u>ASW registered underemployment</u> – page 7 of this report

Figure 8 shows the age distribution of the long-term ASW in October 2014 and October 2015.

45 40 Oct-14 Oct-15 35 30 25 20 15 10 5 0 16-19 20-24 25-29 30-34 35-39 40-44 45-49 50-54 55-59 60-64

Figure 8 – Long-term ASW by age, October 2014 and October 2015

The 45-49 age groups recorded 20 fewer individuals than twelve months earlier, whilst the 20-24, and 50-54 age groups each recorded 10 fewer individuals registered as long term ASW.

All other age groups were essentially unchanged (changes of less than 10 individuals compared with twelve months earlier).

Industry

Individuals working in some industries of the economy, notably in the Finance sector, often seek employment through private agencies and do not register with the Social Security Department. Such industries will therefore tend to be under-represented in the ASW numbers.

The last industry of employment was recorded for around nine out of ten people registered as ASW on 31 October 2015:

- almost a quarter (23%) were previously employed in 'Retail and Wholesale, Motor repairs and sales'
- a sixth (16%) were previously employed in 'Miscellaneous professional & domestic services'
- 15% were previously employed in 'Hotels, restaurants, pubs and clubs'
- 13% were previously employed in 'Banking, Miscellaneous Insurance, Finance and Business'

Registered ASW underemployment

Individuals who are working fewer hours than they would like or who would like to change their current working situation are classified as <u>under</u>employed. The International Labour Organisation (ILO) provides two definitions of underemployment⁶:

- time related underemployed, which is due to insufficient hours of work
- *inadequate employment situations*, which are due to other limitations in the labour market, which limit the capacities and well-being of workers

In Jersey, individuals who are in receipt of Income Support are required to work at least 35 hours per week, unless exempt from full-time work. Those who do not meet this requirement must register as Actively Seeking Work. The total ASW figure therefore includes individuals who are working less than the 35 hours per week required under the terms of Income Support. The number of ASW underemployed also includes individuals who are on the Foundations programme and engaged in paid work of 32 hours per week. In October 2015 there were 50 such individuals. Both sets of individuals will simultaneously be working and actively seeking work. They are classified as underemployed under the ILO definition of time related underemployment.

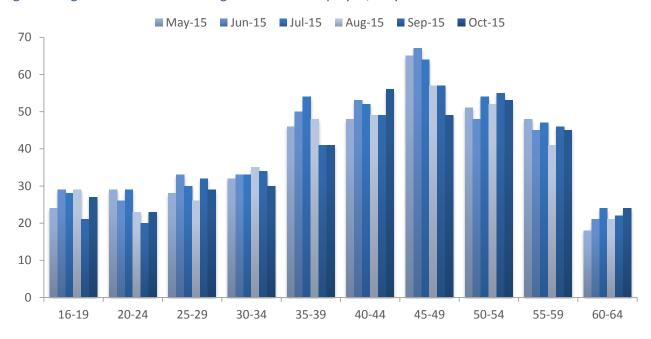
In October 2015, a quarter (25%) of all people registered as ASW were underemployed; the numbers of such individuals in each of the last twelve months are shown in Table 1.

Table 1 – Number of ASW registered underemployed, October 2014 – October 2015

| | Oct 14 | Nov 14 | Dec 14 | Jan 15 | Feb 15 | Mar 15 | Apr 15 | May 15 | Jun 15 | Jul 15 | Aug 15 | Sep 15 | Oct 15 |
|-------------------------|-----------|-----------|-----------|-----------|-----------|-----------|-----------|-----------|-----------|-----------|-----------|-----------|-----------|
| Individuals | 370 | 390 | 410 | 390 | 410 | 420 | 410 | 390 | 410 | 420 | 380 | 380 | 380 |
| Percentage of total ASW | 26% | 27% | 28% | 26% | 25% | 27% | 29% | 28% | 28% | 28% | 27% | 24% | 25% |

Figure 9 shows the age distribution of people registered as ASW underemployed; nearly half (45%) were aged 45 years or over.

Figure 9 - Age distribution of ASW registered underemployed, May 2015 – October 2015



Of those people who were registered as ASW underemployed in October 2015: over three-fifths (63%) were female, almost three in ten (29%) had been actively seeking work for more than a year and 88% were claiming Income Support.

⁶ International Labour Organisation: *Resolution concerning the measurement of underemployment and inadequate employment situations.*

Notes

The number of people registered as ASW includes people who are on the Advance to Work, Advance Plus and Work Right schemes. The ASW total will also include individuals who are working fewer than the 35 hours per week required under the terms of Income Support; such individuals will simultaneously be working and registered as actively seeking work.

When placing the figures contained in this report in a longer-term historical context it should be recognised that there have been significant changes in the criteria relating to registered ASW in Jersey in recent years. In particular, the introduction of Income Support in 2008 led to greater numbers of individuals who were actively seeking work being included in the registered figures.

People who are registered as actively seeking work receive the support of one of the government employment schemes, which come under the administration of Back to Work:

- Advance to Work for jobseekers aged 16 24 years
- Advance Plus for jobseekers aged 20 65 years with an industry-specific interest
- Work Right for jobseekers with barriers to employment or who have been registered as ASW for 52 weeks or longer
- Work Zone for registered jobseekers who are closer to employment
- Ready for Work for newly registered jobseekers or jobseekers without a dedicated advisor

In addition to the above, some individuals registered as ASW will be assisted by the Jersey Employment Trust (JET), a registered charity whose role is to assist people with a disability to prepare, find and maintain employment. On 31 October 2015 there were 90 such individuals being assisted by JET.

As well as the development and expansion of the above schemes, Back to Work is responsible for:

- the Employment Incentive
- a dedicated Back To Work Recruitment Team
- industry and employer specific initiatives

The aim of Back to Work is to increase access to job opportunities for locally qualified people who are registered as actively seeking work by supporting jobseekers and building a partnership with employers to provide sustainable job opportunities.

Statistics Unit 9 November 2015

Appendix A

Changes in ASW Recording / Income Support Criteria

Whilst there is no legal requirement for unemployed residents of Jersey to register as actively seeking work (ASW) with the Social Security Department, there are certain requirements to register for those in receipt of income support payments. Changes to these requirements as well as certain administrative changes within Social Security can result in changes in the total number of people being considered as ASW. The most recent such changes are as follows:

| Date of Change | Description | Approximate Impact |
|----------------|--|----------------------|
| September 2015 | Change in the Income Support criterion relating to parents with young children of school or nursery age. Prior to 1 September 2015 parents on income support, who were responsible for a child, had no job seeking requirements until the child turned 5 years of age, and therefore were not required to be registered as Actively Seeking Work. | + 220 registered ASW |
| | From 1 September 2015 parents where the youngest child on their income support claim is turning 5 years of age in the current academic year are now classified as jobseekers and are required to seek 25 hours of work per week — this resulted in approximately 80 additional individuals registered as ASW. | |
| | In addition, parents where the youngest child on their income support claim is turning 4 years of age in the current academic year are also now classified as jobseekers and are required to seek 15 hours of work per week – this resulted in approximately 140 additional individuals registered as ASW. | |
| May 2015 | Change of classification for certain self-employed individuals who are seeking further employment. This administrative change involved the reclassification of 70 such individuals who are now recorded as ASW. | + 70 registered ASW |
| February 2015 | The threshold for the cumulative Long Term Incapacity Allowance (LTIA) percentage rate was increased from 35% to 40%. As any individuals below this threshold, in receipt of an Income Support claim, are required to register as ASW, the raising of the LTIA threshold resulted in an additional 90 individuals being registered as ASW at the end of February 2015 compared with the previous month. | + 90 registered ASW |
| April 2014 | April 2014 – Prior to this point, the end-of-month ASW figures published by the Statistics Unit were based on data compiled by the Social Security Department on (or around) the 15th of the following month. From the April 2014 report onwards the end-of-month figures published are based on data compiled on (or around) the 1st of the following month. Moving the data compilation date forward by two weeks introduced a small upward systematic shift (of approximately 20 individuals) in the number of people classified as ASW at each end-of-month. | + 20 registered ASW |

Appendix BNumber of individuals registered as ASW, Jan 2010 – October 2015⁷

| | _ | Male | Female | Total | Seasonally adjusted total | | _ | Male | Female | Total | Seasonally adjusted total |
|------|-----|-------|--------|-------|---------------------------|------|---------|-------|--------|-------|---------------------------|
| 2010 | Jan | 770 | 440 | 1,200 | 1,150 | | Dec | 1,100 | 740 | 1,840 | 1,870 |
| | Feb | 810 | 510 | 1,320 | 1,180 | 2013 | Jan | 1,210 | 810 | 2,020 | 1,940 |
| | Mar | 720 | 450 | 1,170 | 1,130 | | Feb | 1,210 | 820 | 2,030 | 1,880 |
| | Apr | 710 | 430 | 1,140 | 1,180 | | Mar | 1,230 | 820 | 2,050 | 1,980 |
| | May | 670 | 390 | 1,060 | 1,150 | | Apr | 1,140 | 800 | 1,930 | 1,910 |
| | Jun | 690 | 420 | 1,110 | 1,130 | | May | 1,080 | 800 | 1,880 | 1,930 |
| | Jul | 760 | 490 | 1,240 | 1,250 | | Jun | 1,040 | 810 | 1,850 | 1,910 |
| | Aug | 810 | 490 | 1,290 | 1,300 | | Jul | 1,030 | 840 | 1,860 | 1,900 |
| | Sep | 770 | 460 | 1,230 | 1,280 | | Aug | 990 | 820 | 1,820 | 1,890 |
| | Oct | 840 | 450 | 1,290 | 1,300 | | Sept | 1,000 | 800 | 1,810 | 1,920 |
| | Nov | 870 | 440 | 1,310 | 1,290 | | Oct | 1,040 | 770 | 1,800 | 1,860 |
| | Dec | 800 | 410 | 1,210 | 1,250 | | Nov | 1,060 | 750 | 1,810 | 1,820 |
| 2011 | Jan | 910 | 480 | 1,390 | 1,330 | | Dec | 1,030 | 720 | 1,750 | 1,800 |
| | Feb | 960 | 510 | 1,470 | 1,320 | 2014 | Jan | 1,090 | 770 | 1,860 | 1,780 |
| | Mar | 850 | 460 | 1,310 | 1,290 | | Feb | 1,080 | 780 | 1,860 | 1,710 |
| | Apr | 870 | 490 | 1,350 | 1,390 | | Mar | 980 | 760 | 1,730 | 1,650 |
| | May | 820 | 520 | 1,340 | 1,430 | | (c) Apr | 900 | 720 | 1,610 | 1,600 |
| | Jun | 780 | 500 | 1,280 | 1,340 | | May | 840 | 700 | 1,530 | 1,590 |
| | Jul | 800 | 550 | 1,350 | 1,360 | | Jun | 790 | 710 | 1,510 | 1,580 |
| | Aug | 820 | 530 | 1,350 | 1,360 | | Jul | 780 | 740 | 1,520 | 1,570 |
| | Sep | 850 | 520 | 1,370 | 1,410 | | Aug | 780 | 720 | 1,510 | 1,580 |
| | Oct | 920 | 570 | 1,500 | 1,500 | | Sep | 750 | 700 | 1,450 | 1,540 |
| | Nov | 960 | 580 | 1,530 | 1,510 | | Oct | 760 | 670 | 1,430 | 1,480 |
| | Dec | 960 | 580 | 1,540 | 1,570 | | Nov | 780 | 680 | 1,450 | 1,460 |
| 2012 | Jan | 1,050 | 650 | 1,700 | 1,620 | | Dec | 760 | 680 | 1,440 | 1,460 |
| | Feb | 1,130 | 690 | 1,820 | 1,670 | 2015 | Jan | 790 | 700 | 1,490 | 1,380 |
| | Mar | 1,100 | 700 | 1,810 | 1,760 | | (c) Feb | 870 | 760 | 1,620 | 1,450 |
| | Apr | 1,060 | 680 | 1,740 | 1,760 | | Mar | 820 | 740 | 1,560 | 1,440 |
| | May | 1,040 | 680 | 1,720 | 1,800 | | Apr | 710 | 680 | 1,390 | 1,420 |
| | Jun | 1,020 | 700 | 1,720 | 1,760 | | (c) May | 730 | 670 | 1,400 | 1,460 |
| | Jul | 1,020 | 720 | 1,740 | 1,750 | | Jun | 730 | 720 | 1,450 | 1,500 |
| | Aug | 1,020 | 650 | 1,670 | 1,710 | | Jul | 770 | 720 | 1,490 | 1,510 |
| | Sep | 970 | 650 | 1,610 | 1,680 | | Aug | 710 | 690 | 1,400 | 1,480 |
| | Oct | 1,020 | 700 | 1,720 | 1,740 | | (c) Sep | 720 | 840 | 1,560 | 1,610 |
| | Nov | 1,090 | 730 | 1,820 | 1,820 | | Oct | 720 | 800 | 1,520 | 1,560 |

 $^{^{7}}$ Numbers are rounded independently to the nearest 10; hence, components may not sum to totals.

⁽c) Change in ASW Recording / Income Support Criteria - see Appendix A for more details