

Quarter 2 - 2018

Business Licensing: <u>businesslicensing@gov.je</u>

Housing Control: populationoffice@gov.je

Business Licensing Figures

Additional Staffing Applications Received and Granted - Q2 2018

	Registered Permanent		All Registered (Permanent, Seasonal, Contract)		Licensed	
Industry Sector	Received	Granted	Received	Granted	Received	Granted
Agriculture and fishing	11	45%	18	67%	0	N/A
Manufacturing	2	0%	2	0%	1	100%
Construction and quarrying	73	97%	74	97%	28	100%
Electricity gas and water supply	0	N/A	0	N/A	0	N/A
Wholesale and retail trades	24	42%	41	61%	2	100%
Hotels, restaurants & bars	36	56%	94	81%	1	100%
Transport, storage and communication	6	83%	6	83%	1	0%
Computer and related activities	5	100%	5	100%	5	100%
Financial and legal activities	12	100%	12	100%	13	100%
Real estate and other business activities	13	54%	13	54%	12	83%
Education, health and other services	43	16%	49	20%	9	100%
Public Sector	0	N/A	0	N/A	14	100%
Total Overall Granted	225	63% 142	314	71% 224	86	97% 83

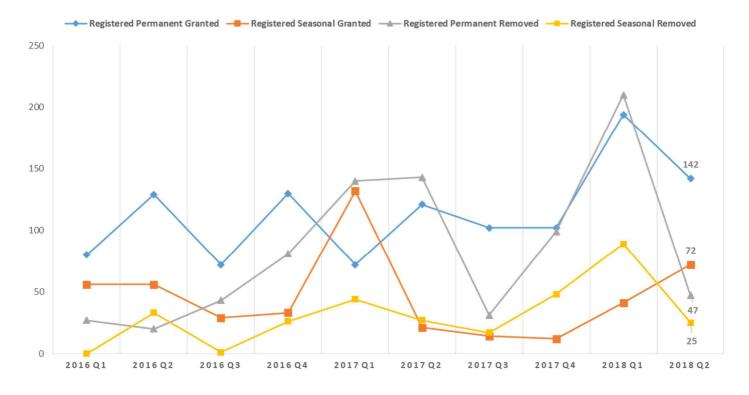
Average Turnaround Times of Applications in Q2 2018



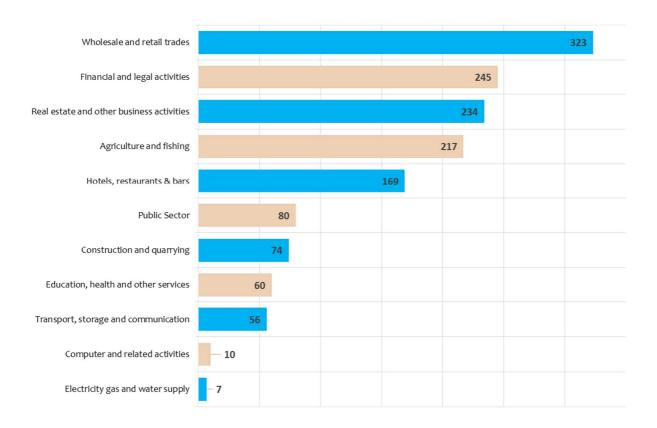
Registered Permissions Granted and Removed

The below line-graph shows:

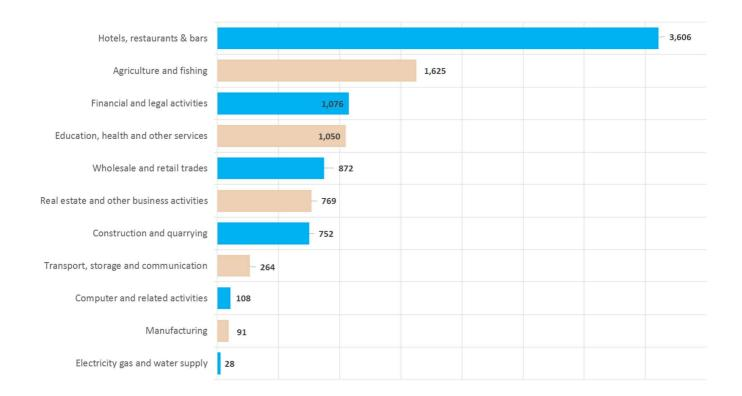
- the total number of permanent and seasonal registered permissions that have been granted per quarter since the 1st January 2016
- the total number of permanent and seasonal registered permissions that have been removed from businesses per quarter since the 1st January 2016.



Total Registered permissions removed by sector since 1st January 2016



Total Registered permissions held per sector as of 30th June 2018

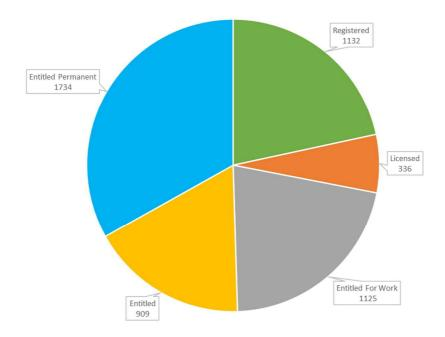


Total Licensed permissions held per sector as of 30th June 2018

Financial and legal activities			1,320
Education, health and other services		1,0	000
Real estate and other business activities	- 193		
Transport, storage and communication	- 117		
Construction and quarrying	- 105		
Wholesale and retail trades	- 84		
Computer and related activities	83		
Hotels, restaurants & bars	~ 30		
Electricity gas and water supply	15		
Manufacturing	13		
Agriculture and fishing	6		



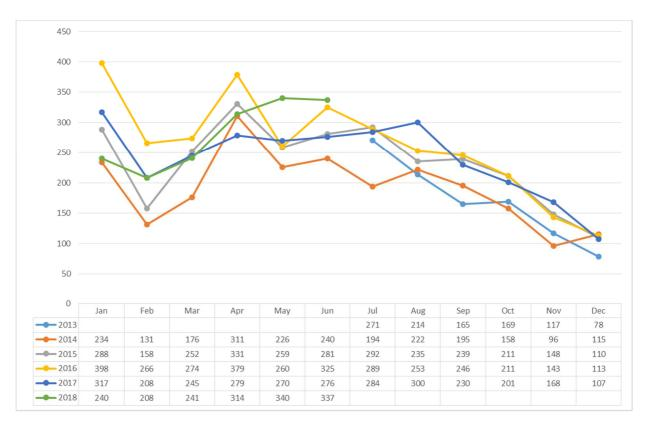
Registration Cards issued in Q2 2018



New Registrations

The below line graph shows the total number of newly registered individuals who have obtained registration cards since the introduction of the Control of Housing and Work Law (2012).

Figures do not include individuals who are Jersey Born or individuals under the age of 18 who are already resident but newly registering. Figures also only account for individuals who have been issued with a Registration Card



Registration cards issued from the 1st April - 30th June 2018 broken down by nationality

Nationality	Number of Individuals
British (Jersey Born in brackets)	3026 (1161)
Portuguese	769
Polish	455
Romanian	257
Irish	105
French	74
South African	46
Indian	37
Bulgarian	35
Latvian	31
Thai	25
Zimbabwean	25
Spanish	22
Hungarian	19
Dutch	19
Filipino	19
Italian	18
Kenyan	14
Swedish	13
German	13
American	11
Other Nationalities	203

Total 5236

Summary of employment status:

Employment Status	Definition	Employment
Entitled	Someone who has lived in Jersey for 10 years or who is granted this status on hardship or on social or econom- ic grounds	Someone who can work anywhere
Entitled for work only	Someone who has lived in Jersey continuously for the last 5 years, or is the spouse or civil partner of some- one who is Entitled, Licensed, or Entitled for Work Only	Someone who can work anywhere
Licensed	Someone who is an 'Essential Employee' engaged by a specific business with permission to engage such a person	Employer needs permission to employ a 'licensed' person
Registered	Someone who does not qualify under the above cate- gories	Employer needs permissions to employ a 'registered' person