

Quarter 1 - 2018

Business Licensing: <u>businesslicensing@gov.je</u>

Housing Control: populationoffice@gov.je

Business Licensing Figures

Additional Staffing Applications Received and Granted - Q1 2018

	Registered Permanent		All Registered (Permanent, Seasonal, Contract)		Licensed	
Industry Sector	Received	Granted	Received	Granted	Received	Granted
Agriculture and fishing	32	88%	38	89%	0	N/A
Manufacturing	9	44%	10	50%	1	100%
Construction and quarrying	54	85%	57	81%	6	83%
Electricity gas and water supply	0	N/A	0	N/A	1	100%
Wholesale and retail trades	28	93%	29	93%	2	100%
Hotels, restaurants & bars	38	87%	42	88%	1	100%
Transport, storage and communication	4	75%	10	90%	0	N/A
Computer and related activities	1	100%	1	100%	15	100%
Financial and legal activities	12	92%	18	94%	32	88%
Real estate and other business activities	14	57%	30	63%	9	78%
Education, health and other services	44	77%	64	84%	19	74%
Public Sector	0	N/A	0	N/A	19	100%
Total Overall Granted	236	82% 194	299	83% 249	105	89% 93

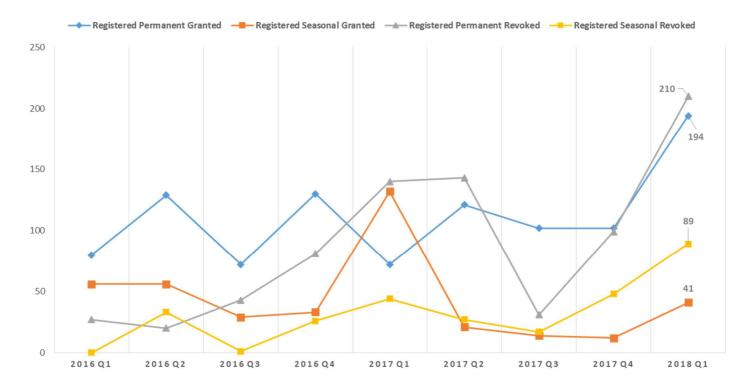
Average Turnaround Times of Applications in Q1 2018



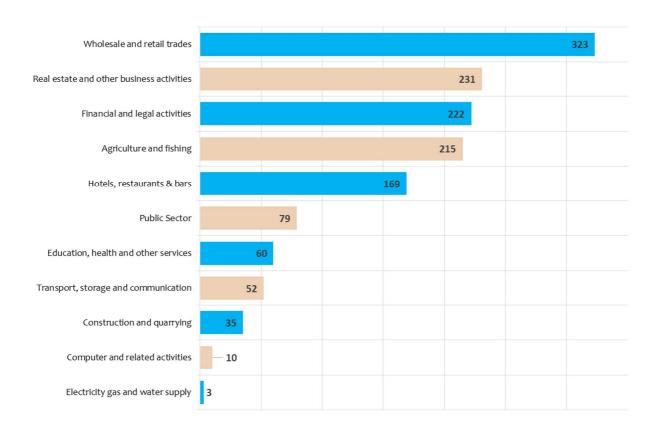
Registered Permissions Granted and Revoked

The below line-graph shows:

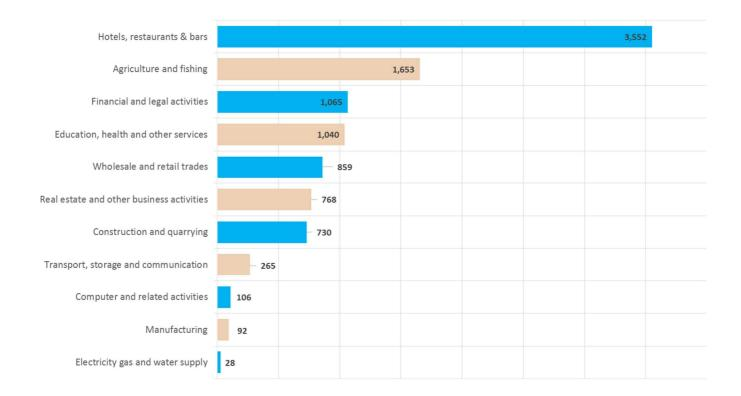
- the total number of permanent and seasonal registered permissions that have been granted per quarter since the 1st January 2016
- the total number of permanent and seasonal registered permissions that have been revoked from businesses per quarter since the 1st January 2016.



Total Registered Permissions Revoked broken down by Sector



Total Registered permissions held per sector as of 31st March 2018

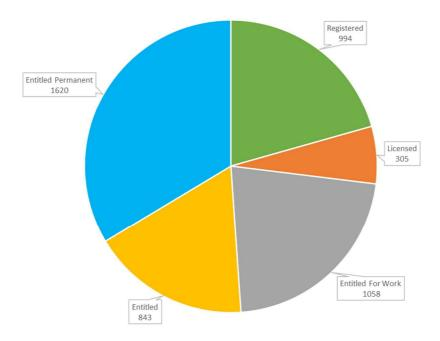


Total Licensed permissions held per sector as of 31st March 2018

Financial and legal activities				1,306
Education, health and other services			977	
Real estate and other business activities	192			
Transport, storage and communication	112			
Computer and related activities	- 82			
Wholesale and retail trades	- 82			
Construction and quarrying	- 76			
Hotels, restaurants & bars	- 29			
Electricity gas and water supply	15			
Manufacturing	12			
Agriculture and fishing	6			



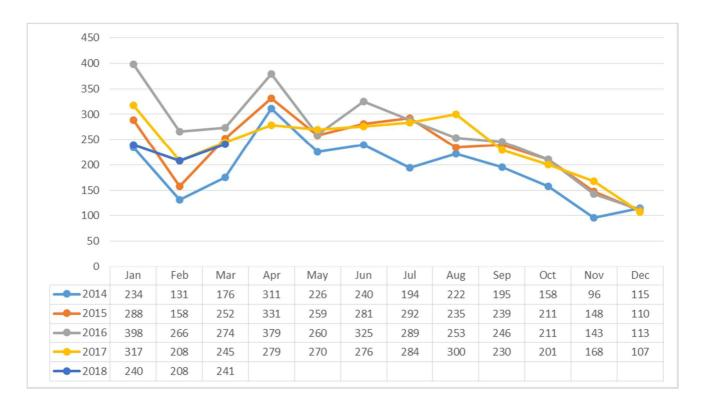
Registration Cards issued in Q1 2018



New Registrations

The below line graph shows the total number of newly registered individuals who have obtained registration cards since the introduction of the Control of Housing and Work Law (2012).

Figures do not include individuals who are Jersey Born or individuals under the age of 18 who are already resident but newly registering. Figures also only account for individuals who have been issued with a Registration Card



Registration cards issued from the 1st January - 31st March 2018 broken down by nationality

Nationality	Number of Individuals
British (Jersey Born in Brackets)	2763 (1096)
Portuguese	725
Polish	373
Romanian	334
Irish	98
South African	50
French	34
Filipino	32
Zimbabwean	31
Indian	28
Bulgarian	25
German	21
Thai	20
Hungarian	20
Spanish	19
Italian	18
Latvian	16
Australian	14
Canadian	11
Other Nationalities	188
Total	4820

Summary of employment status:

Employment Status	Definition	Employment
Entitled	Someone who has lived in Jersey for 10 years or who is granted this status on hardship or on social or econom- ic grounds	Someone who can work anywhere
Entitled for work only	Someone who has lived in Jersey continuously for the last 5 years, or is the spouse or civil partner of some- one who is Entitled, Licensed, or Entitled for Work Only	Someone who can work anywhere
Licensed	Someone who is an 'Essential Employee' engaged by a specific business with permission to engage such a person	Employer needs permission to employ a 'licensed' person
Registered	Someone who does not qualify under the above cate- gories	Employer needs permissions to employ a 'registered' person