

Quarter 3 - 2017

Business Licensing: <u>businesslicensing@gov.je</u>

Housing Control: populationoffice@gov.je

Business Licensing Figures

Additional Staffing Applications Received and Granted - Q3 2017

	Registered Permanent		All Registered (Permanent, Seasonal, Contract)		Licensed	
Industry Sector	Received	Granted	Received	Granted	Received	Granted
Agriculture and fishing	7	0%	7	0%	0	N/A
Manufacturing	1	100%	1	100%	0	N/A
Construction and quarrying	51	69%	51	69%	8	100%
Electricity gas and water supply	0	N/A	0	N/A	1	0%
Wholesale and retail trades	12	17%	18	11%	7	29%
Hotels, restaurants & bars	38	47%	55	58%	2	100%
Transport, storage and communication	6	0%	6	0%	0	N/A
Computer and related activities	3	100%	5	100%	2	100%
Financial and legal activities	31	87%	32	88%	47	94%
Real estate and other business activities	26	15%	116	16%	10	100%
Education, health and other services	39	31%	43	35%	16	50%
Public Sector	0	N/A	0	N/A	15	100%
Total	214	48%	334	41%	108	84%
Overall Granted		102		137		91

Average Turnaround Times of Applications in Q3 2017



Population Office - Quarterly Statistics - Q3 2017



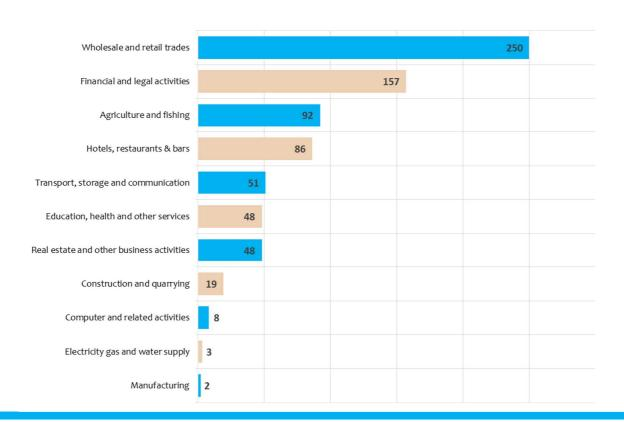
Registered Permissions Granted and Revoked

The below line-graph shows:

- the total number of permanent and seasonal registered permissions that have been granted per quarter since the 1st
 January 2016
- the total number of permanent and seasonal registered permissions that have been revoked from businesses per quarter since the 1st January 2016.



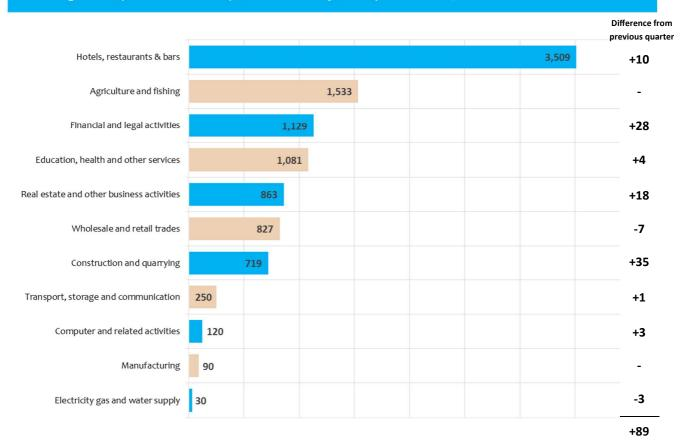
Total Registered Permissions Revoked broken down by Sector since January 2016



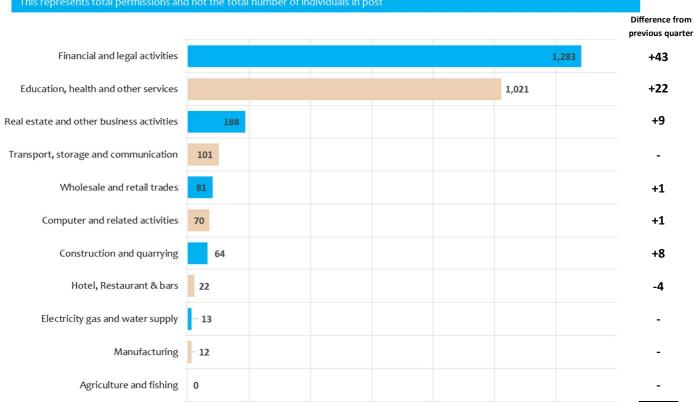
Population Office - Quarterly Statistics - Q3 2017



Total Registered permissions held per sector as of 30th September 2017



Total Licensed permissions held per sector as of 30th September 2017.

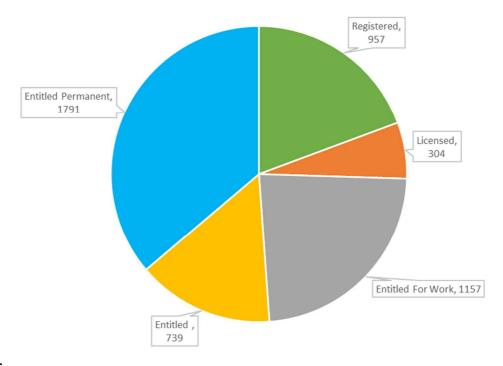


+80



Housing Control Figures

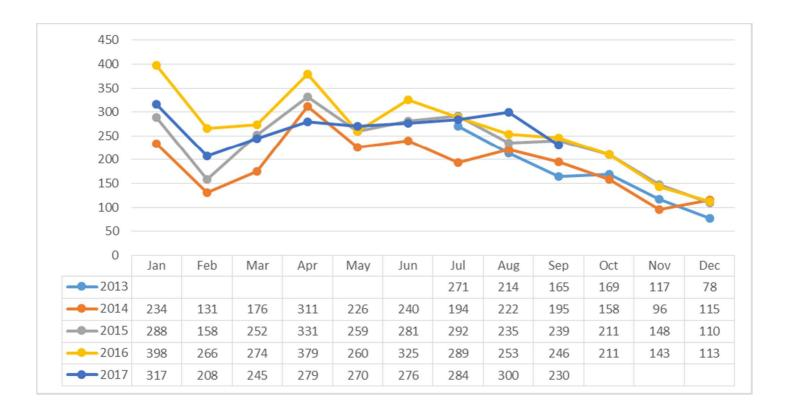
Registration Cards issued in Q3 2017



New Registrations

The below line graph shows the total number of newly registered individuals who have obtained registration cards since the introduction of the Control of Housing and Work Law (2012).

Figures do not include individuals who are Jersey Born or individuals under the age of 18 who are already resident but newly registering. Figures also only account for individuals who have been issued with a Registration Card



Population Office - Quarterly Statistics - Q3 2017



Registration cards issued from the 1st July 2017—30th September 2017 broken down by nationality

Nationality	Number of Individuals
British (Jersey Born in brackets)	3225 (1402)
Portuguese	641
Polish	322
Romanian	152
Irish	104
French	78
South African	47
Indian	39
Latvian	31
Zimbabwean	19
Bulgarian	18
Australian	17
Canadian	17
Hungarian	16
Filipino	15
Italian	14
Spanish	14
Kenyan	12
German	11
Thai	10
Other Nationalities	146

|--|

Summary of employment status:

Employment Status	Definition	Employment		
Someone who has lived in Jersey for 10 years or who is granted this status on hardship or on social or economic grounds		Someone who can work anywhere		
Entitled for work only	Someone who has lived in Jersey continuously for the last 5 years, or is the spouse or civil partner of someone who is Entitled, Licensed, or Entitled for Work Only	Someone who can work anywhere		
Licensed	Someone who is an 'Essential Employee' engaged by a specific business with permission to engage such a person	Employer needs permission to employ a 'licensed' person		
Registered	Someone who does not qualify under the above categories	Employer needs permissions to employ a 'registered' person		