Registered Actively Seeking Work May 2013



Statistics Unit: www.gov.je/statistics

Summary

On 31 May 2013:

- on a <u>seasonally adjusted</u>¹ basis, the total number of people registered as actively seeking work (ASW) in Jersey was²:
 - 20 higher than a month earlier, in April 2013;
 - at a similar level to the average for the preceding three months;
- the non-seasonally adjusted ASW total was 1,880; this latest monthly total is:
 - 50 lower than a month earlier, in April 2013;
 - 160 higher than a year earlier (May 2012) and more than double that of four years ago (May 2009)³;
- long-term registered ASW (registered for more than twelve months) accounted for a fifth of total ASW and remained at the highest level recorded;
- 250 **teenagers aged 16-19 years** were registered as ASW, a similar level to that seen in the previous month; 110 teenagers were on the Advance to Work scheme.

Introduction

Data on people registered as actively seeking work in Jersey is compiled and administered by the Social Security Department. The Statistics Unit independently analyses this anonymised data and publishes a monthly report.

When interpreting the numbers presented, it should be kept in mind that there is no legal requirement for all unemployed residents of Jersey to register as actively seeking work (ASW) with the Social Security Department. The numbers shown constitute an informative set of indicators of the level and characteristics of individuals actively seeking work in the Island at the specified point in time.

The internationally comparable unemployment rate (as defined by the International Labour Organisation, ILO) is measured for Jersey through the Annual Social Survey or the Census. The ILO unemployment rate on 27 March 2011, measured by the 2011 Census, was 4.7%; this rate corresponds to 2,570 people being unemployed at that point in time.

The numbers of people registered as ASW include people who are on the Advance to Work, Advance Plus and Workwise schemes (see Note 1). The ASW figure will also include individuals who are working less than the 35 hours a week required under the terms of Income support; such individuals will be working and actively seeking working simultaneously.

¹ Seasonal adjustment is a statistical technique which enables examination of the underlying behaviour in a series of data by removing variations associated with the time of year, e.g. Christmas, Easter, academic year.

ASW numbers presented in this report are rounded independently to the nearest 10.

³ When placing the figures contained in this report in a historical context, it should be recognised that there have been significant changes in the criteria relating to registered ASW in Jersey in recent years. In particular, the introduction of Income Support in 2008 has led to a higher proportion of individuals who were actively seeking work being included in the registered figures.

Registered Actively Seeking Work

On 31 May 2013, 1,880 people were registered with the Social Security Department as actively seeking work (ASW). Almost three-quarters (74%) of people registered as ASW on this date (1,390 individuals) were receiving Income Support⁴.

Figure 1 shows the total number of people registered as ASW at the end of each month since January 2009 (monthly data are shown in Appendix Table A1). The total number registered in May 2013 was 50 lower than a month earlier (April 2013), 160 higher than a year earlier (May 2012) and more than double that of four years earlier (May 2009).

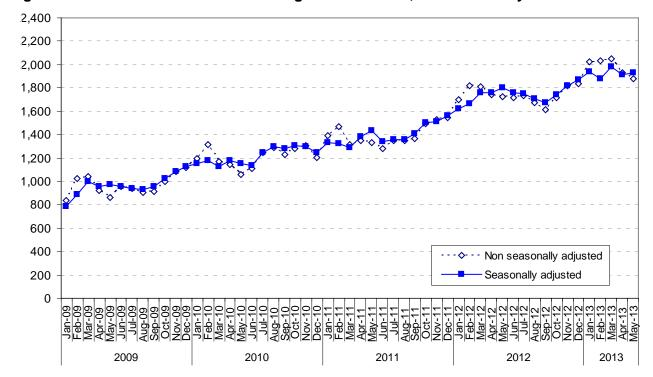


Figure 1 – Total number of individuals registered as ASW, Jan 2009 – May 2013

The seasonally adjusted series of the total registered as ASW, in which seasonal and calendar effects are removed, is also shown on Figure 1. From this perspective, the total number of people registered as ASW in Jersey in May 2013 was:

- 20 greater than a month earlier, in April 2013;
- at a similar level to the mean for the preceding three-month period, February to April 2013.

Registered ASW by age

On 31 May 2013, more than a quarter (26%) of all people registered as ASW were under the age of 25 years; around one in eight (13%) of the total were teenagers aged 16-19 years.

Figure 2 shows the numbers registered as ASW by age of individuals for the last five months, from January 2013 to May 2013.

In the latest month, all age groups below 45 years recorded small decreases (of 10 or fewer) compared with the previous month; in contrast, most age groups over 45 years recorded small increases.

⁴ The total number of adults receiving Income Support and not working will be greater than this figure, which represents the number of people receiving Income Support who were registered as ASW on 30 April 2013.

350 ☑Jan-13 300 ■Feb-13 ■Mar-13 ■Apr-13 250 ■May-13 200 150 100 50 0 30-34 35-39 50-54 16-19 20-24 25-29 40-44 45-49 55-59

Figure 2 – Individuals registered as ASW by age, Jan 2013 – May 2013

Figure 3 shows the age distribution for people under 25 years of age who were registered as ASW in the latest five months, from January 2013 to May 2013. As in previous recent months, the greatest numbers of people registered as ASW at the end of May 2013 were for ages 18 and 19 years⁵.

Of the 250 teenagers (aged 16-19 years) who were registered as ASW at the end of May 2013, 110 were on the Advance to Work scheme.

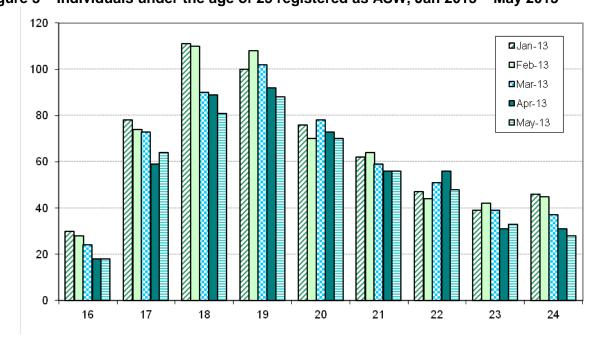


Figure 3 – Individuals under the age of 25 registered as ASW, Jan 2013 – May 2013

⁵ It should be acknowledged that a change to the Income Support criteria in September 2011 meant that individuals aged 16-18 who do not live in an Income Support household no longer receive the adult component of Income Support in their own right and as a result are not required to register as ASW.

Duration as ASW

More than a third (35%) of all people registered as ASW on 31 May 2013 had been registered for three months or less - see Figure 4.

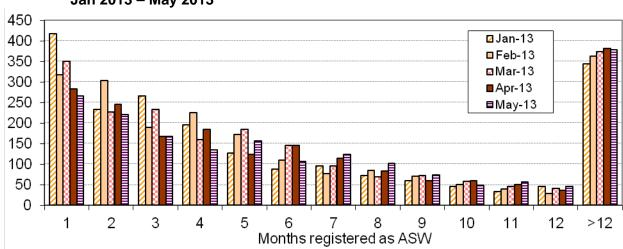


Figure 4 – Registered ASW by length of period registered (months⁶), Jan 2013 - May 2013

270 people had registered as ASW in the latest month, about 10 fewer than in April 2013. The latest number of new registrants was 20 fewer than in the corresponding month of the previous year, May 2012, and 60 greater than in May 2011.

Long-term ASW

On 31 May 2013, there were 380 people who had been registered as ASW for more than twelve months. This latest number of long-term ASW is similar to that of a month earlier, April 2013, which had recorded the highest level seen to date (see Figure 5).

Long-term ASW accounted for a fifth (20%) of the latest ASW total.

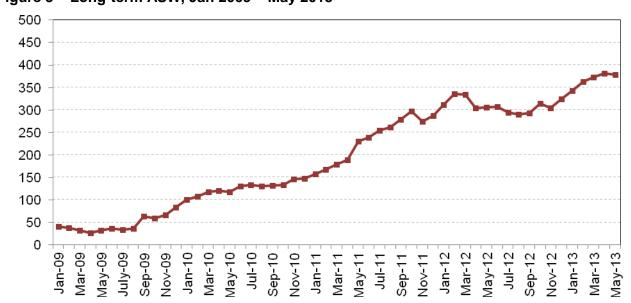


Figure 5 - Long-term ASW, Jan 2009 - May 2013

⁶ The ASW figures from June 2012 include a revision to the calculation of the length of time for which an individual has been registered as ASW. Previously, the duration had been calculated using the number of weeks an individual had been registered as ASW, whereas from June 2012 the calculation of duration is based on calendar months.

Figure 6 shows the age distribution of the long-term ASW in May 2013.

100 90 80 70 60 50 40 30 20 10

Figure 6 – Long-term ASW by age, May 2013

16-19

20-24

25-29

30-34

In May 2013 there were 70 people under 25 years of age who had been registered as ASW for more than a year, accounting for almost a fifth of the total number of long-term ASW.

35-39

40-44

45-49

50-54

55-59

60-64

People aged 45 years or above accounted for almost half of the total number of long-term ASW in May 2013.

Industry

Individuals working in some industries of the economy, notably in the Finance sector, often seek employment through private agencies and do not register with the Social Security Department. Such industries will, therefore, tend to be under-represented in the ASW numbers.

The last industry of employment was recorded for almost nine out of ten people registered as ASW in May 2013:

- around one in five were previously employed in 'Miscellaneous professional and domestic services' (21%) or in 'Retail and Wholesale, Motor repairs and sales' (19%);
- around one in seven were previously employed in 'Construction and allied trades' (14%);
- around one in ten were employed in 'Hotels, restaurants, pubs and clubs' (10%).

Notes

1. The Advance to Work scheme provides 16 to 19 year olds who have left school or college with a relevant work placement and training. Advance Plus provides 20 to 65 year olds with a relevant work placement and training.

Workwise comprises of a team of advisors in the Social Security Department who help people with special employment needs, or having particular employment barriers, to prepare for and seek suitable work. Since October 2010, a system enabling more complete counting of individuals on Workwise placements has been implemented.

Statistics Unit 25 June 2013

Appendix

Table A1: Number of individuals registered as ASW, Jan 2009 – May 2013⁷

	Male	Female	Total	Seasonally adjusted total
2009 Jai	570	270	840	790
Fel	700	320	1,020	890
Ma	720	330	1,050	1,000
Ар	620	300	920	960
Ma	560	300	870	970
Jui	630	330	960	950
Ju	620	320	940	940
Aug	580	320	910	930
Sej	580	330	910	960
Oc	650	350	1,000	1,020
No	700	390	1,090	1,090
De	700	420	1,120	1,130
2010 Jai	770	440	1,200	1,150
Fel	810	510	1,320	1,180
Ma	720	450	1,170	1,130
Ар	710	430	1,140	1,180
Ma	670	390	1,060	1,150
Jui	690	420	1,110	1,130
Ju	760	490	1,240	1,250
Aug	810	490	1,290	1,300
Sej	770	460	1,230	1,280
Oc	t 840	450	1,290	1,300
No	870	440	1,310	1,290
De	800	410	1,210	1,250

	Male	Female	Total	Seasonally adjusted total
2011 Jan	910	480	1,390	1,330
Feb	960	510	1,470	1,320
Mar	850	460	1,310	1,290
Apr	870	490	1,350	1,390
May	820	520	1,340	1,430
Jun	780	500	1,280	1,340
Jul	800	550	1,350	1,360
Aug	820	530	1,350	1,360
Sep	850	520	1,370	1,410
Oct	920	570	1,500	1,500
Nov	960	580	1,530	1,510
Dec	960	580	1,540	1,570
2012 Jan	1,050	650	1,700	1,620
Feb	1,130	690	1,820	1,670
Mar	1,100	700	1,810	1,760
Apr	1,060	680	1,740	1,760
May	1,040	680	1,720	1,800
Jun	1,020	700	1,720	1,760
Jul	1,020	720	1,740	1,750
Aug	1,020	650	1,670	1,710
Sep	970	650	1,610	1,680
Oct	1,020	700	1,720	1,740
Nov	1,090	730	1,820	1,820
Dec	1,100	740	1,840	1,870
2013 Jan	1,210	810	2,020	1,940
Feb	1,210	820	2,030	1,880
Mar	1,230	820	2,050	1,980
Apr	1,140	800	1,930	1,910
May	1,080	800	1,880	1,930

⁷ Numbers are rounded independently to the nearest 10; hence components may not sum to totals.