

Statistics Jersey: www.gov.je/statistics

# Introduction

Due to the COVID-19 pandemic it is important for key economic information to be available in a timely manner, to inform decision makers, businesses and members of the public. Therefore, in the short term, Statistics Jersey will be producing this report on a weekly basis to provide statistics in the following areas:

- Registered Actively Seeking Work (ASW)
- Income Support
- Business Disruption Loan Guarantee Scheme
- Coronavirus Government Co-Funded Payroll Scheme (Phases One and Two)
- COVID Related Emergency Support Scheme (CRESS)
- Royal Court housing activity
- Road and public transport usage

Statistics Jersey aim to release this report every Friday at 10:00 but, as this is not a previously scheduled report, the time of release may be subject to change.

## Summary

### On 21 June 2020

- the total number of people registered as ASW<sup>1</sup> was 2,050; this total is 70 lower than a week earlier and 1,220 higher than at the end of the comparable week a year earlier (23 June 2019)<sup>2</sup>
- a greater number of females (1,080 individuals) than males (980 individuals) were registered as ASW
- more people were de-registered (70 individuals) than registered (50 individuals) during this week
- there were 6,490 active Income Support claims, 10 lower compared with 14 June 2020, and 850 more than a year earlier (30 June 2019). This latest number of claims provided support for:
  - o 8,290 adults
  - o 3,410 children
- there were 200 active CRESS claims (for individuals having less than 5 years residency); this latest number was 20 higher than a week earlier. These claims provided support for:
  - o 240 adults
  - o 30 children
- under Phase Two of the Government Co-Funded Payroll Scheme almost £39 million had been paid out for a total 6,230 claims<sup>3</sup> from both April and May 2020
- public transport usage increased by 27% and road usage increased by 6% compared with the previous week

### On 19 June 2020

- around 50 loans had been approved under the Business Disruption Loan Guarantee Scheme; the total amount of loans approved was £2,878,700, of which £2,223,700 had been drawn down
- there were 23 residential properties transacted through the Royal Court, 19 of which were eligible to be included in the Jersey House Price Index

<sup>3</sup> A business claiming in both April and May will have submitted two separate claims, meaning they are counted twice.

<sup>&</sup>lt;sup>1</sup> Note that those claiming CRESS and registered as ASW are excluded from these figures, see pages 2-3 for more detail. <sup>2</sup> Numbers of individuals are rounded independently to the nearest 10 throughout this report; hence, categories may

not sum to totals.

2

# **Registered Actively Seeking Work**

Customer and Local Service (CLS) compiles data on people in Jersey who are registered as Actively Seeking Work (ASW). Statistics Jersey independently analyses this anonymised data and publishes a quarterly report. This new weekly report constitutes a summarised, more frequent version of the quarterly report.

It is important to note that unemployed Jersey residents are not required to register as ASW. There are, however, certain requirements for those in receipt of an Income Support claim. Changes to the Income Support criteria have an impact on the total numbers registered as ASW. The numbers presented constitute an informative set of indicators of the level of individuals registered as ASW in the Island at a given point in time. For more information on historical ASW statistics, and methodological information, see the latest quarterly report <u>here</u>.

Due to the COVID-19 pandemic, some individuals who are unemployed may not yet be registered as ASW:

- their Income Support application is still to be assessed by CLS
- they have recently been made unemployed and have not yet registered with CLS
- they do not know their current employment status: they may be unemployed; or they may still be in employment with their employer through the Coronavirus Government Payroll Co-Subsidy Scheme

On 21 June 2020, there were 2,050 people registered as Actively Seeking Work (ASW). The total number registered on this date was 70 lower than a week earlier (14 June 2020) and 1,220 higher than at the end of the comparable week a year earlier (23 June 2019) – see Table 1 and Figure 1.

| Table 1 – Number of registered ASW excluding CRESS claimants, CRESS claimants and Total Registered; | ; |
|---|---|
| 10 May 2020 – 21 June 2020  |   |

|  | 10 May<br>2020 | 17 May<br>2020 | 24 May<br>2020 | 31 May<br>2020 | 7 June<br>2020 | 14 June<br>2020 | 21 June<br>2020 |
|--|----------------|----------------|----------------|----------------|----------------|-----------------|-----------------|
| Registered ASW excluding CRESS claimants | 2,280          | 2,330          | 2,380          | 2,290          | 2,220          | 2,120           | 2,050           |
| Registered ASW CRESS claimants           | 330            | 320            | 290            | 200            | 210            | 190             | 200             |
| Total Registered                         | 2,600          | 2,650          | 2,670          | 2,490          | 2,440          | 2,310           | 2,260           |

Figure 1 shows a historical series of the number of people registered as ASW (excluding CRESS claimants) from January 2014 to date.



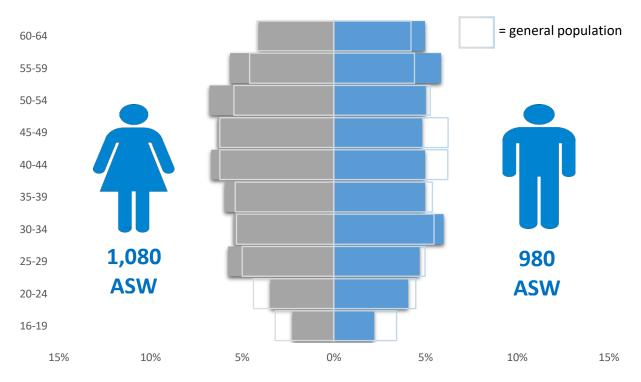
#### Figure 1 – Number of registered ASW excluding CRESS claimants, January 2014 – 21 June 2020

For comparability with the previous year (2019), Table 1 shows separately the number of individuals registered as ASW excluding CRESS claimants and the number of claimants of the new CRESS benefit. The latter may be claimed by individuals who have been working in Jersey for less than five years and, therefore, would not previously have been required to register as ASW.

# **Registered ASW by age and sex**

On 21 June 2020, more females (1,080 individuals) than males (980 individuals) were registered as ASW. Figure 2 shows the breakdown by sex and age group:





On 21 June 2020, 12% of people registered as ASW were under 25 years of age (250 individuals); 4% of the total were teenagers, aged 16-19 years (90 individuals).

# **Registered ASW duration**

Of all individuals registered as ASW on 21 June 2020, around three-fifths (61%) had been registered for three months or less. Around one-tenth (10%) of all individuals registered as ASW had been registered for less than one month, corresponding to 210 individuals.

In the week ending 21 June 2020, around 50 individuals were newly registered as actively seeking work. This latest number of new registrants was 10 higher than that recorded during the previous week (week ending 14 June 2020).

The number of new registrations in the latest week was 20 lower than the number of individuals who were de-registered (70 individuals). This is the fourth consecutive week in which more individuals were de-registered than registered.

3

<sup>&</sup>lt;sup>4</sup> Age and sex proportions as recorded by the 2011 Jersey Census.



## Industry

Individuals working in some industries of the economy, notably the Finance sector, often seek employment through private agencies and do not register as ASW with Customer and Local Services. Such industries will, therefore, tend to be under-reported in the ASW numbers.

The last industry of employment was recorded for around nine out of ten people (91%) registered as ASW. On 21 June 2020:

- 20% were previously employed in 'Miscellaneous professional & domestic services' an increase of 1 percentage point (pp) compared to 31 March 2020
- 15% were previously employed in 'Hotel, restaurants, pubs and clubs' an increase of 1 pp compared to 31 March 2020
- 15% were previously employed in 'Retail and Wholesale, Motor repairs and sales ' a decrease of 4 pp compared to 31 March 2020
- 14% were previously employed in 'Banking, Miscellaneous Insurance, Finance and Business' a decrease of 2 pp to 31 March 2020
- 11% were previously employed in 'Construction and allied trades, mining and quarrying' an increase of 3 pp compared to 31 March 2020

### **Income Support**

Income Support is a single, means-tested benefit available to individuals who have a low household income, pass the Income Support residence test and are working; looking for work or exempt from looking for work. This benefit provides financial support towards the costs of housing, living, health needs and child care. Since individuals claim on a household basis, multiple individuals may be supported by a single claim.

On 21 June 2020 there were 6,490 active Income Support claims. These claims supported 8,290 adults and 3,410 children. Compared with a week earlier (14 June 2020), the latest number of claims was 10 lower, the number of adults supported was 20 lower and the total number of children supported was 10 higher – see Table 2.

|                              | 10 May<br>2020 | 17 May<br>2020 | 24 May<br>2020 | 31 May<br>2020 | 7 June<br>2020 | 14 June<br>2020 | 21 June<br>2020 |
|------------------------------|----------------|----------------|----------------|----------------|----------------|-----------------|-----------------|
| Active Income Support Claims | 6,500          | 6,530          | 6,550          | 6,550          | 6,520          | 6,500           | 6,490           |
| Adults                       | 8,350          | 8,390          | 8,400          | 8,390          | 8,350          | 8,310           | 8,290           |
| Children                     | 3,410          | 3,410          | 3,400          | 3,410          | 3,400          | 3,400           | 3,410           |

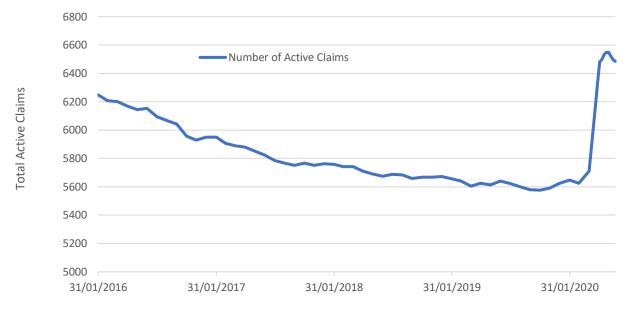
Table 2 – Active Income Support Claims, adults and children supported; 10 May 2020 – 21 June 2020

Compared with the closest available date a year earlier (30 June 2019), the latest number of claims was 850 higher, the number of adults supported was 1,210 higher and the total number of children supported was 190 higher – see Table 3.

Table 3 – Active Income Support Claims, adults and children supported; 31 January 2019 – 30 June 2019

|                              | 31 Jan<br>2019 | 28 Feb<br>2019 | 31 Mar<br>2019 | 30 Apr<br>2019 | 31 May<br>2019 | 30 June<br>2019 |
|------------------------------|----------------|----------------|----------------|----------------|----------------|-----------------|
| Active Income Support Claims | 5,660          | 5,640          | 5,600          | 5,630          | 5,610          | 5,640           |
| Adults                       | 7,140          | 7,130          | 7,060          | 7,070          | 7,060          | 7,080           |
| Children                     | 3,100          | 3,120          | 3,110          | 3,140          | 3,180          | 3,220           |





#### Figure 3 – Active Income Support Claims 31 January 2016 – 21 June 2020

# **Business Disruption Loan Guarantee Scheme**

The Business Disruption Loan Guarantee Scheme provides government backed lending (loans provided by major banks that are guaranteed by government) to local businesses which have been impacted by Covid-19 related measures. The key features of the Scheme can be found in the <u>Notes</u>. Some applicants to the Scheme may have been eligible for loans outside of this government Scheme and as such will not appear in these figures.

For loans under this Scheme that have been completed **and reported** to Government by 19 June 2020:

- around 50 loans<sup>5</sup> had been approved by lenders in Jersey
- the total amount<sup>6</sup> of loans approved was £2,878,700, of which £2,223,700 had been drawn down

<sup>&</sup>lt;sup>5</sup> Rounded to the nearest 5.

<sup>&</sup>lt;sup>6</sup> Rounded to the nearest £100.



# **Coronavirus Government Co-Funded Payroll Scheme**

The Government Co-Funded Payroll Scheme consists of two Phases, each with different qualifying criteria. Qualifying criteria has at times been changed during Phase Two of the scheme, which may affect the number of claims. Those businesses meeting the qualifying criteria set by the Government receive payments towards employees' wages. More information on this Scheme can be found on gov.je.

Phase One of the Scheme closed after the week ending 10 May 2020. Table 4 shows the number of businesses and employees receiving assistance, and the total amount paid, under Phase One.

|                          | 19 Apr<br>2020 | 26 Apr<br>2020 | 3 May<br>2020 | 10 May<br>2020 | 24 May<br>2020 | 31 May<br>2020 | 7 June<br>2020 | Cumulative<br>Total |
|--------------------------|----------------|----------------|---------------|----------------|----------------|----------------|----------------|---------------------|
| Total Business<br>Claims | 80             | 90             | 100           | 20             | <5             | 10             | <5             | 900                 |
| Total Jobs<br>Supported  | 380            | 540            | 780           | 110            | <5             | 110            | 10             | 6,900               |
| Total Amount Paid        | £103,140       | £147,900       | £238,390      | £24,370        | £670           | £35,540        | £3,770         | £2,012,340          |

Table 4 – Coronavirus Government Co-Funded Payroll Scheme Phase One; 19 April 2020 – 7 June 2020<sup>7</sup>

The week ending 12 April 2020 (not shown in the above table) was the first week in which businesses could submit a claim to the Scheme; hence, a large proportion of the total number of claims under Phase One occurred in that week. A number of applications have been processed under Phase One after this Phase of the Scheme closed on 10 May 2020; Table 4 has been updated to include these additional processed claims.

As businesses that have claimed for both April and May 2020 will have claimed twice, Tables 5 and 6 below show figures separately, based on the month for which the claim was being made. Cumulatively, almost £39 million had been paid out for a total 6,230 claims from both April and May (see footnote 3).

Table 5 shows the number of businesses and employees receiving assistance, and the total amount paid, under Phase Two of the Scheme for claims made for April. The week ending 10 May 2020 (not shown in the below table) was the first week in which claims were processed.

Table 5 – Coronavirus Government Co-Funded Payroll Scheme Phase Two; 17 May 2020 – 21 June 2020<sup>7</sup>

|                       | 17 May<br>2020 | 24 May<br>2020 | 31 May<br>2020 | 7 June<br>2020 | 14 June<br>2020 | 21 June<br>2020 | April Claims<br>Total |
|-----------------------|----------------|----------------|----------------|----------------|-----------------|-----------------|-----------------------|
| Total Business Claims | 1,200          | 440            | 220            | 190            | 10              | 20              | 3,400                 |
| Total Jobs Supported  | 8,480          | 2,100          | 930            | 640            | 220             | 100             | 16,370                |
| Total Amount Paid     | 10,942,790     | 2,763,840      | 1,115,590      | 781,140        | 186,340         | 103,300         | 21,368,360            |

Table 6 shows the number of businesses and employees receiving assistance, and the total amount paid, under Phase Two of the Scheme for claims made for May.

<sup>&</sup>lt;sup>7</sup> Weekly information may be revised in the following week. This is due to a small number of payments being returned to Government, usually due to incorrect banking details, after the statistics for the week have been compiled. Such returned payments may be paid again in future weeks.



|                       | 7 June<br>2020 | 14 June<br>2020 | 21 June<br>2020 | May Claims<br>Total |
|-----------------------|----------------|-----------------|-----------------|---------------------|
| Total Business Claims | 1,880          | 660             | 290             | 2,830               |
| Total Jobs Supported  | 7,860          | 4,040           | 1,310           | 13,200              |
| Total Amount Paid     | 10,635,830     | 5,321,020       | 1,665,000       | 17,621,850          |

#### Table 6 – Coronavirus Government Co-Funded Payroll Scheme Phase Two; 7 June 2020 - 21 June 2020<sup>7</sup>

## **COVID-Related Emergency Support Scheme**

COVID Related Emergency Support Scheme (CRESS) is a newly introduced scheme to support people who have been working in Jersey for less than 5 years and who have lost their full-time employment income due to the coronavirus (COVID-19) pandemic.

CRESS provides weekly payments to cover basic costs; it does not offer any additional support with rent or mortgage costs. The CRESS scheme is conditional on the applicants being available to support any voluntary, Government or community work during the current situation. They must also undertake relevant jobseeking activities and take up any paid employment that is available.

On 21 June 2020, there were 200 active CRESS claims, supporting 240 adults and 30 children – see Table 7.

Table 7 – Active CRESS Claims, adults supported, children supported; 3 May 2020 – 21 June 2020

|                     | 3 May<br>2020 | 10 May<br>2020 | 17 May<br>2020 | 24 May<br>2020 | 31 May<br>2020 | 7 June<br>2020 | 14 June<br>2020 | 21 June<br>2020 |
|---------------------|---------------|----------------|----------------|----------------|----------------|----------------|-----------------|-----------------|
| Active CRESS Claims | 300           | 310            | 300            | 280            | 190            | 210            | 180             | 200             |
| Adults              | 380           | 380            | 390            | 350            | 240            | 270            | 220             | 240             |
| Children            | 60            | 60             | 60             | 50             | 30             | 40             | 30              | 30              |

Compared with a week earlier (14 June 2020) the latest number of claims was 20 higher, the number of adults supported was 20 higher and the number of children supported was essentially unchanged.



# **Royal Court housing activity**

Royal Court transactions represent essentially all of the residential house sales and around 30% of residential flat sales in Jersey. Nearly three-quarters (74%) of the residential properties sold in Q1 2020 which were eligible to be included in the Jersey House Price Index (HPI) were transacted in the Royal Court.

After 24 Royal Court sittings in 2020 there have been 347 properties sold which are eligible to be included in the Jersey House Price Index. This total is 109 lower than that after the first 24 Royal Court sittings in 2019.

Table 8 shows the turnover and total value of residential properties transacted each week in the Royal Court, applying two sets of definition of property: those included in the quarterly House Price Index (HPI); and an extended set which includes the following additional property types: 1-bedroom and 5- or more bedroom houses; 3- or more bedroom flats; bedsits; and designated first time buyer, age restricted and housing gateway properties. Comparable data for the similar time period in 2019 is shown in Table 9.

### Table 8 – Royal Court Housing Activity 2020<sup>8</sup>

|      |            | HPI de   | efinitions  | Exter   | nded definition |
|------|------------|----------|-------------|---------|-----------------|
| Week | Date       | Turnover | Total Value | Turnove | r Total Value   |
| 18   | 07/05/2020 | 1        | 290,000     | 2       | 760,000         |
| 19   | 15/05/2020 | 5        | 2,455,000   | 5       | 2,455,000       |
| 20   | 22/05/2020 | 8        | 4,071,500   | 15      | 8,020,500       |
| 21   | 29/05/2020 | 9        | 6,919,000   | 14      | 11,274,000      |
| 22   | 05/06/2020 | 12       | 6,503,000   | 13      | 6,913,000       |
| 23   | 12/06/2020 | 16       | 8,174,500   | 20      | 10,854,500      |
| 24   | 19/06/2020 | 19       | 13,619,500  | 23      | 18,224,500      |

Note: 10/04/2020 was Good Friday and as such there was no Royal Court sitting. 08/05/2020 was a Bank Holiday; the Royal Court sitting was held on 07/05/2020

#### Table 9 – Royal Court Housing Activity 2019

|      |            | HPI De   | efinitions  | Exter    | nded definition |
|------|------------|----------|-------------|----------|-----------------|
| Week | Date       | Turnover | Total Value | Turnovei | r Total Value   |
| 18   | 10/05/2019 | 16       | 10,809,750  | 17       | 11,959,750      |
| 19   | 17/05/2019 | 22       | 14,286,000  | 24       | 16,146,000      |
| 20   | 24/05/2019 | 18       | 10,972,050  | 20       | 12,052,050      |
| 21   | 31/05/2019 | 11       | 7,122,000   | 14       | 8,324,000       |
| 22   | 07/06/2019 | 17       | 9,805,100   | 17       | 9,805,100       |
| 23   | 14/06/2019 | 20       | 14,270,500  | 24       | 16,023,000      |
| 24   | 21/06/2019 | 14       | 7,601,500   | 17       | 10,558,000      |

Note: 19/04/2019 was Good Friday and as such there was no Royal Court sitting.

Since the numbers presented in Tables 8 and 9 are broken down on a weekly basis, individual figures can be affected by specific new developments and also by seasonal effects such as Good Friday. Caution is advised, therefore, when making weekly comparisons.

<sup>8</sup> Values provided in this section are unrounded.



## Road and public transport usage

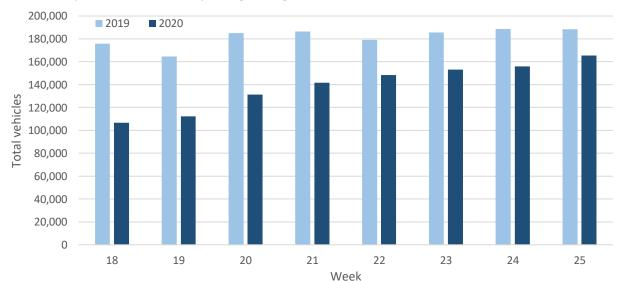
Growth, Housing and Environment (GHE) measures the level of traffic on a number of roads in the Island. Looking at change in these levels gives an insight into the effect the coronavirus pandemic and lockdown have had on Islanders' movements around Jersey. As lockdown measures are potentially eased, and sectors of the economy reopen, these numbers will provide an insight into if, and how quickly, the Island returns to previous levels of movement.

Table 10 shows that the weekly total number of vehicles passing through the tunnel increased by 6% in the latest week.

| Table 10 – Weekly number of vehicles passing through the tunnel; |  |
|--|--|
| weeks ending 3 May 2020 – 21 June 2020                           |  |

| Week                | 18            | 19                            | 20             | 21             | 22             | 23             | 24                           | 25              |
|---------------------|---------------|-------------------------------|----------------|----------------|----------------|----------------|------------------------------|-----------------|
|                     | 3 May<br>2020 | 10 May<br>2020                | 17 May<br>2020 | 24 May<br>2020 | 31 May<br>2020 | 7 June<br>2020 | 14 June<br>2020              | 21 June<br>2020 |
| Total vehicles      | 106,740       | 112,410                       | 131,200        | 141,730        | 148,290        | 153,020        | 155,830                      | 165,310         |
| Impactful<br>events | -             | May Day,<br>Liberation<br>Day | -              | -              | Half<br>Term   | -              | Partial<br>school<br>opening | -               |

Figure 4 shows the weekly total number of vehicles passing through the tunnel in 2020 and for comparable weeks in 2019. Note that in 2019: in week 18 the tunnel was closed on the Monday, Tuesday and Wednesday evenings; week 19 included May Day and Liberation Day; week 22 was half term.





GHE also receives information on the usage of public transport in Jersey. In order to provide an insight into travel within the Island, the total weekly number of bus passengers in 2020 are shown in Table 11. It should be noted that there may have been different numbers of bus journeys timetabled in each week due to Public Holidays and lockdown measures.

| Week             | 18            | 19             | 20             | 21             | 22             | 23             | 24              | 25              |
|------------------|---------------|----------------|----------------|----------------|----------------|----------------|-----------------|-----------------|
|                  | 3 May<br>2020 | 10 May<br>2020 | 17 May<br>2020 | 24 May<br>2020 | 31 May<br>2020 | 7 June<br>2020 | 14 June<br>2020 | 21 June<br>2020 |
| Total passengers | 7,270         | 8,100          | 11,310         | 14,750         | 16,880         | 16,460         | 18,760          | 23,760          |

9



The total number of bus passengers in the week ending 21 June 2020 was 27% higher than in the previous week and 80% lower than in the comparable week of 2019 (23 June 2019).

Figure 5 shows the weekly total number of bus passengers in 2020 and the comparable weeks in 2019.

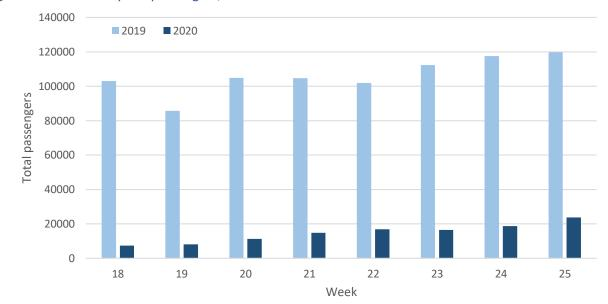


Figure 5 – Total weekly bus passengers; 2019 and 2020



### Notes

#### 1. Data Sources

Customer and Local Services (CLS) are the principal data source for the following sections: Registered Actively Seeking Work (ASW), Income Support, Coronavirus Government Co-Funded Payroll Scheme, COVID-Related Emergency Support Scheme.

The Public Registry online "PRIDE" database is the principal data source for Royal Court housing activity. This data is supplemented by information on the type and size of each property sourced from estate agent advertisement brochures and planning documents, as well as information provided by the Island's Parishes and Customer and Local Services.

Treasury and Exchequer are the principal data source for the Business Disruption Loan Guarantee Scheme.

Growth, Housing and Environment are the principal data source for road and public transport usage.

### 2. Registered Actively Seeking Work

The number of people registered as ASW includes all people who are registered with Back to Work. The ASW total will also include individuals who are working fewer than the 35 hours per week required under the terms of Income Support; such individuals will simultaneously be working and registered as Actively Seeking Work. Individuals who are ASW and claiming via CRESS are given separately for comparability, as before this scheme there would have been no obligation for these individuals to register.

When placing the figures contained in this report in a longer-term historical context it should be recognised that there have been significant changes in the criteria relating to registered ASW in Jersey in recent years. In particular, the introduction of Income Support in 2008 led to greater numbers of individuals who were actively seeking work being included in the registered figures.

People who are registered as Actively Seeking Work receive the support of Back to Work, including targeted support specifically for young people aged 16-24 years, those who are long term unemployed or those who have other barriers to employment. There is also industry-specific support as well for those who are closer to employment.

In addition to the above, some individuals registered as ASW will be assisted by the Jersey Employment Trust (JET), a registered charity whose role is to assist people with a disability to prepare, find and maintain employment.

As well as the development and expansion of the above schemes, Back to Work is responsible for:

- the Employment Incentive
- a dedicated Back to Work Recruitment team
- industry and employer specific initiatives

The aim of Back to Work is to increase access to job opportunities for locally qualified people who are registered as Actively Seeking Work by supporting jobseekers and building a partnership with employers to provide sustainable job opportunities.

All figures presented in this report, are based on the non-seasonally adjusted measures.



- 3. Key features of the Business Disruption Loan Guarantee Scheme
- the Government of Jersey underwrites 80% of lending under the Scheme up to the value of £50 million
- credit is only extended to businesses which are considered viable were it not for Covid-19 related disruption, in line with a prescribed questionnaire and the bank's own judgement
- applications for finance must be to support a business's working capital and will not involve extensions to existing facilities, re-financing or asset financing
- the Scheme is open to all local businesses. Credit extended under the Scheme will be between £5,000 and £500,000 per business. The term of any credit facility under the Scheme must be no more than 6 years, with a maximum of 3 years for overdrafts
- if the lending is below £250,000 it can be unsecured. If the lending is above £250,000, the bank will establish a lack, or absence, of sufficient security prior to an applicant using the Scheme
- the maximum interest rate a bank can charge under the Scheme is 4.5% above the Bank of England base rate (currently 0.1%)
- the Scheme originally excluded businesses in certain sectors and all businesses with a turnover greater than £10 million. These restrictions have subsequently been removed, this being announced on 15 May 2020

Statistics Jersey 26 June 2020