

Economic Indicators Week 30 - 2020 20 July - 26 July 2020

Statistics Jersey: www.gov.je/statistics

#### Introduction

Due to the COVID-19 pandemic it is important for key economic information to be available in a timely manner, to inform decision makers, businesses and members of the public. Therefore, in the short term, Statistics Jersey will be producing this report on a weekly basis to provide statistics in the following areas:

- Registered Actively Seeking Work (ASW)
- Income Support
- Business Disruption Loan Guarantee Scheme
- Coronavirus Government Co-Funded Payroll Scheme (Phases One and Two)
  - o a sectoral breakdown for Phase Two (April and May claims) in Appendix A
- COVID Related Emergency Support Scheme (CRESS)
- Royal Court housing activity
- Road and public transport usage

Statistics Jersey aim to release this report every Friday at 10:00 but, as this is not a previously scheduled report, the time of release may be subject to change.

### Summary

#### On 26 July 2020

- the total number of people registered as ASW<sup>1</sup> was 1,760; this total is 30 lower than a week earlier and 900 higher than at the end of the comparable week a year earlier (28 July 2019)<sup>2</sup>
- a greater number of females (930 individuals) than males (830 individuals) were registered as ASW
- there were 6,370 active Income Support claims, 10 lower compared with 19 July 2020, and 750 more than a year earlier (31 July 2019). This latest number of claims provided support for:
  - o 8,460 adults
  - o 3,220 children
- there were 120 active CRESS claims (for individuals having less than 5 years residency); this latest number was 20 lower than a week earlier. These claims provided support for:
  - o 140 adults
  - o 20 children
- under Phase Two of the Government Co-Funded Payroll Scheme almost £55.6 million had been paid out for a total 9,310 claims<sup>3</sup> from April, May and June 2020
- public transport usage increased by 3% and road usage increased by 2% compared with the previous week

#### On 24 July 2020

- around 55 loans had been approved under the Business Disruption Loan Guarantee Scheme; the total amount of loans approved was £3,073,700, of which £2,968,700 had been drawn down
- there were 18 residential properties transacted through the Royal Court, 13 of which were eligible to be included in the Jersey House Price Index

<sup>&</sup>lt;sup>1</sup> Note that those claiming CRESS and registered as ASW are excluded from these figures, see pages 2-3 for more detail.

<sup>&</sup>lt;sup>2</sup> Numbers of individuals are rounded independently to the nearest 10 throughout this report; hence, categories may not sum to totals

<sup>&</sup>lt;sup>3</sup> A business claiming in multiple months will have submitted multiple separate claims, meaning they are counted more than once.



# **Registered Actively Seeking Work**

Customer and Local Service (CLS) compiles data on people in Jersey who are registered as Actively Seeking Work (ASW). Statistics Jersey independently analyses this anonymised data and publishes a quarterly report. This new weekly report constitutes a summarised, more frequent version of the quarterly report.

It is important to note that unemployed Jersey residents are not required to register as ASW. There are, however, certain requirements for those in receipt of an Income Support claim. Changes to the Income Support criteria have an impact on the total numbers registered as ASW. The numbers presented constitute an informative set of indicators of the level of individuals registered as ASW in the Island at a given point in time. For more information on historical ASW statistics, and methodological information, see the latest quarterly report <a href="here">here</a>.

Due to the COVID-19 pandemic, some individuals who are unemployed may not yet be registered as ASW:

- their Income Support application is still to be assessed by CLS
- they have recently been made unemployed and have not yet registered with CLS
- they do not know their current employment status: they may be unemployed; or they may still be in employment with their employer through the Coronavirus Government Payroll Co-Subsidy Scheme

On 26 July 2020, there were 1,760 people registered as Actively Seeking Work (ASW). The total number registered on this date was 30 lower than a week earlier (19 July 2020) and 900 higher than at the end of the comparable week a year earlier (28 July 2019) – see Table 1 and Figure 1.

Table 1 – Number of registered ASW excluding CRESS claimants, CRESS claimants and Total Registered; 14 June 2020 – 26 July 2020

	14 June 2020	21 June 2020	28 June 2020	5 July 2020	12 July 2020	19 July 2020	26 July 2020
Registered ASW excluding CRESS claimants	2,120	2,050	1,980	1,910	1,830	1,790	1,760
Registered ASW CRESS claimants	190	200	190	180	170	140	120
Total Registered	2,310	2,260	2,170	2,080	1,990	1,920	1,870

Figure 1 shows a historical series of the number of people registered as ASW (excluding CRESS claimants) from January 2014 to date.

Figure 1 – Number of registered ASW excluding CRESS claimants, January 2014 – 26 July 2020



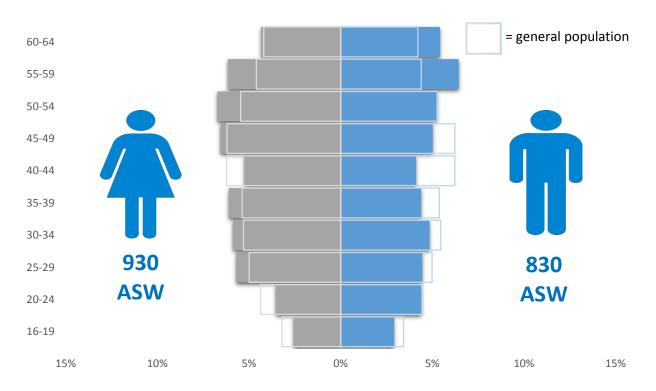


For comparability with the previous year (2019), Table 1 shows separately the number of individuals registered as ASW excluding CRESS claimants and the number of claimants of the new CRESS benefit. The latter may be claimed by individuals who have been working in Jersey for less than five years and, therefore, would not previously have been required to register as ASW.

# Registered ASW by age and sex

On 26 July 2020, more females (930 individuals) than males (830 individuals) were registered as ASW. Figure 2 shows the breakdown by sex and age group:

Figure 2 – Age and sex distribution of individuals registered as ASW compared with proportions in the general population<sup>4</sup>, 26 July 2020



On 26 July 2020, 14% of people registered as ASW were under 25 years of age (240 individuals); 6% of the total were teenagers, aged 16-19 years (100 individuals).

#### **Registered ASW duration**

Of all individuals registered as ASW on 19 July 2020, around one-third (32%) had been registered for three months or less. Around one-tenth (10%) of all individuals registered as ASW had been registered for less than one month, corresponding to 180 individuals.

In the week ending 19 July 2020, around 50 individuals were newly registered as actively seeking work. This latest number of new registrants was 10 higher than recorded during the previous week (week ending 19 July 2020).

The number of new registrations in the latest week was essentially the same as the number of individuals who were de-registered (50 individuals).

Statistics Jersey

<sup>&</sup>lt;sup>4</sup> Age and sex proportions as recorded by the 2011 Jersey Census.



### **Industry**

Individuals working in some industries of the economy, notably the Finance sector, often seek employment through private agencies and do not register as ASW with Customer and Local Services. Such industries will, therefore, tend to be under-reported in the ASW numbers.

The last industry of employment was recorded for around nine out of ten people (92%) registered as ASW. On 26 July 2020:

- 20% were previously employed in 'Miscellaneous professional & domestic services' an increase of 1 percentage point (pp) compared to 31 March 2020
- 17% were previously employed in 'Retail and Wholesale, Motor repairs and sales' a decrease of 2 pp compared to 31 March 2020
- 15% were previously employed in 'Hotel, restaurants, pubs and clubs' an increase of 1 pp compared to 31 March 2020
- 15% were previously employed in 'Banking, Miscellaneous Insurance, Finance and Business' a decrease of 1 pp to 31 March 2020
- 9% were previously employed in 'Construction and allied trades, mining and quarrying' an increase of 1 pp compared to 31 March 2020

# **Income Support**

Income Support is a single, means-tested benefit available to individuals who have a low household income, pass the Income Support residence test and are working; looking for work or exempt from looking for work. This benefit provides financial support towards the costs of housing, living, health needs and child care. Since individuals claim on a household basis, multiple individuals may be supported by a single claim.

On 26 July 2020 there were 6,370 active Income Support claims. These claims supported 8,240 adults and 3,220 children. Compared with a week earlier (19 July 2020), the latest number of claims was 10 lower, the number of adults supported was 20 lower and the total number of children supported was essentially unchanged – see Table 2.

Table 2 – Active Income Support Claims, adults and children supported; 14 June 2020 – 26 July 2020

	14 June 2020	21 June 2020	28 June 2020	5 July 2020	12 July 2020	19 July 2020	26 July 2020
Active Income Support Claims	6,500	6,490	6,450	6,440	6,410	6,380	6,370
Adults	8,310	8,290	8,230	8,370	8,310	8,260	8,240
Children	3,400	3,410	3,400	3,240	3,220	3,220	3,220

Compared with the closest available date a year earlier (31 July 2019), the latest number of claims was 750 higher, the number of adults supported was 1,070 higher and the total number of children supported was 160 higher – see Table 3.

Table 3 – Active Income Support Claims, adults and children supported; 31 January 2019 – 31 July 2019

	31 Jan 2019	28 Feb 2019	31 Mar 2019	30 Apr 2019	31 May 2019	30 June 2019	31 July 2019
Active Income Support Claims	5,660	5,640	5,600	5,630	5,610	5,640	5,620
Adults	7,140	7,130	7,060	7,070	7,060	7,080	7,170
Children	3,100	3,120	3,110	3,140	3,180	3,220	3,060



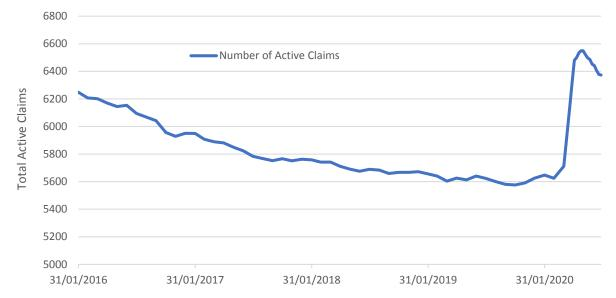


Figure 3 – Active Income Support Claims; 31 January 2016 – 26 July 2020

# **Business Disruption Loan Guarantee Scheme**

The Business Disruption Loan Guarantee Scheme provides government backed lending (loans provided by major banks that are guaranteed by government) to local businesses which have been impacted by Covid-19 related measures. The key features of the Scheme can be found in the <u>Notes</u>. Some applicants to the Scheme may have been eligible for loans outside of this government Scheme and as such will not appear in these figures.

For loans under this Scheme that have been completed and reported to Government by 24 July 2020:

- around 55 loans<sup>5</sup> had been approved by lenders in Jersey
- the total amount<sup>6</sup> of loans approved was £3,073,700, unchanged from the previous week
- the amount of these loans which have been drawn down increased by £15,000 from the previous week, to a total of £2,968,700

<sup>&</sup>lt;sup>5</sup> Rounded to the nearest 5.

<sup>&</sup>lt;sup>6</sup> Rounded to the nearest £100.



# **Coronavirus Government Co-Funded Payroll Scheme**

The Government Co-Funded Payroll Scheme consists of two Phases, each with different qualifying criteria. Qualifying criteria has at times been changed during Phase Two of the scheme, which may affect the number of claims. Those businesses meeting the qualifying criteria set by the Government receive payments towards employees' wages. More information on this Scheme can be found on <a href="mailto:gov.je">gov.je</a>.

Phase One of the Scheme closed after the week ending 10 May 2020. Table 4 shows the number of businesses and employees receiving assistance, and the total amount paid, under Phase One.

Table 4 – Coronavirus Government Co-Funded Payroll Scheme Phase One; 19 April 2020 – 7 June 2020<sup>7</sup>

	19 Apr 2020	26 Apr 2020	3 May 2020	10 May 2020	24 May 2020	31 May 2020	7 June 2020	Cumulative Total
Total Business Claims	80	90	100	20	<5	10	<5	900
Total Jobs Supported	380	540	780	110	<5	110	10	6,900
<b>Total Amount Paid</b>	£103,140	£147,900	£238,390	£24,370	£670	£35,540	£3,770	£2,012,340

The week ending 12 April 2020 (not shown in the above table) was the first week in which businesses could submit a claim to the Scheme; hence, a large proportion of the total number of claims under Phase One occurred in that week. A number of applications have been processed under Phase One after this Phase of the Scheme closed on 10 May 2020; Table 4 has been updated to include these additional processed claims.

As businesses that have claimed for multiple months 2020 will have claimed more than once, Tables 5, 6 and 7 below show figures separately, based on the month for which the claim was being made. Cumulatively, almost £55.6 million had been paid out for a total 9,310 claims from April, May and June (see footnote 3).

At any time, businesses may withdraw any previous claims and return payments to government. Historic weeks may be revised to remove any such claims.

Table 5 shows the number of businesses and employees receiving assistance, and the total amount paid, under Phase Two of the Scheme for claims made for April. The weeks ending 10, 17, 24 and 31 May 2020 and 7, 14 June 2020 (not shown in the table below) were the first six weeks in which claims for April were processed.

Table 5 – Coronavirus Government Co-Funded Payroll Scheme Phase Two, claims for April 2020 21 June 2020 – 26 July 2020<sup>7</sup>

	21 June 2020	28 June 2020	5 July 2020	12 July 2020	19 July 2020	26 July 2020	April Claims Total
<b>Total Business Claims</b>	20	40	30	10	<5	<5	3,470
<b>Total Jobs Supported</b>	100	70	30	10	<5	<5	16,390
Total Amount Paid, £	103,300	91,230	33,240	9,030	1,200	2,000	21,296,660

Table 6 shows the number of businesses and employees receiving assistance, and the total amount paid, under Phase Two of the Scheme for claims made for May. The weeks ending 7 and 14 June 2020 (not shown in the table below) were the first two weeks in which claims for May were processed.

Statistics Jersey

<sup>&</sup>lt;sup>7</sup> Weekly information may be revised in the following week. This is due to a small number of payments being returned to Government, usually due to incorrect banking details, after the statistics for the week have been compiled. Such returned payments may be paid again in future weeks.



Table 6 – Coronavirus Government Co-Funded Payroll Scheme Phase Two; claims for May 2020 21 June 2020 - 26 July 2020<sup>7</sup>

	21 June 2020	28 June 2020	5 July 2020	12 July 2020	19 July 2020	26 July 2020	May Claims Total
<b>Total Business Claims</b>	290	220	210	20	<5	<5	3,280
<b>Total Jobs Supported</b>	1,310	1,010	660	20	<5	<5	14,760
Total Amount Paid, £	1,663,400	1,206,130	761,180	24,810	3,200	3,230	19,397,010

Table 7 shows the number of businesses and employees receiving assistance, and the total amount paid, under Phase Two of the Scheme for claims made for June

Table 7 – Coronavirus Government Co-Funded Payroll Scheme Phase Two; claims for June 2020 5 July 2020 - 26 July 2020<sup>7</sup>

	5 July 2020	12 July 2020	19 July 2020	26 July 2020	June Claims Total
<b>Total Business Claims</b>	930	1,110	360	180	2,560
Total Jobs Supported	2,870	5,840	1,650	950	11,310
Total Amount Paid, £	3,890,890	7,549,930	2,220,930	1,232,550	14,894,300

# **COVID-Related Emergency Support Scheme**

COVID Related Emergency Support Scheme (CRESS) is a newly introduced scheme to support people who have been working in Jersey for less than 5 years and who have lost their full-time employment income due to the coronavirus (COVID-19) pandemic.

CRESS provides weekly payments to cover basic costs; it does not offer any additional support with rent or mortgage costs. The CRESS scheme is conditional on the applicants being available to support any voluntary, Government or community work during the current situation. They must also undertake relevant job-seeking activities and take up any paid employment that is available.

On 26 July 2020, there were 120 active CRESS claims, supporting 140 adults and 20 children – see Table 8.

Table 8 – Active CRESS Claims, adults supported, children supported; 7 June 2020 – 26 July 2020

	7 June 2020	14 June 2020	21 June 2020	28 June 2020	5 July 2020	12 July 2020	19 July 2020	26 July 2020
Active CRESS Claims	210	180	200	180	170	160	140	120
Adults	270	220	240	230	220	200	170	140
Children	40	30	30	30	30	30	30	20

Compared with a week earlier (19 July 2020) the latest number of claims was 20 lower, the number of adults supported was 30 lower and the number of children supported was 10 lower.



# **Royal Court housing activity**

Royal Court transactions represent essentially all of the residential house sales and around 30% of residential flat sales in Jersey. Nearly three-quarters (74%) of the residential properties sold in Q1 2020 which were eligible to be included in the Jersey House Price Index (HPI) were transacted in the Royal Court.

After 29 Royal Court sittings in 2020 there have been 437 properties sold which are eligible to be included in the Jersey House Price Index. This total is 119 lower than that after the first 29 Royal Court sittings in 2019.

Table 9 shows the turnover and total value of residential properties transacted each week in the Royal Court, applying two sets of definition of property: those included in the quarterly House Price Index (HPI); and an extended set which includes the following additional property types: 1-bedroom and 5- or more bedroom houses; 3- or more bedroom flats; bedsits; and designated first time buyer, age restricted and housing gateway properties. Comparable data for the similar time period in 2019 is shown in Table 10.

Table 9 – Royal Court Housing Activity 20208

		HPI de	efinitions	Exter	nded definition
Week	Date	Turnover	Total Value	Turnove	r Total Value
23	12/06/2020	16	8,174,500	20	10,854,500
24	19/06/2020	19	13,619,500	23	18,224,500
25	26/06/2020	17	11,579,500	23	24,543,559
26	03/07/2020	17	8,268,500	19	9,983,500
27	10/07/2020	16	11,472,000	16	11,472,000
28	17/07/2020	27	19,300,500	35	22,369,500
29	24/07/2020	13	8,740,750	18	15,474,750

Note: 10/04/2020 was Good Friday and as such there was no Royal Court sitting. 08/05/2020 was a Bank Holiday; the Royal Court sitting was held on 07/05/2020

Table 10 – Royal Court Housing Activity 2019

		HPI De	efinitions	Exten	ded definition
Week	Date	Turnover	Total Value	Turnover	Total Value
23	14/06/2019	20	14,270,500	24	16,023,000
24	21/06/2019	14	7,601,500	17	10,558,000
25	28/06/2019	19	10,304,200	20	10,499,200
26	05/07/2019	20	11,801,106	23	13,357,606
27	12/07/2019	20	11,350,500	23	13,905,094
28	19/07/2019	14	9,566,817	18	14,160,817
29	26/07/2019	27	16,183,450	30	17,594,950

Note: 19/04/2019 was Good Friday and as such there was no Royal Court sitting.

Since the numbers presented in Tables 9 and 10 are broken down on a weekly basis, individual figures can be affected by specific new developments and also by seasonal effects such as Good Friday. Caution is advised, therefore, when making weekly comparisons.

<sup>&</sup>lt;sup>8</sup> Values provided in this section are unrounded.



# Road and public transport usage

Growth, Housing and Environment (GHE) measures the level of traffic on a number of roads in the Island. Looking at change in these levels gives an insight into the effect the coronavirus pandemic and lockdown have had on Islanders' movements around Jersey. As lockdown measures are potentially eased, and sectors of the economy reopen, these numbers will provide an insight into if, and how quickly, the Island returns to previous levels of movement.

Table 11 shows that the weekly total number of vehicles passing through the tunnel increased slightly (up 2%) in the latest week.

Table 11 – Weekly number of vehicles passing through the tunnel; weeks ending 7 June 2020 – 26 July 2020

Week	23	24	25	26	27	28	29	30
	7 June 2020	14 June 2020	21 June 2020	28 June 2020	5 July 2020	12 July 2020	19 July 2020	26 July 2020
Total vehicles	153,020	155,830	165,310	172,010	170,680	175,660	177,670	180,390
Impactful events	-	Partial school opening	-	Further school openings	Car parking charges resumed midweek	-	School holidays started midweek	-

Figure 4 shows the weekly total number of vehicles passing through the tunnel in 2020 and for comparable weeks in 2019. Note that in 2019: week 30 was the beginning of the school holidays.

220,000 2019 **2020** 200,000 180,000 160,000 140,000 **Total vehicles** 120,000 100,000 80,000 60,000 40,000 20,000 0 23 24 25 27 28 29 30 26

Figure 4 – Weekly number of vehicles passing through the tunnel; 2019 and 2020

GHE also receives information on the usage of public transport in Jersey. In order to provide an insight into travel within the Island, the total weekly number of bus passengers in 2020 are shown in Table 12. It should be noted that there may have been different numbers of bus journeys timetabled in each week due to Public Holidays and lockdown measures.

Week

Table 12 – Total weekly bus passengers; weeks ending 7 June 2020 – 26 July 2020

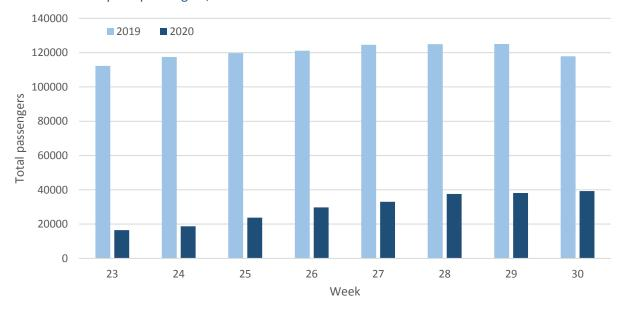
Week	23	24	25	26	27	28	29	30
	7 June 2020	14 June 2020	21 June 2020	28 June 2020	5 July 2020	12 July 2020	19 July 2020	26 July 2020
Total passengers	16,460	18,760	23,760	29,730	32,990	37,550	38,180	39,230



The total number of bus passengers in the week ending 26 July 2020 was 3% higher than in the previous week and 67% lower than in the comparable week of 2019 (28 July 2019).

Figure 5 shows the weekly total number of bus passengers in 2020 and the comparable weeks in 2019.

Figure 5 – Total weekly bus passengers; 2019 and 2020





#### **Notes**

#### 1. Data Sources

Customer and Local Services (CLS) are the principal data source for the following sections: Registered Actively Seeking Work (ASW), Income Support, Coronavirus Government Co-Funded Payroll Scheme, COVID-Related Emergency Support Scheme.

The Public Registry online "PRIDE" database is the principal data source for Royal Court housing activity. This data is supplemented by information on the type and size of each property sourced from estate agent advertisement brochures and planning documents, as well as information provided by the Island's Parishes and Customer and Local Services.

Treasury and Exchequer are the principal data source for the Business Disruption Loan Guarantee Scheme.

Growth, Housing and Environment are the principal data source for road and public transport usage.

### 2. Registered Actively Seeking Work

The number of people registered as ASW includes all people who are registered with Back to Work. The ASW total will also include individuals who are working fewer than the 35 hours per week required under the terms of Income Support; such individuals will simultaneously be working and registered as Actively Seeking Work. Individuals who are ASW and claiming via CRESS are given separately for comparability, as before this scheme there would have been no obligation for these individuals to register.

When placing the figures contained in this report in a longer-term historical context it should be recognised that there have been significant changes in the criteria relating to registered ASW in Jersey in recent years. In particular, the introduction of Income Support in 2008 led to greater numbers of individuals who were actively seeking work being included in the registered figures.

People who are registered as Actively Seeking Work receive the support of Back to Work, including targeted support specifically for young people aged 16-24 years, those who are long term unemployed or those who have other barriers to employment. There is also industry-specific support as well for those who are closer to employment.

In addition to the above, some individuals registered as ASW will be assisted by the Jersey Employment Trust (JET), a registered charity whose role is to assist people with a disability to prepare, find and maintain employment.

As well as the development and expansion of the above schemes, Back to Work is responsible for:

- the Employment Incentive
- a dedicated Back to Work Recruitment team
- industry and employer specific initiatives

The aim of Back to Work is to increase access to job opportunities for locally qualified people who are registered as Actively Seeking Work by supporting jobseekers and building a partnership with employers to provide sustainable job opportunities.

All figures presented in this report, are based on the non-seasonally adjusted measures.



#### 3. Key features of the Business Disruption Loan Guarantee Scheme

- the Government of Jersey underwrites 80% of lending under the Scheme up to the value of £50 million
- credit is only extended to businesses which are considered viable were it not for Covid-19 related disruption, in line with a prescribed questionnaire and the bank's own judgement
- applications for finance must be to support a business's working capital and will not involve extensions to existing facilities, re-financing or asset financing
- the Scheme is open to all local businesses. Credit extended under the Scheme will be between £5,000 and £500,000 per business. The term of any credit facility under the Scheme must be no more than 6 years, with a maximum of 3 years for overdrafts
- if the lending is below £250,000 it can be unsecured. If the lending is above £250,000, the bank will establish a lack, or absence, of sufficient security prior to an applicant using the Scheme
- the maximum interest rate a bank can charge under the Scheme is 4.5% above the Bank of England base rate (currently 0.1%)
- the Scheme originally excluded businesses in certain sectors and all businesses with a turnover greater than £10 million. These restrictions have subsequently been removed, this being announced on 15 May 2020

Statistics Jersey 31 July 2020



#### Sectoral breakdown of the Co-Funded Payroll Scheme

For Phase Two of the Government Co-funded Payroll Scheme, the total figures for a month's claims can be broken down into the sectors in which businesses are operating. This breakdown uses the Standard Industrial Classification (SIC2007) in order to be comparable with other Statistics Jersey publications<sup>9</sup>, in particular the <u>Labour Market</u> and <u>National Accounts (Appendix C)</u>.

Currently, this sectoral breakdown can be produced for claims for April and May. It will be possible to produce this breakdown for further months once essentially all claims for a given month have been processed. Tables A1 and A2 show the sectoral breakdowns for April and May 2020, respectively.

Table A1 – Government Co-Funded Payroll Scheme Phase Two by sector; claims for April 2020

Sector	Claims	Jobs Supported	Amount Paid (£)
Agriculture and fishing	70	160	219,640
Construction and quarrying	840	4,090	5,894,000
Education, health and other services (private sector)	800	2,500	3,104,200
Financial and legal activities	70	130	192,160
Hotels, restaurants and bars	430	3,400	4,012,250
Information and communication	50	260	349,230
Manufacturing	90	450	610,410
Miscellaneous business activities	460	1,890	2,316,870
Transport and storage	250	610	841,230
Utilities and waste	20	130	199,860
Wholesale and retail	410	2,770	3,556,830
Total	3,470	16,390	21,296,660

All values are independently rounded to the nearest 10; therefore, columns may not sum to totals.

Statistics Jersey

<sup>&</sup>lt;sup>9</sup> At this point in time, it has been possible to allocate approximately 88% of total jobs and the total amount paid to the SIC2007 sectors used for other Statistics Jersey publications, corresponding to 50% of total claims. Self-identified sectors, predominantly relating to claims by sole-traders, have been used for the remainder. Self-identified sectors also use SIC2007 but may be categorised incorrectly.



Table A2 – Government Co-Funded Payroll Scheme Phase Two by sector; claims for May 2020

Sector	Claims	Jobs Supported	Amount Paid (£)
Agriculture and fishing	70	160	223,850
Construction and quarrying	720	3,310	4,727,500
Education, health and other services (private sector)	800	2,500	3,155,320
Financial and legal activities	70	150	216,660
Hotels, restaurants and bars	400	3,310	4,065,080
Information and communication	50	250	328,160
Manufacturing	70	340	460,970
Miscellaneous business activities	450	1,580	2,001,990
Transport and storage	260	600	831,050
Utilities and waste	10	70	109,540
Wholesale and retail	380	2,500	3,276,880
Total	3,280	14,760	19,397,010

All values are independently rounded to the nearest 10; therefore, columns may not sum to totals.