

Unit 7-8 Hawarden Business Park Manor Road (off Manor Lane) Hawarden Deeside CH5 3US

> Tel: (01244) 528700 Fax: (01244) 528701

email: hawardencustomerservices@alsglobal.com Website: www.alsenvironmental.co.uk

Geotechnical Engineering Ltd Centurion House Olympus Park Quedgeley Gloucester Gloucestershire GL2 4NF

Attention:

CERTIFICATE OF ANALYSIS

Date: 05 April 2018

Customer: H_GEOTECHEN_GLO

Sample Delivery Group (SDG): 180323-107 Your Reference: 33538

Location: Castle Quay, Jersey

Report No: 450440

We received 2 samples on Friday March 23, 2018 and 2 of these samples were scheduled for analysis which was completed on Thursday April 05, 2018. Accredited laboratory tests are defined within the report, but opinions, interpretations and on-site data expressed herein are outside the scope of ISO 17025 accreditation.

Should this report require incorporation into client reports, it must be used in its entirety and not simply with the data sections alone.

Chemical testing (unless subcontracted) performed at ALS Environmental Hawarden (Method codes TM) or ALS Environmental Aberdeen (Method codes S).



Operations Manager









SDG: 180323-107 Client Reference: 33538 Report Number: 450440
Location: Castle Quay, Jersey Order Number: Superseded Report:

Received Sample Overview

Lab Sample No(s)	Customer Sample Ref.	AGS Ref.	Depth (m)	Sampled Date
17262168	BH2/04		7.35	21/03/2018
17262169	BH2/10		7.90	21/03/2018

Maximum Sample/Coolbox Temperature (°C):

9

ISO5667-3 Water quality - Sampling - Part3 - During Transportation samples shall be stored in a cooling device capable of maintaining a temperature of (5±3)°C. ALS have data which show that a cool box with 4 frozen icepacks is capable of maintaining pre-chilled samples at a temperature of (5±3)°C for a period of up to 24hrs.

Only received samples which have had analysis scheduled will be shown on the following pages.

CERTIFICATE OF ANALYSIS



SDG: 180323-107 Client Reference: 33538 Report Number: 450440
Location: Castle Quay, Jersey Order Number: Superseded Report:

Location:	Castle Quay,	Jersey	Orde	er Nu	mber	:
Results Legend X Test No Determination Possible	Lab Sample No(s)		17262168			17262169
	Custome Sample Refer	-		BH2/04		BH2/10
Sample Types - S - Soil/Solid UNS - Unspecified Solid GW - Ground Water SW - Surface Water LE - Land Leachate	AGS Refere	nce				
PL - Prepared Leachate PR - Process Water SA - Saline Water TE - Trade Effluent TS - Treated Sewage US - Untreated Sewage	Depth (m)			7.35		7.90
RE - Recreational Water DW - Drinking Water Non-regulatory UNL - Unspecified Liquid SL - Sludge G - Gas	Container			Vial (ALE297)	250ml Amber GI. PTFE/PE	Vial (ALE297)
OTH - Other	Sample Typ	GW	GW	GW	GW	
EPH CWG (Aliphatic) Aqueous GC (W)	All	NDPs: 0 Tests: 2	Х		Х	
EPH CWG (Aromatic) Aqueous GC (W)	All	NDPs: 0 Tests: 2	Х		Х	
GRO by GC-FID (W)	All	NDPs: 0 Tests: 2		X		Х
PAH Spec MS - Aqueous (W)	All	NDPs: 0 Tests: 2	Х		Х	
TPH CWG (W)	All	NDPs: 0 Tests: 2	Х		X	

CERTIFICATE OF ANALYSIS

ALS

SDG: 180323-107 Client Reference: 33538 Report Number: 450440
Location: Castle Quay, Jersey Order Number: Superseded Report:

ALL Cross MC Agus our (IAI)

PAH Spec MS - Aqueous					 	
Results Legend # ISO17025 accredited.		Customer Sample Ref.	BH2/04	BH2/10		
M mCERTS accredited. aq Aqueous / settled sample.		Depth (m)	7.35	7.90		
diss.filt Dissolved / filtered sample. tot.unfilt Total / unfiltered sample. * Subcontracted test.		Sample Type Date Sampled	Ground Water (GW) 21/03/2018	Ground Water (GW) 21/03/2018		
** % recovery of the surrogate standa check the efficiency of the method.	rd to	Sampled Time				
results of individual compounds wi samples aren't corrected for the rec	thin	Date Received SDG Ref	23/03/2018 180323-107	23/03/2018 180323-107		
(F) Trigger breach confirmed 1-5&+§@ Sample deviation (see appendix)	,	Lab Sample No.(s) AGS Reference	17262168	17262169		
Component	LOD/Units					
Naphthalene (aq)	<0.01 µg/l	TM178	<0.01 &	<0.01 &		
Acenaphthene (aq)	<0.005 µg/l	TM178	<0.005	<0.005 &		
Acenaphthylene (aq)	<0.005 µg/l	TM178	<0.005	0.00648		
Fluoranthene (aq)	<0.005 µg/l	TM178	<0.005 &	0.119 &		
Anthracene (aq)	<0.005 µg/l	TM178	<0.005 &	<0.005 &		
Phenanthrene (aq)	<0.005 µg/l	TM178	<0.005 &	0.0394 &		
Fluorene (aq)	<0.005 µg/l	TM178	<0.005 &	<0.005 &		
Chrysene (aq)	<0.005 µg/l	TM178	<0.005 &	0.0793 &		
Pyrene (aq)	<0.005 µg/l	TM178	0.00574 &	0.123 &		
Benzo(a)anthracene (aq)	<0.005 µg/l	TM178	<0.005 &	0.0716 &		
Benzo(b)fluoranthene (aq)	<0.005 µg/l	TM178	<0.005 &	0.104 &		
Benzo(k)fluoranthene (aq)	<0.005 µg/l	TM178	<0.005 &	<0.005 &		
Benzo(a)pyrene (aq)	<0.002 µg/l	TM178	<0.002 &	<0.002 &		
Dibenzo(a,h)anthracene (aq)	<0.005 µg/l	TM178	<0.005 &	0.0099 &		
Benzo(g,h,i)perylene (aq)	<0.005 µg/l	TM178	<0.005 &	0.109 &		
Indeno(1,2,3-cd)pyrene (aq)	<0.005 µg/l	TM178	<0.005 &	0.0423 &		
PAH, Total Detected USEPA 16 (aq)	<0.082 µg/l	TM178	<0.082 &	0.704 &		

CERTIFICATE OF ANALYSIS

Report Number: Superseded Report: SDG: Client Reference: 33538 450440

180323-107 Castle Quay, Jersey Location: Order Number:

TPH CWG (W)		0 1 0 1 D.(
# ISO17025 accredited. M mCERTS accredited. aq Aqueous / settled sample. diss.filt Dissolved / filtered sample.		Customer Sample Ref. Depth (m)	7.35	7.90		
tot.unfilt Total / unfiltered sample. * Subcontracted test. ** recovery of the surrogate standa		Sample Type Date Sampled	Ground Water (GW) 21/03/2018	Ground Water (GW) 21/03/2018		
check the efficiency of the method.	The	Sampled Time Date Received	23/03/2018	23/03/2018		
samples aren't corrected for the re-	covery	SDG Ref Lab Sample No.(s)	180323-107 17262168	180323-107 17262169		
1-5&•§@ Sample deviation (see appendix) Component	LOD/Units	AGS Reference Method				
GRO Surrogate % recovery**	%	TM245	104	99		
GRO >C5-C12	<50 µg/l	TM245	<50 #	<50 #		
Methyl tertiary butyl ether (MTBE)	<3 µg/l	TM245	<3	<3		
Benzene	<7 μg/l	TM245	<7	<7		
Toluene	<4 µg/l	TM245	<4	<4		
Ethylbenzene	<5 µg/l	TM245	<5	<5		
m,p-Xylene	<8 µg/l	TM245	<8	<8		
o-Xylene	<3 µg/l	TM245	<3	<3		
Sum of detected Xylenes	<11 µg/l	TM245	<11	<11		
Sum of detected BTEX	<28 µg/l	TM245	<28	<28		
Aliphatics >C5-C6	<10 µg/l	TM245	<10	<10		
Aliphatics >C6-C8	<10 µg/l	TM245	<10	<10		
Aliphatics >C8-C10	<10 µg/l	TM245	<10	<10		
Aliphatics >C10-C12	<10 µg/l	TM245	<10	<10		
Aliphatics >C12-C16 (aq)	<10 µg/l	TM174	<10	39		
Aliphatics >C16-C21 (aq)	<10 µg/l	TM174	<10	13		
Aliphatics >C21-C35 (aq)	<10 µg/l	TM174	<10	<10		
Total Aliphatics >C12-C35 (aq)	<10 µg/l	TM174	<10	52		
Aromatics >EC5-EC7	<10 µg/l	TM245	<10	<10		
Aromatics >EC7-EC8	<10 µg/l	TM245	<10	<10		
Aromatics >EC8-EC10	<10 µg/l	TM245	<10	<10		
Aromatics >EC10-EC12	<10 µg/l	TM245	<10	<10		
Aromatics >EC12-EC16 (aq)	<10 µg/l	TM174	<10	<10		
Aromatics >EC16-EC21 (aq)	<10 µg/l	TM174	<10	<10		
Aromatics >EC21-EC35 (aq)	<10 µg/l	TM174	<10	<10		
Total Aromatics >EC12-EC35 (aq)	<10 µg/l	TM174	<10	<10		
Total Aliphatics & Aromatics > C5-35 (aq)	<10 µg/l	TM174	<10	52		
Aliphatics >C16-C35 Aqueous	<10 µg/l	TM174	<10	13		





SDG: 180323-107 Client Reference: 33538 Report Number: 450440
Location: Castle Quay, Jersey Order Number: Superseded Report:

Table of Results - Appendix

Method No	Reference	Description
TM061	Method for the Determination of EPH, Massachusetts Dept. of EP, 1998	Determination of Extractable Petroleum Hydrocarbons by GC-FID (C10-C40)
TM174	Analysis of Petroleum Hydrocarbons in Environmental Media – Total Petroleum Hydrocarbon Criteria	Determination of Speciated Extractable Petroleum Hydrocarbons in Waters by GC-FID
TM178	Modified: US EPA Method 8100	Determination of Polynuclear Aromatic Hydrocarbons (PAH) by GC-MS in Waters
TM245	By GC-FID	Determination of GRO by Headspace in waters

NA = not applicable.

Chemical testing (unless subcontracted) performed at ALS Environmental Hawarden (Method codes TM) or ALS Environmental Aberdeen (Method codes S).

Validated



SDG: 180323-107 Client Reference: 33538 Report Number: 450440
Location: Castle Quay, Jersey Order Number: Superseded Report:

Test Completion Dates

Lab Sample No(s)	17262168	17262169
Customer Sample Ref.	BH2/04	BH2/10
AGS Ref.		
Depth	7.35	7.90
Туре	Ground Water	Ground Water
EPH CWG (Aliphatic) Aqueous GC (W)	04-Apr-2018	04-Apr-2018
EPH CWG (Aromatic) Aqueous GC (W)	04-Apr-2018	04-Apr-2018
GRO by GC-FID (W)	05-Apr-2018	05-Apr-2018
PAH Spec MS - Aqueous (W)	04-Apr-2018	04-Apr-2018
TPH CWG (W)	05-Apr-2018	05-Apr-2018



180323-107 33538 Report Number: Superseded Report: 450440 SDG: Client Reference: Location Castle Quay, Jersey Order Number:

Chromatogram

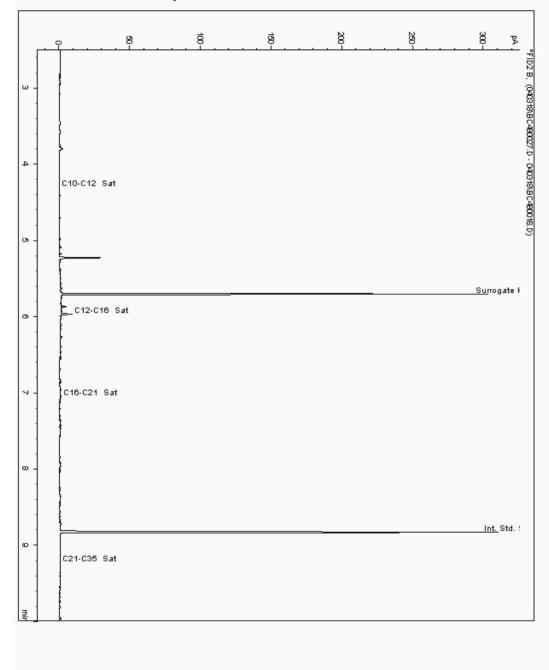
Sample No : Analysis: EPH CWG (Aliphatic) Aqueous GC (W) **Depth**: 7.90 17283199

Sample ID : BH2/10

Alcontrol/Geochem Analytical Services Speciated TPH - SATS (C12 - C40)

Sample Identity: Date Acquired : 16221426-03/04/2018 23:01:47 PM

Units Dilution CF ppb SE BH2/10[7.90] ->





180323-107 33538 Report Number: Superseded Report: 450440 SDG: Client Reference: Location Castle Quay, Jersey Order Number:

Chromatogram

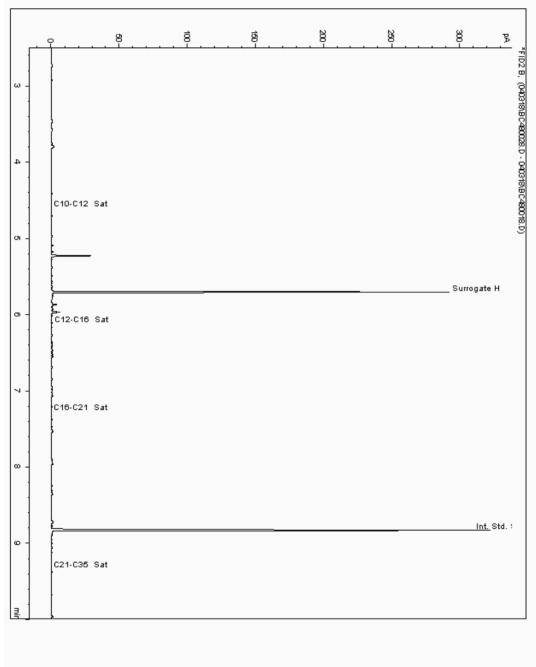
Analysis: EPH CWG (Aliphatic) Aqueous GC (W) Sample No : **Depth**: 7.35 17283200

Sample ID : BH2/04

Alcontrol/Geochem Analytical Services Speciated TPH - SATS (C12 - C40)

Sample Identity: Date Acquired : 16221420-03/04/2018 23:25:12 PM

Units Dilution CF ppb SE BH2/04[7.35] ->





180323-107 33538 Report Number: Superseded Report: 450440 SDG: Client Reference: Location Castle Quay, Jersey Order Number:

Chromatogram

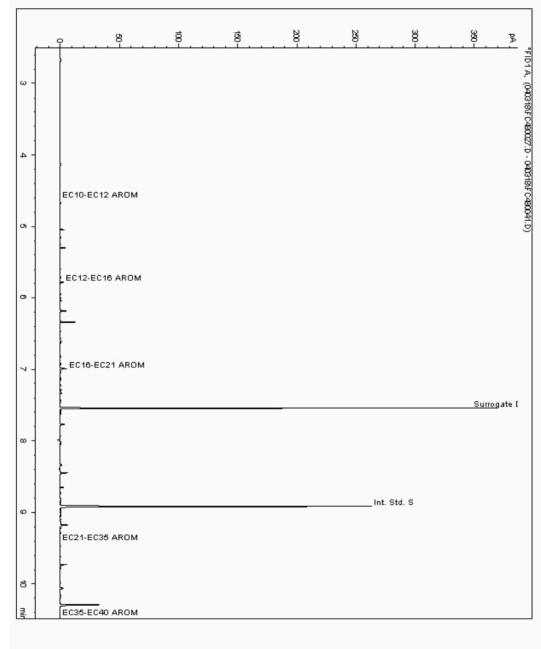
Analysis: EPH CWG (Aromatic) Aqueous GC (W) Sample No : **Depth**: 7.90 17283199

Sample ID : BH2/10

Alcontrol/Geochem Analytical Services Speciated TPH - AROM (Cl2 - C40)

Sample Identity: Date Acquired : 16221427-03/04/2018 23:01:47 PM

Units Dilution CF ppb SE BH2/10[7.90] ->





180323-107 33538 Report Number: Superseded Report: 450440 SDG: Client Reference: Location Castle Quay, Jersey Order Number:

Chromatogram

Sample No : Analysis: EPH CWG (Aromatic) Aqueous GC (W) **Depth**: 7.35 17283200

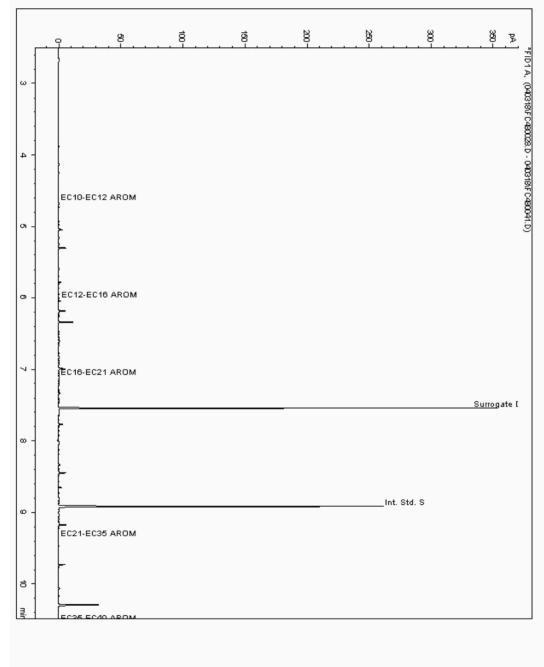
Sample ID : BH2/04

Alcontrol/Geochem Analytical Services Speciated TPH - AROM (Cl2 - C40)

Sample Identity: Date Acquired :

16221421-03/04/2018 23:25:13 PM

Units Dilution CF ppb SE BH2/04[7.35]







180323-107 Castle Quay, Jersey SDG: Location:

Client Reference: Order Number:

33538


Report Number: Superseded Report:

450440

Chromatogram

Sample No : Sample ID : Analysis: GRO by GC-FID (W) **Depth**: 7.90 17308759

BH2/10







Analysis: GRO by GC-FID (W)

180323-107 Castle Quay, Jersey SDG: Location:

Client Reference: Order Number:

33538

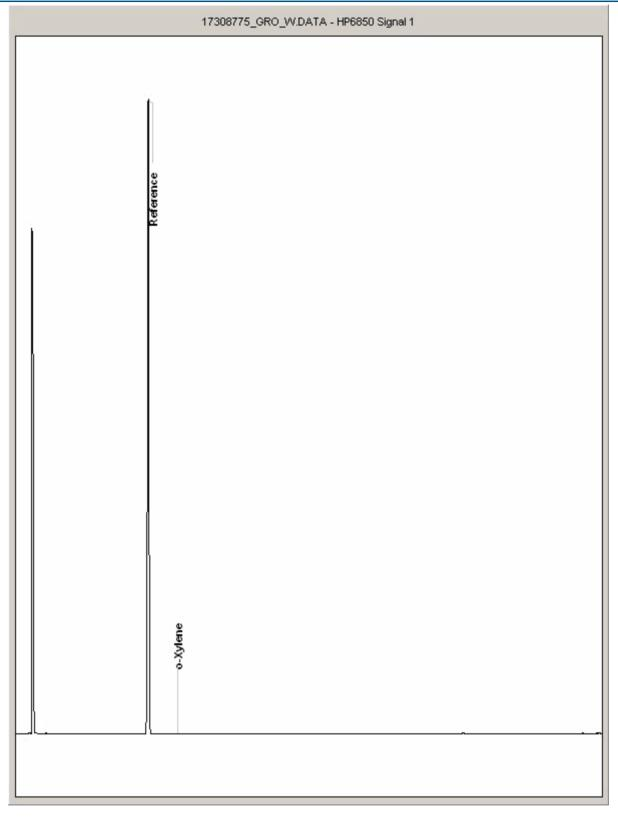
Report Number: Superseded Report:

450440

Chromatogram

Sample No : Sample ID : **Depth**: 7.35 17308775

BH2/04



33538

ALS

SDG: 180323-107 Location: Castle Quay, Jersey Client Reference: Order Number: Report Number: Superseded Report: 450440

Appendix

General

- 1. Results are expressed on a dry weight basis (dried at 35°C) for all soil analyses except for the following: NRA and CEN Leach tests, flash point LOI, pH, ammonium as NH4 by the BRE method, VOC TICs and SVOC TICs.
- 2. Samples will be run in duplicate upon request, but an additional charge may be incurred.
- 3. If sufficient sample is received a sub sample will be retained free of charge for 30 days after analysis is completed (e-mailed) for all sample types unless the sample is destroyed on testing. The prepared soil sub sample that is analysed for asbestos will be retained for a period of 6 months after the analysis date. All bulk samples will be retained for a period of 6 months after the analysis date. All samples received and not scheduled will be disposed of one month after the date of receipt unless we are instructed to the contrary. Once the initial period has expired, a storage charge will be applied for each month or part thereof until the client cancels the request for sample storage. ALS reserve the right to charge for samples received and stored but not analysed.
- 4. With respect to turnaround, we will always endeavour to meet client requirements wherever possible, but turnaround times cannot be absolutely guaranteed due to so many variables beyond our control.
- 5. We take responsibility for any test performed by sub-contractors (marked with an asterisk). We endeavour to use UKAS/MCERTS Accredited Laboratories, who either complete a quality questionnaire or are audited by ourselves. For some determinands there are no UKAS/MCERTS Accredited Laboratories, in this instance a laboratory with a known track record will be utilised.
- 6. When requested, the individual sub sample scheduled will be analysed in house for the presence of asbestos fibres and asbestos containing material by our documented in house method TM048 based on HSG 248 (2005), which is accredited to ISO17025. If a specific asbestos fibre type is not found this will be reported as "Not detected". If no asbestos fibre types are found all will be reported as "Not detected" and the sub sample analysed deemed to be clear of asbestos. If an asbestos fibre type is found it will be reported as detected (for each fibre type found). Testing can be carried out on asbestos positive samples, but, due to Health and Safety considerations, may be replaced by alternative tests or reported as No Determination Possible (NDP). The quantity of asbestos present is not determined unless specifically requested.
- 7. If no separate volatile sample is supplied by the client, or if a headspace or sediment is present in the volatile sample, the integrity of the data may be compromised. This will be flagged up as an invalid VOC on the test schedule and the result marked as deviating on the test certificate.
- 8. If appropriate preserved bottles are not received preservation will take place on receipt . However, the integrity of the data may be compromised.
- 9. NDP No determination possible due to insufficient/unsuitable sample.
- 10. Metals in water are performed on a filtered sample, and therefore represent dissolved metals total metals must be requested separately.
- 11. Results relate only to the items tested.
- 12. LoDs (Limit of Detection) for wet tests reported on a dry weight basis are not corrected for moisture content
- 13. Surrogate recoveries Surrogates are added to your sample to monitor recovery of the test requested. A % recovery is reported, results are not corrected for the recovery measured. Typical recoveries for organics tests are 70-130%, they are generally wider for volatiles analysis, 50-150%. Recoveries in soils are affected by organic rich or clay rich matrices. Waters can be affected by remediation fluids or high amounts of sediment. Test results are only ever reported if all of the associated quality checks pass; it is assumed that all recoveries outside of the values above are due to matrix affect.
- 14. **Product analyses** Organic analyses on products can only be semi-quantitative due to the matrix effects and high dilution factors employed.
- 15. Phenols monohydric by HPLC include phenol, cresols (2-Methylphenol, 3-Methylphenol and 4-Methylphenol) and Xylenols (2,3 Dimethylphenol, 2,4 Dimethylphenol, 2,5 Dimethylphenol, 2,6 Dimethylphenol, 3,4 Dimethylphenol, 3,5 Dimethylphenol).
- 16. Total of 5 speciated phenols by HPLC includes Phenol, 2,3,5-Trimethyl Phenol, 2-Isopropylphenol, Cresols and Xylenols (as detailed in 15).
- 17. Stones/debris are not routinely removed. We always endeavour to take a representative sub sample from the received sample.
- 18. In certain circumstances the method detection limit may be elevated due to the sample being outside the calibration range. Other factors that may contribute to this include possible interferences. In both cases the sample would be diluted which would cause the method detection limit to be raised.
- 19. Mercury results quoted on soils will not include volatile mercury as the analysis is performed on a dried and crushed sample.
- 20. For leachate preparations other than Zero Headspace Extraction (ZHE) volatile loss may occur.

- 21. For the BSEN 12457-3 two batch process to allow the cumulative release to be calculated, the volume of the leachate produced is measured and filtered for all tests. We therefore cannot carry out any unfiltered analysis. The tests affected include volatiles GCFID/GCMS and all subcontracted analysis.
- 22. We are accredited to MCERTS for sand, clay and loam/topsoil, or any of these materials whether these are derived from naturally occurring soil profiles, or from fill/made ground, as long as these materials constitute the major part of the sample. Other coarse granular material such as concrete, gravel and brick are not accredited if they comprise the major part of the sample.
- 23. Analysis and identification of specific compounds using GCFID is by retention time only, and we routinely calibrate and quantify for benzene, toluene, ethylbenzenes and xylenes (BTEX). For total volatiles in the C5-C12 range, the total area of the chromatogram is integrated and expressed as ug/kg or ug/l. Although this analysis is commonly used for the quantification of gasoline range organics (GRO), the system will also detect other compounds such as chlorinated solvents, and this may lead to a falsely high result with respect to hydrocarbons only. It is not possible to specifically identify these non-hydrocarbons, as standards are not routinely run for any other compounds, and for more definitive identification, volatiles by GCMS should be utilised.
- 24. Tentatively Identified Compounds (TICs) are non-target peaks in VOC and SVOC analysis. All non-target peaks detected with a concentration above the LoD are subjected to a mass spectral library search. Non-target peaks with a library search confidence of >75% are reported based on the best mass spectral library match. When a non-target peak with a library search confidence of <75% is detected it is reported as "mixed hydrocarbons". Non-target compounds identified from the scan data are semi-quantified relative to one of the deuterated internal standards, under the same chromatographic conditions as the target compounds. This result is reported as a semi-quantitative value and reported as Tentatively Identified Compounds (TICs). TICs are outside the scope of UKAS accreditation and are not moisture corrected.

Sample Deviations

If a sample is classed as deviated then the associated results may be compromised.

1	Container with Headspace provided for volatiles analysis
2	Incorrect container received
3	Deviation from method
4	Holding time exceeded before sample received
5	Samples exceeded holding time before presevation was performed
§	Sampled on date not provided
•	Sample holding time exceeded in laboratory
@	Sample holding time exceeded due to sampled on date
&	Sample Holding Time exceeded - Late arrival of instructions.

Asbestos

Identification of Asbestos in Bulk Materials & Soils

The results for identification of asbestos in bulk materials are obtained from supplied bulk materials which have been examined to determine the presence of asbestos fibres using ALS (Hawarden) in-house method of transmitted/polarised light microscopy and central stop dispersion staining, based on HSG 248 (2005).

The results for identification of asbestos in soils are obtained from a homogenised sub sample which has been examined to determine the presence of asbestos fibres using ALS (Hawarden) in-house method of transmitted/polarised light microscopy and central stop dispersion staining, based on HSG 248 (2005).

Asbe stos Type	Common Name
Chrysof le	White Asbests
Amosite	Brown Asbestos
Cro d dolite	Blue Asbe stos
Fibrous Act nolite	-
Fib to us Anthop hyll ite	-
Fibrous Tremolite	-

Visual Estimation Of Fibre Content

Estimation of fibre content is not permitted as part of our UKAS accredited test other than: - Trace - Where only one or two asbestos fibres were identified.

Further guidance on typical asbestos fibre content of manufactured products can be found in HSG 264.

The identification of asbestos containing materials and soils falls within our schedule of tests for which we hold UKAS accreditation, however opinions, interpretations and all other information contained in the report are outside the scope of UKAS accreditation.